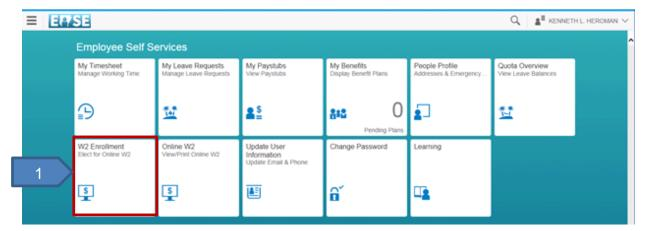


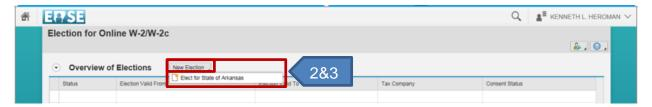
https://ease.arkansas.gov/ W-2 Enrollment (EASE)

Purpose: Use this job aid to select or change an online W-2 distribution, during the open election period, using EASE from your desktop or laptop. W-2 Election is not available from your mobile device at this time.

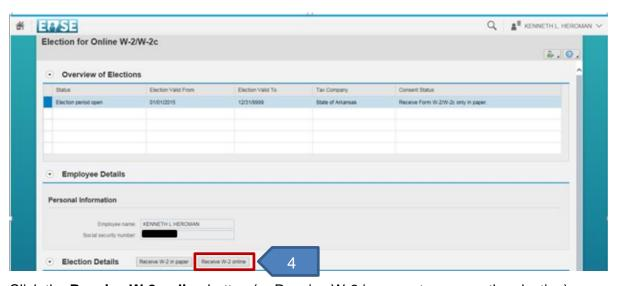
An AASIS ID and password are required to proceed.



1. Click the W2 Enrollment tile.



- 2. Click the New Election button.
- 3. Select Elect for State of Arkansas.

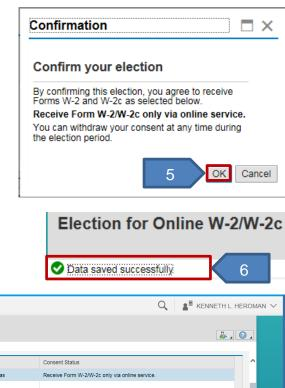


4. Click the Receive W-2 online button (or Receive W-2 in paper to reverse the election).



https://ease.arkansas.gov/ W-2 Enrollment (EASE)

5. Click the **OK** button.



6. Message displayed:



7. Click the **Home** button to exit the **W2 Enrollment** application.