The Division of Medical Services of the Department of Human Services (DHS) provides financial assistance for necessary medical services to individuals whose incomes and/or resources are insufficient to meet the costs of those services. The Division of Medical Services administers the Medicaid Program, including ARKids First, and the Office of Long Term Care and Children's Medical Services Sections.

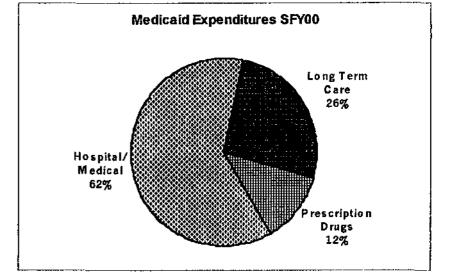
The Division of Medical Services is financed by a mixture of funding sources, including: State General Revenues, prescription drug rebates, Arkansas Soft Drink Tax Revenues, transfers from other State Agencies for services to specific Medicaid Eligibility Population Groups, and Federal Medicaid Funds (Social Security Title XIX) and Child Health Insurance Program Funds (Social Security Title XXI)

The Division of Medical Services also receives federal funding from the Social Security Title V Maternal and Child Health Block Grant for Children's Medical Services.


MEDICAID

Medicaid Program Services are organized in three general areas:

- 1. Hospital and Medical Services
- 2. Prescription Drugs
- 3. Long Term Care Services

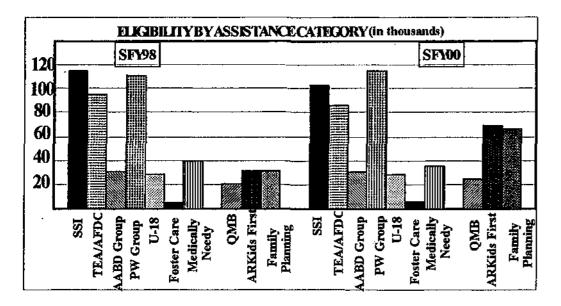


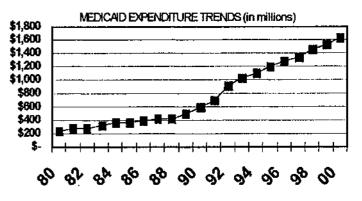
These three general program areas encompass 59 different programs and services offered through the Medicaid Program. The relative distribution of Medicaid Funds to the three general program areas is depicted in the Chart entitled: <u>"Medicaid Expenditures</u> <u>SFY00"</u>. The Medicaid Program was implemented in Arkansas on January 1, 1970. Individuals are certified as eligible for Medicaid Services by DHS Field Staff located in County Offices or by District Social Security Offices.




The Medicaid Program's historical expenditure growth rate is evidenced pictorially by the Chart entitled <u>"Medicaid Expenditure Trends"</u>. Growth in the Medicaid Program is influenced by a number of factors that extend beyond normal inflation. The increases in the Medicaid eligibility population as well as the number and types of services utilized by the population influences the rise in expenditures.

The Chart entitled <u>"Eligibility by Assistance Category</u>" details the changes in the composition of the Medicaid Eligibility Population over the past three years.





The Division of Medical Services is on the cutting edge for discovering efficiencies to improve access to programs while containing program costs. Faced with the challenge of promoting the efficiency of the Medicaid Program, Arkansas Medicaid has improved the access of Medicaid Patients to mainstream privatesector medical care by combining state of the art technology with a self administered managed-care program to provide health care innovations to the Citizens of Arkansas.



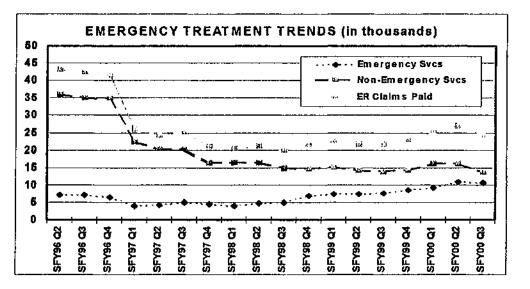
State of the Art Technology: Claims submitted by providers of Medicaid Services are processed by a fiscal agent, Electronic Data Systems (EDS) under contract with the Division of Medical Services. In partnership with EDS, Arkansas Medicaid developed and deployed the Automated Eligibility Verification and Claims


Submission System (AEVCS), which enables providers to electronically confirm each patient's eligibility and submit claims. This system has not only received national recognition, but is also has transformed the way Arkansas' physicians view the Medicaid Program and the 300,000 persons who carry its magnetic striped photo I.D. Card. Other technological efforts allow Providers ready access, via a worldwide web site, to manuals, forms, software, and on-line claims processing.

Managed Care: Our Managed Care effort, the Arkansas ConnectCare Managed Care Program, was selected by the Ford Foundation and the Harvard University's Kennedy School of Government as a recipient of the Innovation in American Government Award for 1997. Because we could offer quick, convenient, accurate claims processing through AEVCS, the ConnectCare Program

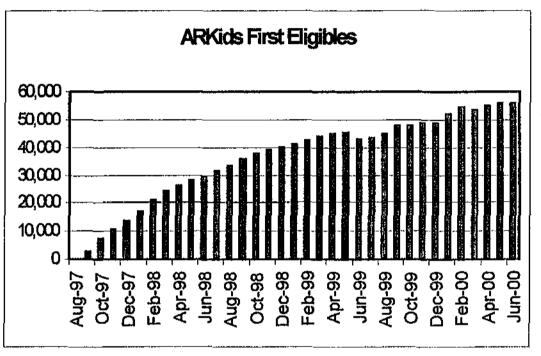
has enrolled nearly 1700 primary care physicians, greatly exceeding the initial requirement for primary care physicians at the Program's inception four years ago.

An analysis of the **ConnectCare Program** by the Arkansas Foundation for Medical Care determined that hospital costs have declined, physician visits have risen, and emergency room usage has declined by 50% since the Program's inception. The Chart entitled <u>"Emergency Treatment</u> <u>Trends"</u> depicts the decline in emergency room usage.





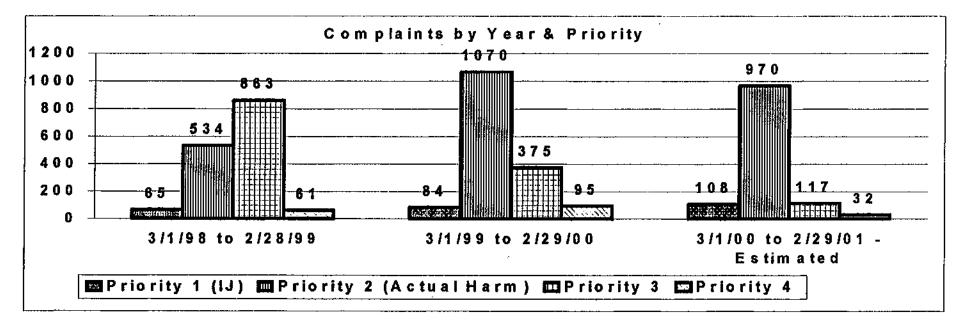
Innovations: On March 10, 1997, Governor Mike Huckabee signed into law historic legislation creating ARKids First. This new program allows the children of working families to get the health insurance coverage they need by providing the same primary-care coverage as Medicaid but slightly less benefits, and requiring copayments for most services. ARKids First has made Arkansas the leader among all southern states in health care coverage for children. The final Chart chronicles the utilization of the ARKids Program from its inception in the fall of 1997 through the spring of 2000. Public awareness efforts have made our Programs. such as ConnectCare and ARKids First, household names. The Chart entitled "ARKids First Eligibles" evidences the increase in participation in the ARKids First Program.






LONG TERM CARE

The Office of Long Term Cares (OLTC) primary role is to ensure that persons who receive services in long term care facilities receive appropriate care and services in a safe and secure environment. Long term care facilities include Nursing Facilities, Intermediate Care Facilities for the Mentally Retarded, Residential Care Facilities and Adult Day Cares. Applicants must be determined financially eligible and medical need must be established by the referring physician and approved by the OLTC prior to payment. The OLTC is responsible for the inspection, licensure, monitoring and standards enforcement of the long term care facilities. There are 238 Nursing Facilities, 40 ICF-MR facilities, 125 Residential Care Facilities and approximately forty Adult Day Care and Adult Day Health Care facilities that require annual licensure. The OLTC conducts investigations of resident and family complaints against the facility including allegations of abuse. The number of complaints requiring immediate investigation has increased over 100% since 1999. Regulations require that these allegations be investigated within ten working days.





Change Level #3: The Growth in the Medicaid Program is influenced by a number of factors that extend beyond normal inflation. The growth rate is influenced by the increase in the Medicaid Eligibility Population, as well as the number and types of services utilized by the population. Our projections, which are based on an analysis of cost over the previous five years, provide for a growth rate of 6.92% for each year in the Hospital/Medical Program, 17.05% each year for the Prescription Drug Program, and growth rate of 3.2% and 3.1% each year for Infant Infirmary and Public Nursing Homes.


Change Level #4: The Division of Medical Services requests the discontinuance of the appropriation. The appropriation was established for the purpose of paying for mental health services according to a consent decree requiring DMS to pay the difference between Medicaid rates and managed care established rates. All provider claims meeting this criteria will have been paid prior to FY 2002.

Change Level #5: The State's Medicaid Program often undergoes changes that require additional appropriation to be able to respond to federal and state mandates. The Division of Medical Services requests appropriation only.

Change Level #6: The Division of Medical Services requests additional appropriation and funding on behalf of UAMS to cover the cost of services for patients who cannot afford to pay for their medical bills associated with emergency trauma. The University Hospital and UAMS physicians have been the safety net healthcare providers to this Arkansas population. These patients come to UAMS from all counties of the state. The funding for indigent care has increased a mere 4.8% from what was received in 1992-93. Bad debts for this same period have increased over 71%.

Change Level #7: The nursing home closure cost appropriation is available in the event that the Division finds it necessary to take over the operation of a facility in an emergency situation requiring closure of the facility. This ensures the protection and safety of the residents. The finds would be used to offset any necessary expenses to maintain operation just long enough to assess and transfer residents. Necessary expenses could include payments to vendors, facility personnel or service contracts, utilities and maintenance, and the costs associated with relocation. Base level appropriation is woefully inadequate should the need develop particularly when considering that many of the facilities are chain operated. The Division requests appropriation only for this request.

Change Level #8: The Health Care Financing Administration has issued new regulations titled the Health Insurance Portability and



Accountability Act (HIPAA) requiring standard electronic claim and eligibility record formats. These new requirements will require significant changes to the MMIS system. HCFA will cease to fund those systems not meeting HIPAA requirements. Additionally the Data Support System (DSS) tape libraries require replacement as they are growing unreliable and the manufacturer no longer supports them. DMS will continue to build existing DSS technology to expand information base and reduce access times. The DSS makes possible reporting and data analysis on an easy to use and large-scale basis. DMS must expand support and maintenance to keep the LAN/WAN operational and accessible.

ADMINISTRATION


The Division of Medical Services consists of a Director's Office, including Program Planning and Development, and four organizational units: Medical Services, Long Term Care, Children's Medical Services, and Administrative Support. The Medicaid Program is administered by the Offices of Medical Services, Program Planning and Development, and Administrative Support. These Offices set policy and provide funding for the delivery of health services to Medicaid recipients in Arkansas. The Office of Long Term Care sets policy and monitors the delivery of services in private nursing homes, and provides funding through Medicaid for delivery of long term care services in Arkansas. Each of the organizational units provides a variety of informational resources concerning the delivery of program services, and monitors program performance to the end that resources are utilized in the most cost effective and efficient manner. It is a constant goal of the Division of Medical Services to increase cost efficiency while maintaining program effectiveness. Our staff is constantly faced with doing "more" with "less".

Change Level #10: A comprehensive salary structure reclassification request of unfunded appropriation for DHS, Grade 99, Unclassified Positions. Although the proposal increases the Maximum Line Item Salaries, the plan will be without cost. Incumbent salaries are limited to COLA increases only. Current Grade 99 salaries evolved from the salary of the incumbents at the time these positions were converted from classified to unclassified rather than being determined by position responsibility. The intent of this tiered plan is to establish a line item maximum salary that will reflect actual position responsibilities. Future hires will be made at the mid-point salary level of the position. Should any exception to this rule be requested, it will require the DHS Director's approval after consultation with the Chief Fiscal Officer of the state. In addition the Division of Medical Services requests the reclassification of certain positions to better align position titles with the functional job duties and responsibilities of these positions.

AGENCY DEPARTMENT OF HUMAN SERVICES DIVISION OF MEDICAL SERVICES	DIRECTOR RAY HANLEY	AGENCY PROGRAM COMMENTARY BR21	PAGE 331

Change Level #8: The Division of Medical Services plans to replace 1/3 of current pc's, laptops and printers each year in order to have machines powerful enough to work in ANSWER and other internet applications. DMS had little character 11 in the 1999-2001 biennium and was therefore unable to make any substantive purchases of computer equipment during this two year period. Many of our computers do not have the ability to run current applications effectively. It is critical to the Divisions ability to function effectively to implement a logical upgrade and replacement policy.

Change Level #9: The Division of Medical Services requests appropriate appropriation and funding for positions added to the CLIP program.



ARKANSAS BUDGET SYSTEM DEPARTMENT APPROPRIATION SUMMARY

ſ	AGENCY TITLE			9.01				1.03				01-03	1
L	DHS-Division of Medical Services	L		ditures				n Request	-			ommendation	
	Appropriations	Actual	No, of	Budgeted	No. of	Year 1	No. of	Year 2	No. of	Year 1	No. of	Year 2	No. of
Code	Name	1999-00	Pos.	2000-01	Pos.	2001-02	Pos.	2002-03	Pos.	2001-02	Pos.	2002-03	Pos.
392	Administration	\$17,261,309	377	\$20,126,888	374	\$21,055,133	374	\$21,456,609	374	\$20,918,760	374	\$21,316,678	374
321	ACH/UAMS Uncompensated Indigent Care	\$4,934,708	0	\$4,934,708	0	\$12,934,708	0	\$12,934,708	0	\$4,934,708	0	\$4,934,708	. o
397	Children's Medical Services	1,705,531	0	1,729,279	0	1,729,279	0	1,729,279	0	1,729,279	0	1,729,279	0
399	Private Nursing Home Care	284,491,828	0	290,495,753	0	368,852,681	0	395,151,066	0	370,619,015	0	392,899,325	0
401	Infant Infirmary Nursing Home	15,707,169	0	16,155,855	0	16,675,617	0	17,195,251	O	16,675,617	0	16,962,608	0
402	Public Nursing Home Care	126,323,094	0	129,258,612	0	140,108,639	0	144,553,741	0	140,108,639	0	142,652,116	0
403	Prescription Drugs	198,079,996	0	233,461,606	0	304,265,810	0	350,858,801	0	304,266,810	0	346,795,210	0
404	Hospital and Medical Services	1,006,763,378	0	1,089,508,081	0	1,267,328,479	0	1,346,851,310	0	1,231,992,025	0	1,294,170,599	0
406	Child/Family Life Institute	2,100,000	0	2,100,000	0	2,100,000	0	2,100,000	0	2,100,000	0	2,100,000	0
408	Children's Medical Services-Federal	1,490,136	0	1,377,338	0	1,377,338	0	1,377,338	0	1,377,338	0	1,377,338	0
876	Nursing Home Closure Costs	0	0	50,000	0	4,050,000	0	4,050,000	0	50,000	0	50,000	0
878	Long Term Care Facility Receivership	0	0	100,000	0	100,000	0	100,000	0	100,000	(0)	100,000	(0
L													
	APPROPRIATIONS NOT REQUESTED												
iuz	Medicaid Recipients Court Order	40,550		100,000									
1													
TOTALS		\$1,658,897,699	377	\$1,789,398,120	374	\$2,140,578,684	374	\$2,298,358,103	374	\$2,094,872,191	374	\$2,225,087,861	374
	••••	<u> </u>	% of		% of		% 01		% of		% of		% of
5	unding Sources		Tolat		Total		Totai		Total		Total		Total
Fund B	alançes												
Genera	Revenues	353,963,686	21.3%	370,028,653	20.7%	419,391,578	21.4%	453,912,212	21.7%	406,084,821	21.2%	440,687,587	21.8%
Special	Revenues											_	
Federal	Funds	1,199,152,336	72.3%	1,295,486,799	72.4%	1,412,743,213	72.2%	1,508,604,797	72.2%	1,384,212,850	72.2%	1,452,432,111	71.9%
Const. i	k Fiscal Agency Fund												
State C	entral Services Fund												
Merit A	djustment Fund												
Cash Fi	nds												
Various	Program Support	105,781,677	6.4%	123,882,668	6.9%	125,926,762	6.4%	127,021,397	6.1%	125,926,762	6.6%	127,021,397	6.3%
Total F	nding	1,658,897,699	100.0%	1,789,398,120	100.0%	1,958,061,553	100.0%	2,089,538,406	100.0%		100.0%	2,020,141,095	100.0%
Excess	Appro./ (Funding)					182,517,131		208,819,697	-	178,647,758		204,946,766	
	TOTAL	\$1,658,897,699		\$1,789,398,120		\$2,140,578,684		\$2,298,358,103		\$2,094,872,191		\$2,225,087,861	
DEPAR			L	DIRECTOR						DEPARTMENT APP	ROPRIATIO		
	Department of Human Services Division of Medical Services				KURT KN	ICKREHM				BR 40			

The variance in the actual number of positions between the Appropriation Summary (BR40) and the Program Summary (BR22) is due to positions that have been paid in more than one cost center.

ARKANSAS BUDGET SYSTEM DEPARTMENT PROGRAM SUMMARY

AGENCY TITLE		1999 Expendit				2001 Biennium			Even		01-03 ommendation	
DHS - Division of Medical Services	Actual	No. of	Budgeted	No. of	Year 1	No. of	Year 2	No. of	Year 1	No. of	Year 2	No. of
	1999-00	Pos.	2000-01	Pos.	2001-02	Pos.	2002-03	Pos.	2001-02	Pos.	2002-03	Pos.
Director Children's Medical Services (Adm) Administrative Services (Adm) Long Term Care (Adm) Medical Services (Adm) Grants	\$656,992 4,749,737 2,229,407 6,238,933 3,386,240 1,641,636,390	10 113 47 130 82 0	\$736,029 5,415,776 2,885,800 7,289,504 3,949,779 1,769,121,232	10 112 44 127 81 0	\$749,003 5,603,590 3,205,101 11,579,126 4,068,313 2,115,373,551	10 112 44 127 81 0	\$763,301 5,714,305 3,250,614 11,729,447 4,148,942 2,272,751,494	10 112 44 127 81 0	\$748,501 5.563,357 3.191,384 7,502,031 4,063,487 2,073,803,431	10 112 44 127 81 0	\$762,785 5,673,031 3,236,538 7,650,337 4,143,987 2,203,621,183	10 112 44 127 81 0
TOTALSFunding Sources	\$1,658,897,699	382 % of Total	\$1,789,398,120	374 % of Total	\$2,140,578,684	374 % of Total	\$2,298,358,103	374 % of Total	\$2,094,872,191	374 % of Total	\$2,225,087,861	374 % of Total
Fund Balances												
General Revenues	353,963,686	21.3%	370,028,653	20.7%	419,391,578	21.4%	453,912,212	21.7%	406,084,821	21.2%	440,687,587	21.8%
Special Revenues												
Federal Funds	1,199,152,336	72.3%	1,295,486,799	72.4%	1,412,743,213	72.2%	1,508,604,797	72.2%	1,384,212,850	72.2%	1,452,432,111	71.9%
Const. & Fiscal Agency Fund												
State Central Services Fund												
Merit Adjustment Fund					·····					<u> </u>		
Cash Funds												
Various Program Support	105,781,677	5.4%	123,882,668	6.9%	125,926,762	6.4%	127,021,397	6.1%		6.6%	127,021,397	6.3%
Total Funding	1,658,897,699	100.0%	1,789,398,120	100.0%	1,958,061,553	100.0%	2,089,538,406	100.0%		100.0%		100.0%
Excess Appro./ (Funding)					182,517,131		208,819,697		178,647,758		204,946,766	
TOTAL	\$1,658,897,699		\$1,789,398,120		\$2,140,578,684		\$2,298,358,103		\$2,094,872,191		\$2,225,087,861	
DEPARTMENT			DIRECTOR						DEPARTMENT PROGRAM SUMMARY			
Department of Human Services Division of Medical Services		(20.10)		KURT KN	ICKREHM				BR 22			

The variance in the actual number of positions between the Appropriation Summary (BR40) and the Program Summary (BR22) is due to positions that have been paid in more than one cost center.

Arkansas Code Annotated §20-77-107 authorizes the Department of Human Services to establish and maintain an indigent medical care program and to enter into separate agreements with the University of Arkansas for Medical Sciences (UAMS) and private institutions to provide medical care for individuals who are indigent in the state. This appropriation provides funding to assist in defraying the cost of providing care to individuals/families unable to pay because of no resources or insurance coverage is less than the charges. Medical services are provided at either the UAMS or Arkansas Children's Hospital. This appropriation is entirely funded by General Revenue. Section 108 of Act 1360 of 1997 requires that distribution of the funds provided herein are provided to Arkansas Children's Hospital in amount equal to 33 1/3% and the balance of funds to the University of Arkansas Medical Sciences.

The Base Level is \$4,934,708 for each year. Change Level requests submitted include an \$8,000,000 request in appropriation and General Revenue funding for the University of Arkansas Medical Sciences facility for Trauma Indigent Care. The hospital continues to provide millions of doilars each year of care for those individuals who do not have insurance or sufficient insurance to pay for hospital treatment and medical care. This request will not be utilized as matching funds for the Medicaid Program but direct payments to the hospital for trauma care.

The Executive Recommendation provides for Base Level and transfer of the ACH/UAMS Uncompensated Indigent Care to the University of Arkansas for Medical Sciences.

AGENCY	APPROPRIATION	TREASURY FUND	ANALYSIS OF	PAGE
Name: DHS – Division of Medical Services	Name: ACH/UAMS Uncompensated Indigent Care	Name: DHS – Indigent Health Care	BUDGET REQUEST	335
Code: 710	Code: 321	Code: DCA	BR20	

	86
--	----

321 MEDICAL SERVICES -- ACH/UAHS UNCOMPENSATED INDIGENT CARE APPRO

DCA DHS-INDIGENT HEALTH CARE-(710) FUND

710 DEPARTMENT OF HUMAN SERVICES

ÅGY

01

CHARACTER TITLE

ACH/UAHS UNCOMPENSATED INDIGENT CAR	4,934,708	4,934,708	4,934,708	4,934,708	a	4,934,708	4,934,708		4,934,708	4,934,708	4,934,708		
UAMS INDIGENT TRAUMA CARE GRANTS/AI	a				5,000,000	6,000,000		8,000,000	} 8,000,000		0		
	-			, i i i i i i i i i i i i i i i i i i i	*,,	-,,		-,,					
												ł	
												•	
								1					
								}					
								}					
		i		1									
											Ì		
ļ] .					
TOTAL	4,934,708	4,934,708	4.934.708	4.934.708	8,000,000	12,934,708	4,934,700	8,000,000	12.934.708	4.934.708	4.934.708		
PROPOSED FUNDING SOURCES			******										
FUND BALANCES			*****										
GENERAL REVENUES	4,934,708	4,934,708	<u> </u>	4,934,708	8,000,000	12,934,708	4,934,708	8.000.000	12.934.708	4.934.708	4,934,708		
SPECIAL REVENUES			******										·
FEDERAL FUNDS			<u>KFANFNNEAN</u> K										
STATE CENTRAL SERVICES FUND			NKANANNA										·
NON-REVENUE RECEIPTS			N REAR REAL FRAME										
CASH_FUNDS			<u>иканканкал</u> и										
OTHER			<u>KKANKaakkaakk</u>					ļ					·
TOTAL_FUNDING	4,934,708	9.939.708	IR IGHT IN DE IN IN IR HEAD AN DE IN	4,934,708	8,000,000	12,934,708	4,934,708	8,000,000	12,239,798	<u>9,239,798</u>	9.739.708		
EXCESS APPRO/ (FUNDING)			<u>KENNENNENNE</u>		·							 	
TOTAL	4,934,708	4,934,708	NHƏRMƏNCHƏNIC	4,934,708	8,000,000	12,934,708	4,934,708	8,000,000	12,934,708	4,934,708	4,934,708		
DEPT 019 DEPARTHENT OF HUHAN SER	VICES										OPRIATION SUP	HARY	<u> </u>

CHANGE

LEVEL

~

.

TOTAL

REQUEST

11

01-02

12

02-03

EXECUTIVE

13

01-02

-----RECONNENDATIONS------

19

92-93

LEGISLATIVE

ARKANSAS BUDGET SYSTEM 07

TOTAL

REQUEST

------01-02 FISCAL YEAR------

ÐASE

03

00-01

BUDGETED

-----EXPENDITURES------

02

99-00

ACTUAL

05

BASE

04

00-01

AUTHORIZED

APPRO

06

CHANGE

LEVEL

BR 215

PROGRAM/SERVICE INFORMATION LIST RANK BY APPROPRIATION

							RANK BY APPE	ITAIR90	DH							
01	02	03	04	05	06	07	08 09	10	11	12	13	14 :	15 16	17	18	19
	PROGRAM		ACCOUNTING	D E	1		F¥ 2001 - 02				2002 - 03		-	E C O M M E		
RANK	DESCRIPTION	FUND		s	-	00-01	·····						2001-02	2002~03	2001-02	2092-93
000		DCA	710 321	в	4,934,708	4,934,708			·	4,934,			4,934,708	4,934,708		
		<u> </u>	<u>L</u>		<u> </u>		0	}			0					
]			
		1	·	_ _	r	 1	· · · · · · · · · · · · · · · · · · ·	r -					ļ,			
001			710 321 400 70 Administrative	C06			8,400,000 0			8,000,0	00					
			SERVICES													
	The Division o	f Mer	dical Services reque	sts ar	ditional appre	opriation and	funding on behalf of UAMS	s to cov	er the cost	of service	es for nat	ients who				
	cannot afford	to pay	y for their medical bi	ills as	sociated with	emergency tr	rauma. The University Hos	spital an	d UAMS pi	wsicians	have bee	en the safety				
ľ	has increased	a me	iders to this Arkansa are 4.8% from what v	as pop was r	eceived in 199	se patients ci 92-93. Bad	ome to UAMS from all cour debts for this same period	nties of have in:	the state. creased over	ine fundi er 71%.	ng for ind Additiona	ligent care				
) is requested for each yea									
							•									
													}			
- 1																
L DEPT	019 DEPARTM	NT OF	· KUMAN SERVICES				·· _·· _·· _··						I NK BY APPROPRI			
AGY APPRO	710 DEPARTMI	NT OF	HUMAN SERVICES	OH PENS	ATED INDIGENT	CARE							264			
FUND			HEALTH CARE-(710)									BR			•	
rvnu	ACY 749-1401		NEALIN CANE-(/10)												33'	7

* . . . e

··...

~

~

Act 348 of 1985 authorized the reorganization of the Department of Human Services. As part of this reorganization, the Division of Social Services became the Division of Economic and Medical Services. Act 164 of 1995 eliminated the Division of Economic and Medical Services, creating the Division of Medical Services, while functions at the county level were assigned to the Division of County Operations (formerly the Division of Program Operations).

The Division of Medical Services' primary responsibility is management of the Arkansas Medicaid program which was created by the passage of Title XIX of the Social Security Act of 1965, with Arkansas implementing the program in 1970.

The Division has four (4) distinct organizational units:

Medical Services: The Office of Medical Services includes the Prescription Drug Program, Utilization Review, Medical Assistance and Field Audit. The Prescription Drug Program is an optional Medicaid benefit; however, it is mandatory for the maintenance of the health and welfare of over 100,000 monthly recipients. Utilization Review and Field Audit monitors the quality and efficiency of care to ensure that recipients of Medicaid benefits do not receive less quality service(s) than individuals utilizing private insurance. The Medical Assistance office administers the Vision; Dental; and Early, Periodic, Screening, Diagnostic and Treatment (EPSDT) programs. Vision services cover a limited number of examinations and glasses annually. Prior approval is required for medically necessary replacements and repair of glasses. Extended benefits are available for children under 21 who are in the EPSDT Program. Dental Services are covered for most services for recipients under 21 years of age in the EPSDT program. Prior approval is required for some procedures and there is no benefit limit for those under 21. Benefits limits are established for medical services provided by a dentist. EPSDT is a mandatory Medicaid service for recipients under 21 years of age and covers comprehensive health services.

Long Term Care: The role of the Office of Long Term Care (OLTC) is to ensure that persons who receive services in long term care facilities receive appropriate care and services in a safe and secure environment. Long term care facilities include Nursing Facilities, Skilled Nursing Facilities, Intermediate Care Facilities for the Mentally Retarded, Residential Care Facilities and Adult Day Care Facilities. Medical need must be established by the referring physician and approved by OLTC nursing or physician staff prior to payment. OLTC is responsible for the inspection, licensure, monitoring and standards enforcement of the long term care facilities in

AG	ENCY	APPRO	PRIATION	TREAS	JRY FUND	ANALYSIS OF	PAGE
Nai	ne: DHS-Division of Medical Services	Name:	Medical Services- Operations	Name:	DHS Administrative Paying	BUDGET REQUEST	-338
Co	de: 710	Code:	392	Code:	PWP	BR20	

the State. There are over 400 facilities currently licensed by the OLTC with annual licensure renewal required. OLTC further provides investigations of resident and family complaints against the facility and includes allegations of abuse.

Children's Medical Services: Children's Medical Services provides services to families who have children with disabilities and chronic illnesses, birth -18 years of age. The Office has an extensive community based program of service teams available to assist families at the local level with the goal of keeping families together by providing the assistance to care for their children in the home.

Administrative Support Services: Administrative Services includes financial activities such as program and operational budgeting, expenditure monitoring and evaluation; administrative support such as personnel management, contracts, requests for proposals and interagency agreements, reports and analysis; and systems and support which is responsible for Medicaid Management Information System (MMIS). This automated system is the mechanism used for processing claims paid through the Medicaid Program. Claims processing and maintenance of this system is contracted to Electronic Data Systems. Third Party Liability pursues the payments of non-Medicaid resources of Medicaid patients.

The automated system has evolved to the Automated Eligibility Verification Claims System (AEVCS). The State working in conjunction with Electronic Data Systems developed AEVCS. Each Medicaid recipient receives a magnetic strip card that the physician uses with a computer and eligibility and benefits are automatically verified. Claims are transmitted within seconds and payments go directly to the provider within a couple of days. Staff report that if a claim is sent in on Friday night the physician will be reimbursed by Monday night.

In an effort to contain costs while providing access to health care, Arkansas has moved toward managed care. The Arkansas Medicaid managed care program is known as ConnectCare. Each of the approximately 145,000 recipients has selected a primary care physician from a list of physicians who have volunteered for participation in the program. Physicians may have a maximum caseload of 1,000 and with the estimated 1,750 physicians enrolled. Benefits of ConnectCare are patients ability to select his or her own physician as do non-Medicaid patients; establishment of physician and patient medical relationships for treatment services and preventative care; a marked decrease in emergency room care for routine illnesses. The ARKidsFirst program is also an enhancement of the ConnectCare program by adding children in households below 200% of poverty. ARKidsFirst program is explained in further

ſ	AGENCY		APPRO	PRIATION	TREAS	JRY FUND	ANALYSIS OF	PAGE
	Name:	DHS-Division of Medical Services	Name:	Medical Services- Operations	Name:	DHS Administrative Paying	BUDGET REQUEST	339
	Code:	710	Code:	392	Code:	PWP	BR20	

detail in the Medicaid Appropriation summary. The ConnectCare program is a 1997 winner of an Innovations in American Government award sponsored by the Ford Foundation and The John F. Kennedy School of Government. According to the Division Director, "Arkansas is the first state in the country to have a fully-implemented statewide program like this in operation."

This appropriation provides for the administrative function of the Division's operations and contains 374 Base Level positions. The Base Level is \$20,627,930 in FY02 with General Revenue of \$4,920,818 and \$21,025,225 in FY03 with General Revenue of \$5,029,016 and includes a 2.6% pay plan increase over FY01 salary levels and related personal services matching costs. Federal funding is provided through the U. S. Department of Health and Human Services, Health Care Finance Administration, with the State/Federal ratio being 26.98% and 73.02% respectively for FY01. For a more accurate representation of reimbursement on a fiscal year basis, the Division utilizes what is known as a blended matching rate. The blended rate is necessary to account for the difference in the Federal Fiscal Year and the State Fiscal Year and determined by taking an average of the rate for the last quarter of the FFY and the rate for the new FFY times three. The state/federal blended ratio for FY01 is 27.02% and 72.98%. Final FFP amounts for FFY02 were released in late September and are 27.36% and 72.64% which results in an increase in the States share for providing Medicaid funded services. The budget preparation for the division utilized the FFY01 rates. The FFP matching rates do vary by program and in some instances the rates will calculate at a 40/60% ratio, some at 50/50% ratio, therefore, it can be difficult to support the administrative functions of the program and is derived from areas such as Title V Maternal and Child Health Block Grants and Medicare. Other funds are derived from Third Party Liability Recovery and Long Term Care Licensure Fees .

Change Levels total \$427,203 in FY02 and \$431,384 in FY03 with **General Revenue** of \$133,500 each year. Specific requests are as follows:

- Increases each year in Information Technology for replacement of outdated computers.
- Appropriation only is requested for Salary and Personal Services Matching to accommodate the Career Ladder Incentive Program;
- A Three Tiered Salary Pay Plan for unclassified positions below the Division Director level has been submitted by the Department

AGENO	Υ	APPRO	PRIATION	TREAS	JRY FUND	ANALYSIS OF	PAGE
Name:	DHS-Division of Medical Services	Name:	Medical Services- Operations	Name:	DHS Administrative PayIng	BUDGET REQUEST	.040
Code:	710	Code:	392	Code:	PWP	BR20	340

to better align job duties, complexities and responsibilities of the job to a commensurate salary level. Additional appropriation is requested to accommodate the line item maximum for each of these positions. There are four (4) positions to which this request applies in the Division of Medical Services: one Assistant Director, CMS; one DHS/DMS ADD Program & Administrative Support; one DHS/DMS Assistant Deputy Director Long Term Care; and one DHS/DMS ADD Medical Services.

 Reclassification of various positions to help ensure retention and recruitment and more appropriately align the position classification to the current job duties.

The Executive Recommendation provides for Base Level and additional appropriation totaling \$267,000 each year for Capital Outlay as well as additional appropriation for various CLIP and reclassification requests.

Further, the Career Ladder Incentive program (CLIP) requests reflected in the Division's budget are intended to provide appropriate job classifications which are utilized to promote classified employees who complete competency-based criteria during the biennium. The Executive Recommendation reflects an adjustment in the requested CLIP levels for certain positions. These changes indicate the maximum job classification to which an employee would be expected to progress within the new biennium, based on the experience and other competency-based criteria required under the Program.

AGENCY		APPRO	PRIATION	TREAS	JRY FUND	ANALYSIS OF	PAGE
Name:	DHS-Division of Medical Services	Name:	Medical Services- Operations	Name:	DHS Administrative Paying	BUDGET REQUEST	341
Code:	710	Code:	392	Code:	PWP	BR20	0.81

													_
01	02	03	04	05	06	07	98	09	10	11	12	13	14
	EXPENDI	TURES	00-01		D2 FISCAL YEA	R	02-	03 FISCAL YEA	R	R	ECONNEŅ	DATION	s
CHARACTER TITLE	99-00	00-01	AUTHORIZED		CHANGE	TOTAL		CHANGE	TOTAL	EXECU	TIVE	LEGISL	ATIVE
	ACTUAL	BUDGETED	APPRO	BASE	LEVEL	REQUEST	BASE	LEVEL	REQUEST	01-02	02-03	01-02	02-03
REGULAR SALARIES NUMBER OF POSITIONS	10,853,253	12,489,738 374	12,722,263 379	12,963,057 374	135,982 0	13,099,039 374	13,300,112 374	139,520 0	13,439,632 374	12,983,287 374	13,320,868 374		
										[1	
XTRA HELP	73,618	126,892	126,892	126,892	¢	126,892	126,892	o	126,892	126,892	126,892		
NUMBER OF POSITIONS	7	7	7	7	0	7	7	0	7	7	7		•
ERSONAL SERV HATCHING	3,107,887	3,398,773	3,627,626	3,426,496	24,221	3,450,717	3,486,736	24,864	3,511,600	3,430,096	3,490,433	Ì	
VERTINE	1,119	5,000	5,000	5,000	0	5,000	5,000	0	5,000	5,000	5,000		
PERATING EXPENSES	2,662,952	3,132,266	3,132,266	3,132,266	0	3,132,266	3,132,266	a a	3,132,266	3,132,266	3,132,266		
ONF FEES & TRAVEL	160,576	265,287	265,287	265,287	0	265,287	265,287	¢	265,287	265,287	265,287		
ROF FEES & SERVICES	28,150	355,132	355,132	355,132	Ð	355,132	355,132	o	355,132	355,132	355,132		
	03 7/0	D		ام	267,000	267,000		267,000	267,000	267,000	267,000		
APITAL OUTLAY	21,740	U	ľ	۲, I	207,000	207,000	"	207,000	207,000	207,000	201,000		
ATA PROCESSING SERVICES	203,454	353,800	353,800	353,800	٩	353,800	353,800	0	353,800	353,800	353,800		
ESPITE CARE SERVICES	148,560	0	0	0	0	0	0	0	a	0	a	4	
							[
							Í					l l	
1													
,													
OTAL	17,261,309	20,126,888	20,508,266	_20.627.930	427,203	21,055,133	21,025,225	431,384	21,456,609	20,918,760	21,316,678		
PROPOSED FUNDING SOURCES			KNNEKNEKNEN										
UND BALANCES			****										
ENERAL REVENUES	3,509,427	4.815.318	<u>Rannannannan</u>	4,929,818	133,500	5,054,318	5,029,016	133,500	5,162,516	4.920.818	5.929.916		
PECIAL REVENUES			<u>RANKHARKANK</u>										
DEWAL FUNDS	10,383,834	12.827,181	******	13,157,015	233,590	_13,290,515	13,409,887	133,500	13,543,389	13,157,015	13.409.689		
TATE CENTRAL SERVICES FUND			**********										
ON-REVENUE RECEIPTS	┞───┤		*********										
ASH FUNDS			*********					·				i	·
THER	3,368,048		****	2,550,097		2,550,097	2,586,320		2,586,320	2,550,097	2,586,320		
DTAL FUNDING	17,261,309	20,126,888	NANKANNKANKA	20,627,930	267,000	20,894,930	21,025,225	267,000	21,292,225	20.627.930	21.025,225		
XCESS APPRO/ (FUNDING)	1-1-1-1-1-1-1-1-1-1-1-1-1-1-1-1-1-1-1-1-		****		160.203	160,203		169.389	169.389	290,830	291,453		

DEPT 019 DEPARTMENT OF HUMAN SERVICES

AGY 710 DEPARTMENT OF HUHAN SERVICES

APPRO 392 HEDICAL SERVICES - OPERATIONS

VARIOUS PROGRAM SUPPORT INCLUDES HEALTH DEPT. MEDICARE, NURSE AIDE TRAINING, SURVEY/ LTCF LICENSE FEES/ ADMINISTRATIVE FEES APPROPRIATION SUMMARY

BR 215

PROGRAM/SERVICE INFORMATION LIST

01	02	03	i 04	05	06	07	08 09 10	11	12	13	14	15 16	17	16	19
RANK	PROGRAM DESCRIPTION	FUND	ACCOUNTING INFORMATION	D E S		ITURES BUDGETED 00-01	\$Y 2001 - 02		-	2002 - 0	-		E C O H M E ITIVE 2002-03		
000		PMP	710 392	В	17,261,309 377	20,126, 888 374	20,627,930 374		21,025	,225 374		20,651,760 374	21,049,678 374		
001		PWP	710 392 400 70 Administrative Services	C08			267,000 D		267	,000 0		267,000	267,000		
	to work in ANS any substantiv applications e	SWEI /e pui ifectiv	R and other internet rchases of compute vely. It is critical to t	appli r equi he Div	cations. DMS pment during visions ability	had little cha this two year to function ef	aptops and printers each year in o aracter 11 in the 1999 - 2001 bien period. Many of our computers fectively to implement a logical up ennium are \$267,000 and \$133,5	nium and lo not hav grade and	was then e the abili	efore una ty to run (ible to make current				
002		PWP	710 392 400 50 DHS DIRECTOR	C09			502 0			516 0					
	The Division	of Me	edical Services requ	ests a	ippropriate ap	propriation a	nd funding for positions added to	he CLIP ;	program.						
DEPT AGY			F HUHAN SERVICES F HUHAN SERVICES			· · · ·						RANK BY APPROPRI	ATION		
APPRO			ICES - OPERATIONS									BR 264			

FUND PHP DHS-(710)ADMIN PAYING

-

× _____

.

·

.....

· · · · ·

ARKANSAS BUDGET SYSTEH

PROGRAM/SERVICE INFORMATION LIST

-

01	02	03	04	65	06	07	RANK BY # 08 09	APPROPRIAT 10	11	12	13	14	15	16	17	18	19
RANK	PROGRAM Description	FUND	ACCOUNTING Information	D E S			FY 2001 - (REQUEST	02			2002 - 0		·		R E C O M M E UTIVE 2002-03		
002			710 392 400 60 Children's Medical Services	C09			2,414 0			2,	,480 0						
	The Division	of N	ledical Services requ	ests	appropriate a	appropriation a	nd funding for position	s added t	o the CLIP	program.							
002			710 392 400 70 Administrative Services	C09			6,732 0			6,	908 0						
	The Division	n of M	fledical Services requ	ests	appropriate :	appropriation a	and funding for position	ns added t	o the CLIP	program.							
002		PWP	710 392 400 80 Long term care	C09			2,154 0			2,	208 0						
	The Divisio	n of I	Medical Services req	Jests	appropriate	appropriation	and funding for position	ns added	to the CLIF	' program							
DEPT	019 DEPARTNE	NT OF	HUMAN SERVICES					•••••					RANK BY	APPROPRI	ATION		

AGY 710 DEPARTHENT OF HUMAN SERVICES

APPRO 392 NEDICAL SERVICES - OPERATIONS PNP DHS-(710)ADHIN PAYING

FUND

× -

BR 264

344

PROGRAM/SERVICE INFORMATION LIST

GRAM/SERVICE INFORMATION

01	02	03	04	05	06	07	08	RANK BY AP 09	PROPRIATIO 10	N 11	12	13	14	15	16	17	18	19
RANK	PROGRAM DESCRIPTION	FUND	ACCOUNTING INFORMATION	D E S		ITURES BUDGETED 00-D1	RE	FY 2001 - 02			•	2002 - 0						N S SLATIVE 2002-03
002		₽₩₽	710 392 400 90 Medical Services	C09			<u>_</u>	679 0				696 0						Ţ
	The Divisio	n of N	Medical Services req	uest	s appropriate	appropriation	and funding	for positions	added to	the CLIP	program							-
003		PWP	710 392 400 60 Children's Hedical Services	C10			41	0,233 0			41,	274 0						T
	The Division responsibilitie program.	of Me is of f	edical Services requi these positions. This	ests t s req	he reclassific uest for appro	ation of certai opriation and g	n positions to jeneral rever	o better align nue are for p	n position t positions th	illes with hat are no	the functi t covered	onal job under th	duties and ne new CL	I IP				
003			710 392 400 70 Administrative Services	C10			14	6,769 0			17,	209 0		_			 	
	The Division responsibilitio program.	of Mes of	edical Services requ these positions. Thi	ests s req	the reclassific uest for appr	cation of certa opriation and	n positions t general reve	o better align nue are for p	n position i	litles with nat are no	the funct	ional job i under ti	duties and he new CL	f IP		<u> </u>		L
DEPT AGY			F HUHAN SERVICES F HUHAN SERVICES					. <u> </u>	,,,,					RANK B	APPROPRI	LATION	1	- <u> </u>

AGY 710 DEPARTMENT OF HUKAN SERVICES APPRO 392 MEDICAL SERVICES - OPERATIONS

FUND

PWP DHS-(710)ADMIN PAYING

. ____

.

. . .

· · · · · · · ·

BR 264

ARKANSAS BUDGET SYSTEM PRO LIST

ROGRA	H/5	EKAJ	CE	INFORM	HATION

								RANK BY APPROPRI	ATION								
01	02	03	04	05	06	07	08	09 10	11	12	13	14	15	16	17	18	19
RANK	PROGRAM Description	FUND	ACCOUNTING Information	D E S			RE	FY 2001 - 02		-	2002 - 0	3				N D A T I O P	
003		ŀ—	710 392 400 80 Long term care	C10				32,706 D		84	,869 0						
	The Division or responsibilitie program.	of Me s of ti	dical Services reque hese positions. This	sts th requ	e reclassifica est for appro	ation of certain priation and g	n positions to jeneral rever	better align position nue are for position	on titles with Is lhat are no	the function t covered	onal job under th	duties and te new CLI	P				
			. •														
003			710 392 400 90 Hedical Services	C10	~			8,014 0		â,	,224 0						
	The Division of responsibilities program.	of Mec	dical Services reques	sts th requ	e reclassifica est for approp	ilion of certair priation and g	n positions to eneral reven	better align position	on titles with i s that are no	the function	onal job o under th	duties and e new CLI	P	-			
DEPT	019 DEPARTME	NT OF	HUHAN SERVICES								•		RANK B	Y APPROPRI	ATION		··
AGY Appro			HUMAN SERVICES CES - OPERATIONS								,		BR 264				

The State Children's Medical Services (CMS) program is funded from General Revenues and provides services to children with special health care needs. CMS assists in the provision of services through service teams, satellite offices and parent support groups. In addition to the children with special health care needs, CMS also assists children with special needs on the Tax Equity and Fiscal Responsibility Act (TEFRA) program. TEFRA considers just the child and the child's income for eligibility and is broader in scope than Medicaid. A medical condition must be present to be eligible. CMS staff work jointly with the University of Arkansas for Medicat Sciences and community providers conducting medical clinics throughout the state for children with special health care needs. Approximately 9,000 children receive services through CMS each year.

Children's Medical Services has an active Parent Advisory Council which meets on a quarterly basis and the CMS staff solicit input from families to ensure the services offered and provided by the staff is family oriented. Annual surveys are conducted to determine needs of the children and their families and obtain responses to services provided. Programs are community based with staff at the local level making decisions on behalf of the families receiving services. There are 32 community based offices located throughout the state to better meet family needs at the local level. CMS staff assist families by coordinating care in areas such as assessments, arranging medical appointments, determining additional needed services; payment authorization; coordinating parent support groups; arranging respite care and transportation; and coordinating the TEFRA program.

Section 111, Act 1360 of 1997 required the Department of Human Services to establish Prior Authorization procedures for each individual served in therapeutic child care under Children's Medical Services Program and DDS-Developmental Day Treatment Clinic Services (DDTCS). In FY98, the Division of Medical Services developed the prior approval process for Children's Medical Services. The program applies to children and young adults under the age of 21 years who are eligible for Medicaid and is applicable to targeted case management, personal care services, therapy services, private duty nursing and supplies and durable medical equipment/prosthetics program.

The Base Level each year totals \$1,729,279 and represents the Agency Request.

The Executive Recommendation provides for the Agency Request.

AGENCY	1	APPROF	RIATION	TREASURY FUND	ANALYSIS OF	PAGE
	S-Division of Medical rvices		Medical Services- Children's Medical Services- State	Name: DHS Grants	BUDGET REQUEST	347
Code: 710	0	Code:	397	Code: DGF	BR20	· U I I

FUND DGF DHS GRANTS FUND-(710)

397 MEDICAL SERVICES -- CHILDREN'S MEDICAL SERVICES -- SYATE APPRO

710 DEPARTMENT OF HUMAN SERVICES AGY

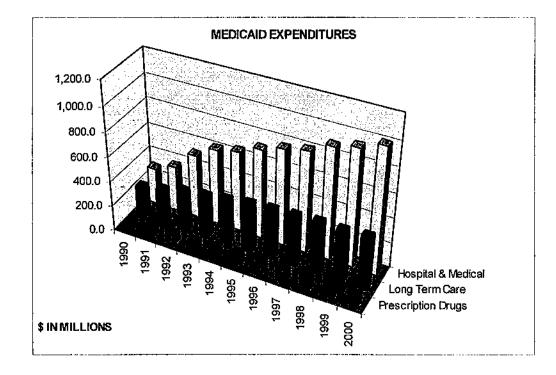
DEPT

07 **08** 09 10 11 12 13 14 01 02 03 04 05 06 ----EXPENDITURES-----00-01 -----O1-O2 FISCAL YEAR----------- 02-03 FISCAL YEAR-----------RECOHHENDATIONS-------AUTHORIZED 99-00 00-01 CHANGE TOTAL CHANCE TOTAL EXECUTIVE LEGISLATIVE CHARACTER TITLE ACTUAL BUDGETED APPRO BASE LEVEL REQUEST BASE LEVEL REQUEST 01-02 02-03 01-02 02-03 1,705,531 1,729,279 1,729,279 1,729,279 1,729,279 1,729,279 1,729,279 1,729,279 1,729,279 GRANTS/ALDS a a 1.729.279 TOTAL 1,705,531 1,729,279 1.729.279 1,729,279 1,729,279 1,729,279 1,729,279 1,729,279 PROPOSED FUNDING SOURCES ининкинкник ****** FUND BALANCES 1,729,279 K********** 1,729,279 1,729,279 1,729,279 1,729,279 1.729.279 1.729.279 GENERAL REVENUES 1,705,531 IN REAL IN REAL OF IN REAL OF IN SPECIAL REVENUES книмкниккимк FEDERAL FUNDS княянаясная STATE CENTRAL SERVICES FUND <u>ккумкиякким</u>к NON-REVENUE RECEIPTS ижжинжинкий CASH FUNDS OTHER 1.705.531 1.729.279 ************ 1,729,279 1.729.279 1.729.279 1.729.279 1.729.279 1,729,279 TOTAL FUNDING EXCESS APPRO/ (FUNDING) NAN MEN MEN MIK 1,729,279 ******* 1,729,279 TOTAL 1,705,531 1,729,279 1,729,279 1,729,279 1,729,279 1,729,279 019 DEPARTMENT OF HUMAN SERVICES APPROPRIATION SUMMARY

BUDGET SYSTEM

ARKANSAS

BR 215



AGENCY	APPROPRIATION	TREASURY FUND	ANALYSIS OF	PAGE
Name: DHS-Division of Medical Services	Name: Medical Services Various Appropriations	Name: DHS Grants	BUDGET REQUEST	
				349
Code: 710	Code: 399.401.402.403.404	Code: DGF	BR20	

MEDICAID OVERVIEW

Title XIX of the Social Security Act provides for federal grants to states for medical assistance programs. Title XIX was approved in 1965 and is more familiarly known as Medicaid. The Medicaid program is a joint state and federal program that provides necessary medical services to eligible persons who are not able to pay for such services. Because of the numerous optional programs available under Medicaid, each states Medicaid program is different even though each state participates in the program. Arkansas is unique in that Act 280 of 1939 and Act 416 of 1977 authorized the State to establish and maintain a medical care program for the indigent and directed the Department of Human Services as the responsible agency. The early enactment of Act 280 put Arkansas in the forefront in establishment of services for individuals who could not afford needed medical assistance. The program is currently an entitlement for those deemed eligible and is financed with General Revenues, Title XIX-Medicaid, through the U.S. Department of Health and Human Services, Health Care Financing Administration with Other Funding from The Soft Drink Tax and Transfers from DHS Divisions of Developmental Disabilities, Aging and Adult Services, Children and Family Services and Youth Services as well as the Department of Health, Education and University of Arkansas Medical Sciences. The Soft Drink Tax was created by Act 7 of 1992 for the express purpose of supporting the Medicaid Program. The Arkansas Medicaid Program Trust Fund as authorized in Arkansas Code Annotated § 19-5-985 consists of all revenues derived from taxes levied on soft drinks sold in Arkansas. The Soft Drink Tax was enacted to replace the Medicaid Excise tax on service providers. This was a self-imposed tax that the Secretary of the U.S. Department of Health and Human Services determined was not a permissible health care related tax, therefore the tax expired on June 30, 1993. On June 30, 1999 a fund balance of \$15.37M was in the Trust Fund. Receipts in the for the fiscal year totaled \$42.29M with expenditures of \$39,52M leaving a Trust Fund balance of \$18.62M on June 30, 2000. The dollars in the Trust Fund are not carried as "fund balances" since the funding is not program specific, therefore showing a balance in any one appropriation would be misleading.

Eligibility for the program is determined at the local level and the DHS County Offices or District Social Security Offices. Medicaid operates as a vendor payment program with payments made directly to providers for care of individuals who are eligible to receive benefits from the program. The State establishes reimbursement rates and the methodology for rate setting. However, the federal Health Care Finance Administration must approve the state's policy(ies) and regulations in order for the State to be in compliance with guidelines established in Federal law. Persons in the following categories are eligible for Medicaid:

AGENCY	APPROPRIATION	TREASURY FUND	ANALYSIS OF	PAGE
Name: DHS-Division of Medical Services	Name: Medical Services Various Appropriations	Name: DHS Grants Fund	BUDGET REQUEST	350
Code: 710	Code: 399,401,402,403,404	Code: DGF	BR20	

salaries at a level that make them ineligible for coverage under Medicaid, thereby leaving the children without medical care. The first children received services in September 1997 and through June 30, 2000, a total of 55,578 children received services. Program officials estimate that potentially, 90,000 children will be enrolled in the program. This program is authorized through a federal waiver to the Medicaid program that expands coverage to children in families with income at or below 200 percent of the federal poverty level. Services are available only to children through 18 years of age and are otherwise ineligible to receive Medicaid benefits. Each child must have a Primary Care Physician who will either provide the needed services or make the appropriate referral for medically necessary treatment. A patient co-payment of \$10 is required per physician visit and a \$5 co-pay per prescription. Generally, benefits include such programs as inpatient hospital, physician visits, vision care (1 visit per year for routine exam), dental services (recent State Plan amendment decreased visits from 2 to 1 annually for cleaning, x-rays), medical supplies, home health services and emergency room services. Immunizations and preventative health screenings per protocols provided by the primary care physician or the Arkansas Department of Health require no patient co-payments.

The Special Children's Health Insurance Program (SCHIP) made available by Congress in 1997 and funded through the Health Care Financing Administration allows an enhanced reimbursement rate of 81%. Inasmuch as the ARKids First program was established, the state opted to continue the ARKids program and submit a request to allow that portion of the ARKids program between 150 and 200 percent of poverty to convert to SCHIP, however, the state has not received a response to the request. The stipulations of the SCHIP program disallowed many of the provisions currently available with ARKids, therefore, did not seek the 81% reimbursement rate and place children in that program.

Revisions in the ARKids program have resulted in what has become known as ARKids A and B. ARKids A is the more encompassing Medicaid program with more services available and requiring no co-payment. The change results in families being able to mail in the application that includes a listing of assets. The B portion of the programs does not require an assets test, however, does require nominal co-payments for services that are less extensive that the general A portion of the program.

The ARKids B program is one of the Pilot programs included in Performance Based Budgeting.

AGENCY	APPROPRIATION	TREASURY FUND	ANALYSIS OF	PAGE
Name: DHS-Division of Medical Services	Name: Medical Services Various Appropriations	Name: DHS Grants Fund	BUDGET REQUEST	353
Code: 710	Code: 399,401,402,403,404	Code: DGF	BR20	303

The Private Nursing Home Care Appropriation pays expenses for individuals who reside in nursing homes and are eligible to receive Medicaid Benefits. According to data from the Office of Long Term Care, in 1999 there were 226 licensed nursing homes in the state with approximately 25,000 beds in the facilities. The residents in nursing home facilities have chronic, medical needs. The referring physician must certify medical need with documented evidence of why services are needed in order for a person to be to admitted and remain in a nursing home. Funding for this program is derived from the Title XIX – Medicaid, U. S. Department of Health and Human Services, Health Care Financing Administration, General Revenues and Other Funds derived from Training Fees such as Nurse Aide Training for the Health Department.

Section 127, Act 1537 of 1999 required a new cost based Nursing Home Rate Methodology be established and implemented by July 1, 2001. The emphasis of the methodology is predicated upon a new per patient day wage enhancement rate to increase the provision of direct care services in nursing homes. The Wage Enhancement payments began in fiscal year 00. An additional \$7,000,000 in General Revenue was allocated for the express purpose of providing the wage enhancement to those nursing homes meeting staffing ratios. Payments for the wage enhancement are made quarterly on the initial basis that homes meet the ratios. A recoupment provision is allowable wherein upon auditing, payments are recouped from the homes that have not met the ratios, or withheld from future payments and deposited in the Medicaid Trust Fund and held for utilization for the new Nursing Home Rate Methodology. An allocation of \$9.5M was made available for the wage enhancement for FY01, however, with the General Revenue reduction in FY01, \$7M was again the amount used for FY01.

Base Level is \$290,495,753 each year of the biennium with General Revenue of \$78,979,287. Total Appropriation Authority requested is \$368,852,681 in FY02 and \$395,151,066 in FY03 with Change Levels as follows:

Additional appropriation totaling \$78,356,928 in FY02 and \$104,655,313 in FY03 is requested with \$58,356,928 and \$84,655,313 in FY02 and FY03 respectively to fully implement the new Rate Methodology and \$20,000,000 each year to respond to new mandates from the state and federal level.

The Executive Recommendation provides for the Agency Request and General Revenue totaling \$691,358 each year of the biennium along with the appropriation the funding would generate, to absorb the loss of the Federal Financial Participation Rate (FFP). Final FFP rates were not released from the Health Care Financing Administration until late September, therefore were not included in the Agency budget request. The new rates increased the state's participation rate from 27.02% to 27.26%.

A	GENCY	(APPROP	RIATION	TREAS	URY FUND	ANALYSIS OF	PAGE
ľ	Name:	DHS-Division of Medical Services	Name:	Medical Services Private Nursing Home Care	Name:	DHS Grants Fund	BUDGET REQUEST	354
	Code:	710	Code:	399	Code:	DGF	BR20	

01	02	03	04	05	06	07	08	09	10	11	12	13	14
CHARACTER TITLE	EXPEND 99-00 Actual	ITURES 00-01 BUDGETED	00-01 Authorized Appro	01- BASE	-02 FISCAL YE Change Level	AR TOTAL REQUEST	02 [.] Base	-03 FISCAL YE/ Change Level	TOTAL REQUEST		E C O M H E I JTIVE 02-03	IDATION Legisl 01-02	
GRANTS/AIDS	284,491,828	290,495,753	314,116,008	290,495,753	78,356,928	368,852,681	290,495,753	104,655,313	395,151,066	370,619,015	392,89 9,325		
						ć							
TOTAL	284,491,828		<u>314,116,008</u> яянкяякаянкя	290,495,753	78,356,928	368,852,681	290,495,753	104.655.313	<u>395,151,066</u>	370,619,015	<u>392,899,325</u>		
FUND BALANCES			NAMENNIKAN										
GENERAL REVENUES	77.469.729	78,979,287	NKANKANKAN	78,979,287		78.979.287	78.979.287		78,979,287	79.670.645	79.670.645		
SPECIAL REVENUES			****										
FEDERAL FUNDS	207,022,099	211,516,466	<u>инкинки, кол</u>	211,516,466		211,516,466	211,516,466		211,516,466	212,591,442	208,573,367		
STATE CENTRAL SERVICES FUND			KRANKARAK	 									
NON-REVENUE RECEIPTS			ANKANNANNAN										
CASH FUNDS		I	MARKAN KAMARAN KARA					· · · · · · · · ·					•
QIH\$R			JÜNÜEN MÜKALIM IN IE JEM	.									
TOTAL FUNDING	284,491,828		ANKXANKAMKAN	.299.495.753			290.495.753	ļ		292.262.987			
EXCESS APPRO/ (FUNDING)			NN ki nnkinkin		78,356,928	78,356,928			104,655,313		104.655.313		
TOTAL	284,491,828	290,495,753	энинан жинан жинан м	290,495,753	78,356,928	368,852,681	290,495,753	104,655,313	395,151,066	370,619,015	392,899,325		

710 DEPARTMENT OF HUHAN SERVICES AGY

399 HEDICAL SERVICES -- PRIVATE NURSING HOME CARE APPRO

~

DGF DHS GRANTS FUND-(710) FUND

.

BR 215

ARKANSAS BUDGET SYSTEN

PROGRAM/SERVICE INFORMATION LIST

PROGRAM DESCRIPTION	FUND	ACCOUNTING INFORMATION 710 399	B B		BUDGETED 00-01	FY 2001 - 02 REQUEST 290,495,753 0	k		2001-02	RECOMME ECUTIVE 2002-03 53 290,495,753	LEGIS 2001-02	
	PWP	710 399	B	284,491,828	290,495,753	ů	<u> </u>	-	290,495,7	53 290,495,753		
		•					;			•		<u> </u>
facilities. (methodologi payment fo	on of Our o gy er or ser	bjective was to dev nsures quality care rvices rendered by	/elop : for re	es implement a methodolog sidents by pla	y that was fai Icing the grea	ir to facility residents, providers atest emphasis on enhancing d	d in Act 1537 of 1 and taxpayers of irect care, while r	this state. The providing adequate		62 82,403,572		
	PWP	710 399 400 70 Administrative Services	C05			20,000,080 0	20, (000,000 0	20,000,0	20,000,000		
The State mandates	s Me	edicaid Program oft e Division of Medic	en un al Ser	dergoes chan vices request	ges that requ s appropriatio	ire additional appropriation to on only in the amount of \$20,00	be able to respond 00,000.	I to federal and st	ate	1		
	facilities. (methodolo payment fr \$84,655,3	facilities. Our of methodology en payment for se \$84,655,313 fo	facilities. Our objective was to dev methodology ensures quality care payment for services rendered by \$84,655,313 for FY 2003. PWP 710 399 400 70 ADMINISTRATIVE SERVICES The State's Medicaid Program oft	facilities. Our objective was to develop a methodology ensures quality care for repayment for services rendered by provid \$84,655,313 for FY 2003.	facilities. Our objective was to develop a methodolog methodology ensures quality care for residents by pla payment for services rendered by providers. The Div \$84,655,313 for FY 2003.	facilities. Our objective was to develop a methodology that was fa methodology ensures quality care for residents by placing the great payment for services rendered by providers. The Division request \$84,655,313 for FY 2003.	facilities. Our objective was to develop a methodology that was fair to facility residents, providers methodology ensures quality care for residents by placing the greatest emphasis on enhancing d payment for services rendered by providers. The Division requests appropriation only in the amo \$84,655,313 for FY 2003. PMP 710 399 400 70 cos 20,000,000 0 SERVICES 0 0 0 The State's Medicaid Program often undergoes changes that require additional appropriation to I mandates. The Division of Medical Services requests appropriation only in the amount of \$20,000	facilities. Our objective was to develop a methodology that was fair to facility residents, providers and taxpayers of methodology ensures quality care for residents by placing the greatest emphasis on enhancing direct care, while p payment for services rendered by providers. The Division requests appropriation only in the amounts of \$58,356,9 \$84,655,313 for FY 2003. PHP 710 399 400 70 cos 20,000,000 20,000,000 ADMINISTRATIVE cos 0 20,000,000 20,000 The State's Medicaid Program often undergoes changes that require additional appropriation to be able to respond mandates. The Division of Medical Services requests appropriation only in the amount of \$20,000,000.	facilities. Our objective was to develop a methodology that was fair to facility residents, providers and taxpayers of this state. The methodology ensures quality care for residents by placing the greatest emphasis on enhancing direct care, while providing adequat payment for services rendered by providers. The Division requests appropriation only in the amounts of \$58,356,928 for FY 2002 at \$84,655,313 for FY 2003. PMP 710 399 400 70 C05 20,000,000 20,000,000 0 Services cos 0 0 0 0 0 The State's Medicaid Program often undergoes changes that require additional appropriation to be able to respond to federal and st mandates. The Division of Medical Services requests appropriation only in the amount of \$20,000,000.	methodology ensures quality care for residents by placing the greatest emphasis on enhancing direct care, while providing adequate payment for services rendered by providers. The Division requests appropriation only in the amounts of \$58,356,928 for FY 2002 and \$84,655,313 for FY 2003. PWP 710 399 400 70 C05 20,000,000 20,000,000 20,000,000 Image: Services C05 20,000,000 0 20,000,000 20,000,000 The State's Medicaid Program often undergoes changes that require additional appropriation to be able to respond to federal and state mandates. The Division of Medical Services requests appropriation only in the amount of \$20,000,000. Services Content on the amount of \$20,000,000	facilities. Our objective was to develop a methodology that was fair to facility residents, providers and taxpayers of this state. The methodology ensures quality care for residents by placing the greatest emphasis on enhancing direct care, while providing adequate payment for services rendered by providers. The Division requests appropriation only in the amounts of \$58,356,928 for FY 2002 and \$84,655,313 for FY 2003. PHP 710 399 400 70 ADMINISTRATIVE SERVICES 20,000,000 0 20,000,000 0 20,000,000 0 20,000,000 0 The State's Medicaid Program often undergoes changes that require additional appropriation to be able to respond to federal and state mandates. The Division of Medical Services requests appropriation only in the amount of \$20,000,000. 20,000,000	facilities. Our objective was to develop a methodology that was fair to facility residents, providers and taxpayers of this state. The methodology ensures quality care for residents by placing the greatest emphasis on enhancing direct care, while providing adequate payment for services rendered by providers. The Division requests appropriation only in the amounts of \$58,356,928 for FY 2002 and \$84,655,313 for FY 2003. PHP 710 399 400 70 cos 20,000,000 20,000,000 20,000,000 20,000,000 The State's Medicaid Program often undergoes changes that require additional appropriation to be able to respond to federal and state mandates. The Division of Medical Services requests appropriation only in the amount of \$20,000,000. 10 federal and state

AGY 710 DEPARTMENT OF HUMAN SERVICES

DGF DHS GRANTS FUND-(710)

FUND

.

APPRO 399 HEDICAL SERVICES -- PRIVATE NURSING HOME CARE

.

BR 264

.

2001 - 2003

The Infant Infirmary Nursing Home Appropriation provides for services to infants with special needs. The facilities are licensed as Private Pediatric Intermediate Care Facilities for the Mentally Retarded (ICFs/MR). Facilities receiving reimbursement through this appropriation are Arkansas Pediatric Facility, Brownwood Life Care, Millcreek of Arkansas and Easter Seals Residential Center. These programs provide a valuable service in that many children are admitted to one of these programs when discharged from a hospital and need continuing attention and medical oversight but not on-going medical treatment. Funding for this program is derived from General Revenues and Title XIX – Medicaid, U. S. Department of Health and Human Services, Health Care Financing Administration.

Base Level for each year of the Biennium is \$16,155,855 with General Revenue of \$4,365,312. Total Appropriation Authority requested totals \$16,675,617 in FY02 and \$17,195,251 in FY03 with General Revenue increases of \$140,440 in FY02 and \$280.845 in FY03 to accommodate a growth rate of 3.2% and 3.1% respectively each year of the biennium.

The Executive Recommendation provides for Appropriation increases of \$519,762 in FY02 and \$806,753 in FY03 and General Revenue of \$140,440 and \$280,845 each year respectively for growth in the program. Further, the State's participation rate in the Medicaid program was increased in late September, therefore, the Executive Recommendation provides for General Revenue in the amount of \$40,021 and \$42,308 in FY02 and FY03 respectively to absorb the loss of the Federal Financial Participation Rate.

AGENCY		APPRO	PRIATION	TREASL	JRY FUND	ANALYSIS OF	PAGE
Name:	DHS-Division of Medical Services	Name:	Medical Services Infant Infirmary Nursing Home	Name:	DHS Grants Fund	BUDGET REQUEST	357
Code:	710	Code:	401	Code:	DGF	BR20	

ARNANAAD BUUGEE DIDICA

01	02	03	04	05	06	07	68	09	10	11	12	13	14
CHARACTER TITLE	**•EXPEND 99-00 Actual	ITURES 00-01 BUDGETED	00-01 AUTHORIZED APPRO	01 BASE	-02 FISCAL YE Change Level	AR TOTAL REQUEST	02 BASE	-03 FISCAL YE Change Level	AR TOTAL REQUEST		ECOHHEI Utive 02-03		S LATIVE 02-03
		1		1	I				<u> </u>		Ľ		
GRANTS/AIDS	15,707,169	16,155,855	16,226,148	16,155,855	519,762	16,675,617	16,155,855	1,039,396	17,195,251	16,675,617	16,962,608		
		ŀ					1	1					
				-		÷							
			:										
								-					
	i i												
TOTAL	15,707,169	16,155,855		16,155,855	519,762	16,675,617	16,155,855	1,039,396	17,195,251	16,675,617	16,962,608		
FUND BALANCES	<u> </u>		NKNNKKNNKNN NNKNNKNNKNN										
GENERAL REVENUES	4,260,243	4,365,312		4,365,312	140,440	4.505.752	4.365.312	280,845	4,646,357	4,545,773	4,688,465		
SPECIAL REVENUES			****			1							
FEDERAL FUNDS	11.446.926	11.790.543	лкиленлекиле	11,790,543	379,322	12,169,865	11,790,543	758,551	12,549,094	12.129.844	12.274.143		
STATE CENTRAL SERVICES FUND	·		********		·								
NON-REVENUE RECEIPTS			иктиктикти			· · · ·							
CASH_FUNDS			MENNINENNE			···							
	15 767 146	16 155 455	NERNNERNERNE.	16 100 400	E3A 7/-	16 600 10-	16 150 000	1 070 501	17 100 000				
TOTAL FUNDING EXCESS APPRO/ (FUNDING)	15,707,169	40,155,055	ſĸŀŶſĬſĸ <i>ŀ</i> ₽ŀŖŧŊſĬŧ NĸĦŊŀſŶŊſŶŊĬ	16.155.855	519,762	10.0/5.617	16,155,855	1,039,396	17,195,251	16,675,617	16,962,608		
TOTAL	15,707,169	16,155,855		16,155,855	519,762	16,675,617	16,155,855	1,039,396	17,195,251	16,675,617	16,962,608		
							L			L			

DEPT 019 DEPARTMENT OF HUMAN SERVICES

AGY 710 DEPARTMENT OF HUMAN SERVICES

APPRO 401 NEDICAL SERVICES -- INFANT INFIRMARY

FUND DGF DHS GRANTS FUND-(710)

358

APPROPRIATION SUMMARY

BR 215

1

01	02	03	04	05	06	07	08	09	10	11	12	13	14
······································	EXPEND	ITURES		01	02 FISCAL YEAR		02	-03 FISCAL YE	AR	[NDATION	s
CHARACTER TITLE	99-00 Actual	00-01 Budgeted	AUTHORIZED	BASE	CHANGE LEVEL	TOTAL REQUEST	BASE	CHANGE Level	TOTAL REQUEST	EXEC 01-02	UTIVE 02-03	±EGISL 01-02	ATIVE 02-03
GRANTS/AIDS	126,323,094	129,258,612	132,467,999	129,258,612	10,850,027	140,108,639	129,258,612	15,295,129	144,553,741	140,108,639	142,652,116		
											ļ		
]	ļ]		
						-				:			
]	j							j]		
						[[[[[[
	[1							ĺ	-		ÍÍÍ	
	1												
			i										
												Í	
TOTAL	126,323,094	129,258.612	132,467,999	129,258,612	10.850.027	140,108,639	129,258,612	15,295,129	199.553.741	140,108,639	142,652,116		
PROPOSED FUNDING SOURCES			<u>миамкаяныхар</u>	···	-	l						[
FUND BALANCES													
GENERAL REVENUES	1.884.320	2,332,104	NRKHNRHNRHN NGHNRHNRHNR	2,332,104	142.671	2,474,795	2.332.104	285,346	2,617,450	2,803.856	2,969,474	····-	
SPECIAL REVENUES	92,059,521	96.332.075		94,332,935	5,728,950	100,061,885	94.332.935	073 89F	103,305,920	00 772 024	101.052,271		
STATE CENTRAL SERVICES FUND	/11 00 / 104	///////////////////////////////////////		/1/29 84/34	511641704		<u>, 741076175</u>			7711961963	AVIIUSEILLA		
HON-REVENUE RECEIPTS		······	KNARNARANAR		·								
CASH FUNDS													
VARIOUS PROGRAM SUPPORT	32,379,253	32,593,573	KINN PENNENN N	32,593,573	1,978,386	34,571,959	32,593,573	3,036,798	35,630,371	30.571.959	35,630,371		
TOTAL FUNDING							129,258,612		241,553,741				· · ·
EXCESS APPRO/ (FUNDING)	1			_		3.000.000			3.000.000				
TOFAL	126,323,094	129,258,612		129,258,612					*******				
UEPT 019 DEPARTMENT OF HUMAN SET							<u></u>			APPA	OPRIATION SUP	L	
AGY 710 DEPARTMENT OF HUMAN SE Appro 402 medical services put		IONE CARE	DEV	LIOUS PROGE ELOPMENTA	L DISABILITI	ES FOR HDC	OPERATION	S AND THE			BR 215		
FUND DEF DHS GRANTS FUND-(710)				ITER.		19619 (7912 (786 74)			-				

	•• • • •••				·	`	A R K A N S A S B U D G I Program/service info Rank by Appropi	DRMATION LIST	H				··		
01	02	03	64	05	06	07	\$6 09 10		12	13	14	15 16	17	18	19
RANK	PROGRAM DESCRIPTION	FUND	ACCOUNTING Information	D E S			2001 FY 2001 - 02		F		3		RECOMME ECUTIVE 2002-03		-
000		PWP	710 402	B	126,323,094	129,258,612	λ29,258,612 · 0		129,25	3,612 0		129,258,6	12 129,258,612		
301	Growth in the	<u>ا</u> ــــــ	710 402 400 70 Administrative Services dicaid Program is inf	co3		ber of factors	7,850,027 0 s that extend beyond normal	inflation. The	12,299	0	uenced	7,850,0	27 10,393,504		
	by the increat which are back Appropriation	ise in sed o and are \$	the Medicaid Eligibi on an analysis of cos general revenue re 12,295,129 and \$28	lity P st ove quire 5,340	opulation, as er the previou ments for FY 5.	well as the r is five years,	number and types of services provide for a growth rate of 3 ,850,027 and \$142,691. App	utilized by th 3.2% for FY 2	e populat 002 and 3 d general	ion. Our 3.1% for I revenue	projections FY 2003.	nts			r
002		PWP	710 402 400 70 Administrative Services	C05			3,000,000 0		3,000	, 000 0		3,000,0	40 3,000,000		
	The State's M The Division o	edica of Me	d Program often un dical Services reque	dergo sts ap	pes changes i ppropriation o	that require a nly in the am	dditional appropriation to be a bunt of \$3,000,000.	ble to respond	d to feder	al and sta	ite mandate	98.			

DEPT 019 DEPARTMENT OF HUMAN SERVICES

AGY 710 DEPARTMENT OF HUMAN SERVICES

APPRO 402 MEDICAL SERVICES -- PUBLIC NURSING HOME CARE

RANK BY APPROPRIATION

BR 264

FUND DEF DHS BRANTS FUND-(710)

The Prescription Drug Program is an optional Medicaid Benefit, however, it vital to over 121,208 average monthly recipients receiving pharmacy services. The Division of Medical Services reports that the average prescription cost in FY99 was \$40.31 and includes an average dispensing fee of \$6.69. The program allows eligible recipients to obtain prescription medication through 745 participating pharmacies in Arkansas. Recipients of the Prescription Drug Program are allowed a maximum of three (3) prescriptions per month and an additional three (3) with prior authorization. Nursing home residents and children under 21 and certified as a Long Term Care recipient have no restrictions on the number of monthly prescriptions. Reimbursement for the program is based on the drug cost and the fee for dispensing pharmaceuticals. The Omnibus Budget Reconciliation Act of 1990 authorized rebates from pharmaceutical manufacturers totaling \$42,035,398 in FY00 and the FY01 projection is \$42,144,177. The federal share is returned and the amount retained by the state is calculated based upon the state matching rate for Medicaid resulting in approximately \$11.5M. In addition to the Drug Rebates, funding for this program also is derived from General Revenues and Title XIX-Medicaid, U. S. Department of Health and Human Services, Health Care Financing Administration. The ARKids First Program is also included in the Prescription Drug Program and is included as a Pilot in Performance Based Budgeting. The BR215P following the Hospital and Medical documents shows the ARKids First Program.

Base Level is \$233,461,606 each year of the Biennium with General Revenue of \$51,717,516. Total Appropriation Authority requested totals \$304,266,810 in FY02 and \$350,858,801 in FY03 with Change Levels as follows:

- FY02 increase of \$39,805,204 General Revenue of \$10,755,366 and FY03 increase of \$86,397,195 General Revenue of \$23,344,522 to accommodate a 17.05% growth rate in the program;
- An additional \$31,000,000 each year in appropriation only is requested to accommodate unanticipated state and federal mandates.

The Executive Recommendation provides for additional Appropriation of \$70,805,203 with General Revenue of \$10,755,366 in FY02 and \$113,333,604 and General Revenue of \$24,194,860 in FY03 for anticipated growth in the program. Further, the State's participation rate in the Medicaid program has increased, therefore, the Executive Recommendation provides for General Revenue of \$652,120 in FY02 and \$850,338 in FY03 to replace the loss of the Federal Financial Participation Rate.

AGENCY	APPROPRIATION	TREASURY FUND	ANALYSIS OF	PAGE
Name: DHS-Division of Medical Services	Name: Medical Services Prescription Drugs	Name: DHS Grants Fund	BUDGET REQUEST	363
Code: 710	Code: 403	Code: DGF	BR20	

ARKANSAS BUDGET SYSTEM

01	02	03	04	05	06	07	08	09	10	11	12	13	14
CHARACTER TITLE	EXPENDITURES 99-00 00-01 Actual Budgeted		00-01 AUTHORIZED APPRO	01	D1-02 FISCAL YEAR		02-03 FISCAL YE Change Base Level	AR TOTAL REQUEST	RECOMMEN Executive 01-02 02-03		•	S LATIVE 02-03	
	ACIVAL			DROE					1		I		
GRANTS/AIDS	198,079,996	233,461,606	227,491,808	233,461,606	70,805,204	304,266,810	233,461,606	117,397,195	350,858,801	304,266,810	346,795,210		
						<u>ن</u>							
										:			
:	1								1				
-													
	Ì									1	1		
								•					
												[
					·								
TOTAL	198,079,996	233,461,606	227.491.808	233.461.606	70.805.204	304.266.810	233,461,606	117.397.195	350,858,801	304.266.810	346,795,219		
PROPOSED FUNDING SOURCES			ка йкаяркаява										······
EUND BALANCES			*****			(n ()n ()							
GENERAL REVENUES	42,813,113		***********	51,717,516	10,755,366	62,4/2,882	51.717.516	23,344,522	75,062,038	63,125,002	75,912.376		
FEDERAL FUNDS	144,439,369	170,344,090		170,344,090	29.049.838	199.393.928	170.344.090	63,052,673	233.396.763	198.741.808	228,482,834		
STATE CENTRAL SERVICES FUND			*****										
NON-REVENUE RECEIPTS			******										
CASH_FUNDS	10,827,519	11.600.000	KANKKANKANKA Kankkankanka	11,400,000		11.600.000	12,400,000		11.600.000	11,400,000	11.400.000		
TOTAL FUNDING		233,461,606			39,805,204	273,266,810					315,795,210		*
EXCESS APPRO/ (FUNDING)			****		31,000,000	31,000,000			31,000,000				
TOTAL	198,079,996	233,461,606	XHNKYNKYNNY.	233,461,606	70,805,204	304,266,810	233,461,606	117,397,195	350,858,801	304,266,810	346,795,210		

DEPT 019 DEPARTMENT OF HUMAN SERVICES

AGY 710 DEPARTMENT OF HUHAN SERVICES

APPRO 403 HEDICAL SERVICES -- PRESCRIPTION DRUGS

-

FUND DOF DHS GRANTS FUND-(710)

364

APPROPRIATION SUMMARY

BR 215

.

PROGRAM/SERVICE INFORMATION LIST

							RANK BY APPROPA	IATION							
91	02	03	04	05	06	07	08 09 10	11	12	13	14 1	5 16	17	18	19
RANK	PROGRAM Description	FUND	ACCOUNTING Theormation	D E S						2002 - 03		FXECL 2001-02	есонне Лие 2002-03		
000		PWP	710 403	в	198,079,996	233,461,606	233,461,606		233,461,6	06		233,461,606	233,461,606		
001	are based on	Med e Me an a	edicaid Eligibility Pop inalysis of cost over i ents for FY 2002 are	ulation the p	on, as well as previous five y	s the number (ears, provide	39,805,204 o that extend beyond normal i and types of services utilized for a growth rate of 17.05% Appropriation and general	l by the pop for each ve	ulation, Our at Appropria	95 0 e is influe	ons, which	39,805,204	82,333,604	<u></u>	
002	The State's M The Division o	edica	710 403 400 70 ADHINISTRATIVE SERVICES aid Program often un dical Services reques	cos dergo sts a	oes changes	that require a nly in the am	31,000,000 o dditional appropriation to be a punt of \$31,000,000.	ble to respo	31,000,0	0	e mandates.	31,000,000	31,000,000		
	019 DEPARTM	ENT OF	HUMAN SERVICES					<u></u>				W BY APPROPRIA	ATION		

FUND DOF DHS GRANTS FUND-(710)

710 DEPARTMENT OF HUMAN SERVICES

403 MEDICAL SERVICES -- PRESCRIPTION DRUGS

AGY

APPRO

BR 264

,

The Hospital and Medical Appropriation is one of several federally supported and state administered assistance programs within the Medicaid program and consists of many services including inpatient and outpatient hospital, community mental health centers, community health centers, rural health clinics, home health, private duty nursing, personal care, hospice, practitioners such as physicians, dentists, audiologist, psychologist, speech, occupational and physical therapists, maternity clinics, family planning, laboratory and x-ray services, case management, transportation and Early and Periodic Screening, Diagnosis and Treatment (EPSDT) for children under 21 years of age which is the Child Health Services Program. Waiver services are also included in this appropriation. Waiver services are those that the Health Care Financing Administration (HCFA) have waived traditional provisions of the Medicaid regulations and allow deviations in how and where the services are provided and include programs such as Elderchoices, DDS-Non-institutional Waiver, and Adults with Physical Disabilities. Payments are made directly to providers for services for individuals who are eligible for Medicaid services. The State establishes reimbursement rates and the methodology for rate setting, however, the HCFA must approve the state's policy(ies) and regulations in order for the State to be in compliance with guidelines established in Federal law. The ARKids First Program is also included in the Hospital & Medical Program and is included as a Pilot Program in Performance Based Budgeting. The BR215P following the Hospital and Medical documents shows the ARKids First Program.

The Hospital and Medical appropriation has a Base Level of \$1,089,608,081 each year of the Biennium with General Revenue of \$219,055,129. Total Appropriation authority requested totals \$1,267,328,479 in FY02 and \$1,346,851,310 in FY03 with Change Levels as follows:

- FY02 increase request of \$75,400,879 General Revenue of \$20,373,318 and FY03 increase of \$156,019,499 General Revenue of \$42,156,469 to provide adequate funding for the current population and utilization levels at a growth rate of 6.92%;
- FY02 request of \$19,298,546 General Revenue of \$5,214,467 and FY03 request of \$20,634,308 General Revenue of \$5,575,308 to replace the General Revenue reduced in FY01 due to revenue reductions made statewide;
- Increase of \$12,000,000 each year of the biennium and a General Revenue increase of \$3,242,400 in FY02 and \$3,296,440 in FY03 to provide a rate increase for physician and dental services resultant from 1994 and 1998 consent decrees;

ſ	AGENCY	APPROPRIATION	TREASURY FUND	ANALYSIS OF	PAGE
	Name: DHS-Division of Medical Services	Name: Medical Services Hospital and Medical Services	Name: DHS Grants Fund	BUDGET REQUEST	366
	Code: 710	Code: 404	Code: DGF	BR20	

- Appropriation of \$5,020,973 and General Revenue of \$1,255,243 in FY02 and appropriation of \$2,289,725 and General Revenue
- of \$597,431 in FY03 to meet new Health Care Financing Administration (HCFA) requirements for standard electronic claim and eligibility formats and will require significant changes to the current information system;
- Request for \$66,000,000 in appropriation only to meet state and federal mandates.

The Executive Recommendation provides for the following:

- > Total Appropriation increases of \$154,325,054 in FY02 and \$203,681,968 in FY03.
- Seneral Revenue of \$15,968,542 in FY02 and \$37,585,174 in FY03 to accommodate the anticipated growth in the program;
- ▶ General Revenue of \$3,242,400 in FY02 and \$3,296,404 in FY03 for the Consent Decree Rate Increase;
- General Revenue of \$1,255,243 in FY02 and \$597,431 in FY03 for the Electronic Claims system upgrade; and
- Seneral Revenue of \$2,733,426 in FY02 and \$3,119,450 in FY03 to absorb the loss of the Federal Financial Participation rate.

AGENCY	APPROPRIATION	TREASURY FUND	ANALYSIS OF	PAGE
Name: DHS-Division of Medical Services	Name: Medical Services Hospital and Medical Services	Name: DHS Grants Fund	BUDGET REQUEST	367
Code: 710	Code: 404	Code: DGF	BR20	

				****	NSAS B	UDGET S	YSTEM						
01	02	03	04	05	06	07	08	09	10	11	12	13	14
CHARACTER TITLE	EXPEND 99-00 Actual	ITURES 00-01 BUDGETED	00-01 AUTHORIZED APPRO	01 BASE	-02 FISCAL YE Change Level	AR TOTAL REQUEST	02 BASE	-03 FISCAL YE Change Level	AR TOTAL REQUEST		ECOMMEN Utive 02-03	IDATION Legisl 01-02	
	~	1	1		1	1			1				
RANTS/AIDS	1006,763,378	1089,508,081	1152,829,490	1089,608,081	177,720,398	1267,328,479	1089,608,081	257,243,229	1346,851,310	1231,992,025	1294,170,599		
									:				
						•							
TAL PROPOSED FUNDING SOURCES	1006,763,378	1089,508,001	<u>115619271970</u> 38638633883			120/1920.4/7	1089,608,081	257,243,223	1946,851,510	1231,772,025	1274.170.377		
HO_BALANCES													
NERAL REVENUES	215,246.065	218,955,129	· · · · · · · · · · · · · · · · · · ·		30,085,428	249,140.557	219,055,129	51,625,648	270,680,777	242.254,740	263,653,624		
ECTAL REVENUES	1		KNAAKHAKKAAK										
DERAL FUNDS	732,310,451	793,298,246		793.298.246	81.634.970	874.933.216	793,298,246	139.617.561	932.915.827	846.482.579	887.262.269	·	
ATE CENTRAL SERVICES FUND	1, 26, 24, 24, 24, 24		KANKKANKANAK			*111/ V							
N-REVENUE RECEIPTS	1		*****		·								
SH FUNDS	1		*****										
RIQUS_PROGRAM_SUPPORT	59,206,862	77.954 704	*****	77,254,706		77.254.744	77,254,706		77.284.784	77,254,706	77.254.784	[
					131.728.304		1089,608,081	101.241.220					
TAL FUNDING	10001/021310	1007,500,001		1007:000:001		66,000,000			66.000.000		66,000,000		
CESS APPRO/ (FUNDING)				1000 /00 000									
IOTAL	1006,765,378	1089,506,081	,,,,,,,,,,,,,,,,,,,,,,,,,,,,,,,,,,,,,,	1007,608,081	1//,/20,398	1207,328,479	1089,608,081	297,243,229	1340,051,510	1201,992,025	1279,170,599		

AGY 710 DEPARTMENT OF HUMAN SERVICES

DGF DHS GRANTS FUND-(710)

FUND

APPRO 404 REDICAL SERVICES -- HOSPITAL AND HEDICAL SERVICES

VARIOUS PROGRAM SUPPORT INCLUDES MATCHING FUNDS FROM DHS DIVISIONS FOR THERAPIES, WAIVER SERVICES, INPATIENT PSYCHIATRIC PROGRAM, TARGETED CASE MGMT, AND PERSONAL CARE. UAMS, ARKANSAS ADVOCATES FOR CHILDREN & FAMILIES, DEPT. OF HEALTH AND DEPT. OF EDUCATION. APPROPRIATION SUMMARY BR 215

368

ARKANSAS BUDGET SYSTEM

PROGRAM/SERVICE INFORMATION LIST

01	02	03	04	05	06	07	08 09 10	11 12	13	14 15	16	17	16	19
RANK	PROGRAM DESCRIPTION	FUND	ACCOUNTING INFORMATION	D E S	4	ITURES BUDGETED 00-01		03 BIENNIUH REQUEST	FY 2002 - 03			R E C O H H E UTIVE 2002-03		
000		PNP	710 404	в	1006,763,378	1489,508,981	1089,608,081 0	1089,6	08,081 0	108	39,608,081	1987,608,081		
														-
001		PHP	710 404 400 70 Administrative Services	C03			75,400,879 B	156,0	19,49 9 0	5	9,362,971	123,972,793		
	increase in the are based on a	Med an an remei	licaid Eligibility Pop alysis of cost over t nts for FY 2002 are	ulatio he pr	n, as well as evious five ye	the number a ars, provide	hat extend beyond normal infla nd types of services utilized by for a growth rate of 6.92% for Appropriation and general rev	the population. O each year. Approp	ur projections, riation and ger	, which neral				!
002		PWP	710 404 400 70 Administrative Services	C01			19,298,546 0	20,6						
	These service The Division of period. Appro-	es ar∈ of Me opriat	e critical to the Medie dical Services reque	caid p ests a enue	opulation in the ppropriation a requirements	te state of Ari and funding to for FY 2002 a	vision of Medical Services to bu kansas who depend on these s restore the Medicaid Program are \$19,298,546 and \$5,214,46	ervices to provide b to projected spendi	asic health car ng levels for th	re needs.				
DEPT AGY			HUMAN SERVICES							RANK B	Y APPROPRI	ATION		

APPRO 404 MEDICAL SERVICES -- HOSPITAL AND MEDICAL SERVICES

BR 264

.

ARKANSAS BUDGET SYSTEM PROGRAM/SERVICE INFORMATION LIST

RANK BY APPROPRIATION

	02	03	04	05	06	07	RANK BY APPROPRI 05 09 10	11 12	13	14	15 16	17	18	19
L NK	PROGRAM Description	FUND	ACCOUNTING INFORMATION	D E S			2001 - FY 2001 - 02	•••••	r 2002 -	03			ENDATIONS LEGISLATIVE 2001-02 2002-03	
13		PWP	710 404 400 70 Administrative Services	C02			12,000,000 0	12,200),000 0		12,000,000	12,200,000		
	and 1998 con reimbursemen reimbursed nu	sent nt an urse j ireme	decrees. Physiciar nounts have not bee practitioners, nurse ents for FY 2002 are	n servi en ince midw	ce reimburs eased since ives, oral su	ement amour May 31, 199 rgeons, podia	ement maximums for physician its have not been increased sin 8. The amounts paid to physic trists and outpatient hospital p Appropriation and general rev	nce July 1, 1994, an ians directly impacts roviders. Appropriati	d dental the amo ion and g	service ounts general	4			
04		PWP	710 404 400 70 Adhinistrative Services	C08			5,020,973 0	2,389	0,725 D		5,020,973	2,389,725		
1	HCFA has issued	d new	regulations titled the "	Health	Insurance Po	dability and Ac	countability Act (HIPAA) requiring s	المعامية مامينية مامي	n and elio	ibility record	ł		1	
	Additionally the C will continue to b easy to use and revenue requirer	new re Data S uild o large nents	equirements will requir Support System (DSS) In existing DSS techno -scale basis. DMS mu for FY 2002 are \$5,02	e signi) tape 1 ology to 1st exp 20,973	ficant change: ibraries requin expand inform and support a	s to the MMIS s e replacement : mation base an nd maintenanc	ystem. HCFA will cease to fund the as they are growing unreliable and d reduce access times. The DSS r e to keep the LAN/WAN operationa ints for FY 2003 are \$2,389,725 an	bse systems not meetin the manufacturer no for nakes possible reporting il and accessible. Appri d \$597,431.	g HIPAA r nger supp g and data opriation a	requirements. ons them, D a analysis on	vtS an	<u> </u>		
	Additionally the C will continue to b easy to use and revenue requirer	new re Data S iuitd o large	equirements will requir Support System (DSS) n existing DSS techno -scale basis. DMS mu	e signi) tape 1)logy to (st exp	ficant change: ibraries requin expand inform and support a	s to the MMIS s e replacement : mation base an nd maintenanc	ystem. HCFA will cease to fund the as they are growing unreliable and d reduce access times. The DSS r e to keep the LAN/WAN operationa	bse systems not meeting the manufacturer no for nakes possible reporting I and accessible. Appro	g HIPAA r nger supp g and data opriation a	requirements. ons them, D a analysis on	WS	\$6,000,000		

DEPT 019 DEPARTMENT OF HUMAN SERVICES

AGY 710 DEPARTMENT OF HUMAN SERVICES

APPRD 404 HEDICAL SERVICES -- HOSPITAL AND MEDICAL SERVICES

RANK BY APPROPRIATION

BR 264

ARKANSAS BUDGET SYSTEM PROGRAM PERFORMANCE BUDGET REQUEST

Agency & Program Name:

Program Description: The ARKids B Program provides heatth insurance through a primary care coverage system for children living in households where total income is less than 200 percent of the poverty level.

DHS-ARKids B Program

DHS-ARKids B Program			· · · ·			
	Exp	enditures	Biennium F	Request	Exec. Recom	mendation
Cost Data	Actual	Budgeted				
	1999-2000	2000-2001	2001-2002	2002-2003	2001-2002	2002-2003
Regular Salaries				•••••		
No. of Positions						
Extra Help		1				
No. of Positions						
Personal Services Matching						•
Operating Expenses						
Conference Fees and Travel	1					
Professional Fees & Services						
Capital Outlay						
Data Processing Services						
Other: GRANTS	30,886,793	43,418,214	52,256,107	56,844,295	52,256,107	56,844,295
TOTALS	\$30,886,793	\$43,418,214	\$52,256,107	\$56,844,295	\$52,256,107	\$56,844,295
		<u> </u>	TARGET	TARGET	TARGET	TARGET
					1	
PERFORMANCE INDICATORS		<u> </u>	FY2002	FY2003	FY2002	FY2003
1. New enrolees in the ARKids B Program			10,000	12,000	1 1	12,000
2. Utilization rate for well child services by enro	ollees		35%	38%	35%	38%
Utilization rate for medical services by enroll	ees		55%	58%	55%	58%
Funding Sources						
Fund Balances						
General Revenues	8,376,498	\$11,731,601	\$14,245,015	\$15,552,600	\$14,245,015	\$15,552,600
Special Revenues						
Federal Funds	22,510,295	\$31,686,613	\$38,011,092	\$41,291,695	\$38,011,092	\$41,291,695
Constitutional Officers Fund						
State Central Services Fund						
Non-Revenue Receipts						
Cash Funds						
Other						
Total Funding	30,886,793	43,418,214	52,256,107	56,844,295	\$56,844,295	\$56,844,295
Excess Appro./ (Funding)						
TOTAL	\$30,886,793	\$43,418,214	\$52,256,107	\$56,844,295	\$56,844,295	\$56,844,295
DEPARTMENT 019 Department of Human Ser	vices	DIRECTOR		· · · · · · · · · · · · · · · · · · ·	PERFORMANCE BUDGE	
AGENCY 710 DHS-Division of Medical S APPROPRIATION SW1 ARKids B	ervices		URT KNICKREHM		BR 215P	0 19 4
FUND CODE DGF						371

Arkansas Code Annotated § 20-78-104 authorized Arkansas Children's Hospital to provide administration for The Child Health and Family Life Institute (CHFLI). Children's Hospital and UAMS, Department of Pediatrics act in conjunction by either contract or cooperative agreement for necessary activities in the delivery of services through the CHFLI. The mission of the institute is "an initiated state effort to explore, develop, and evaluate new and better ways to address medically, socially, and economically interrelated health and developmental needs of children with special health care needs and their families. Utilizing a multidisciplinary collaboration of professionals, the Institute's priorities include wellness and prevention, screening and diagnosis, treatment and intervention, training and education, service access, public policy and advocacy, research and evaluation". Programs include such services as KIDS FIRST - a pediatric day health treatment program for preschool age children at risk for developmental delay; CO-MEND Councils of volunteer/local community activities with pooled resources to assist families; Outreach offers specialized health care at the local level for children who live in areas without specialized care available; Community Pediatrics-a support system with a pediatric team available to provide services in medically underserved areas; Children-at-Risk - diagnostic and treatment for children who have been abused and their families; Pediatric Psychology; Developmental/Physical Medicine and Rehabilitation for children with severe disabilities: and Adolescent Medicine. Children's Hospital is specifically to fund the KIDS FIRST Program as a priority when considering program funding decisions within the Institute. The Department of Pediatrics is the administrative oversight entity for cooperative agreements or contracts for the delivery of services. The KIDS FIRST program is to be advanced statewide and to that end, there are twelve (12) sites statewide as of June, 1998. According to the CHFLI, the Institute serves over forty thousand children and families statewide annually.

The Agency is requesting continuation of the Base Level of \$2,100,00 General Revenue for each year of the Biennium.

The Executive Recommendation provides for the Agency Request.

AGEN	CY	APPRO	PRIATION	TREASURY FUND	ANALYSIS OF	PAGE
Name:	DHS-Division of Medical Services	Name:	Division of Medical Services Child/Family Life Institute	Name: DHS Grants Fund	BUDGET REQUEST	372
Code:	710	Code:	406	Code: DGF	BR20	314

ARKANSAS BUDGET SYSTEM

01.	02	03	04	05	06	07	08	09	10	11	12	13	14
CHARACTER TITLE	EXPEND) 99-00 ACTUAL	CTURES 00-01 BUDGETED	00-01 Authorized Appro	BASE	02 FISCAL Change Level	YEAR YOTAL REQUEST	02 [.] Base	-03 FISCAL VE Change Level	EAR Total. Request		ЕСОКНЕ! J71VE 02-03	N D A T I O N Legisi 01-02	
GRANTS/AIDS	2,100,000	2,100,000	2,100,000	2,100,000		0 2,109,009	2,100,000		0 2,100,000	2,100,000	2,100,000		
						÷							
TOTAL	2,100,000	2,100,000		2,100,000		0 2.100.000	2,100,000	Q	2,100,000		2,100,000		
PROPOSED FUNDING SOURCES			<u> </u>						<u> </u>				
FUND_BALANCES	2,100,000	2,100,000	ANKANNKANKAN	2,100.000		2,100.000	2.100.000		2,100,000	2,100,000	2,100,000		
SPECIAL REVENUES		212001000	*****	2,400,000		2,140,000	211441949		<u></u>	G14991000	517441444		
FEDERAL FUNDS								<u> </u>					
STATE CENTRAL SERVICES FUND													
NON-REVENUE RECEIPTS			ANNANAKANAN						jł				
CASH FUNDS			N M HE H HI M M AFM REA SI						1 1				
OTHER			*********						1	·			
TOTAL FUNDING	2,100,000		*********			2,100,000	2,100,000		2,100,000	2,100,000	2,100,000		
EXCESS APPRO/ (FUNDING)													
TOTAL	2,100,000		ini ing la jagasa na pérat da la	2,100,000		2,100,000	2,100,000		2,100,000	2,100,000	2,100,000		

DEPT 019 DEPARTMENT OF HUMAN SERVICES

AGY 710 DEPARTMENT OF HUMAN SERVICES

APPRO 406 HEDICAL SERVICES -- CHILD/FAMILY LIFE INSTITUTE

FUND DEF DHS GRANTS FUND-(710)

APPROPRIATION SUMMARY BR 215

This appropriation is a companion to the State Children's Medical Services (CMS) Appropriation 397 and provides for communitybased services for children who have special health care needs and have chronic illnesses and physical disabilities. Examples of services that may be provided include therapies, medications, transportation, medical treatments or equipment. The community based offices allow for more rapid responses to the children and their family's needs. A total of approximately 9,000 children receive services through Children's Medical Services annually. This appropriation supports the programs and services detailed in the State CMS program appropriation.

This appropriation is 100% federally funded through the U. S. Department of Health and Human Services, Maternal and Child Health Block Grant. The Base Level is \$1,377,338 each year of the Biennium and represents the Agency Request.

The Executive Recommendation provides for the Agency Request.

AGENC	Y	APPRO	PRIATION	TREAS	JRY FUŅD	ANALYSIS OF	PAGE
Name:	DHS-Division of Medical Services	Name:	Medical Services-Children's Medical Services - Federal	Name:	DHS-Federal	BUDGET REQUEST	374
Code:	710	_Code:	408	Code:	FWF	BR20	1 J C 4

63	02	03	04	05	06	07	98	09	10	11	12	13	14
CHARACTER TITLE	99-00 ACTUAL	TURES 00-01 BUDGETED	00-01 Authorized Appro	01- BASE	02 FISCAL Y Change Level	EAR Total Request	02 Base	-03 FISCAL YE Change Level	AR TOTAL REQUEST		E C O H N E I UTIVE 02-03	4 D A T I O N LEGISL 01-02	
GRANTS/AIDS	1,490,136	1,377,338	1,377,338	1,377,338		0 1,377,338	1,377,338	0	1,377,338	1,377,338	1,377,338		
		2											
TOTAL	1,490,136		1,377,338	1,377,338		0 1,377,338	1,377,338		1.372.338	1,377,338	1,377,338		
PROPOSED FUNDING SOURCES			NENTRI NERVI N										
FUND BALANCES						** { * =*						· · · · · · · · · · · · · · · · · · ·	
GENERAL REVENUES		***************************************	KNNKKNNKANNK KNNKKNNKKNNK			+							
SPECIAL REVENUES	1,490,136	1.377.338	NUMBER OF STREET	1,377,338		1,377,338	1.377.335		1,377,338	1.377.338	1,377,338		
STATE CENTRAL SERVICES FUND	19791499		*****			113771335	1,3(/1339		~~~~~	110//1000	113//1330		
NON-REVENUE RECEIPTS			******							· · · ·		·	
· CASH FUNDS		·····	*****										
OTHER												1	
TOTAL FUNDING	1,490,136	1,377,338	M NE HERI IN NERV M NE MEN M	1,377,338		1,377,338	1,377,338		1,377,338	1,377,338			
EXCESS APPRO/ (FUNDING)			M NEAR MINISTER IN DESIGN IN										
TOTAL	1,490,136	1,377,338	M M SI M M SEALM NEALM M	1,377,338		1,377,338	1,377,338		1,377,338	1,377,338	1,377,338		

AGY 710 DEPARTMENT OF HUMAN SERVICES

APPRO 408 HEDICAL SERVICES -- CHILDREN'S MEDICAL SERVICES -- FEDERAL

FUND FWF DHS-(710)FEDERAL

APPROPRIATION SUMMARY BR 215

Nursing Home Closure Costs Appropriation is available in the event the Division of Medical Services finds it necessary to take over the operation of a nursing home in an emergency situation. The purpose of any take-over would be for the protection and safety of the residents. The funding is from reimbursement for services provided by DHS. There were no expenditures in FY00. Base Level is \$50,000 each year with one Change Level request submitted. The Agency requests an additional appropriation of \$4,000,000 in the event an emergency does arise and it becomes necessary to take over nursing home operations. This request would cover expenses such as relocation of residents, facility personnel, utility and maintenance and vendor costs.

The Executive Recommendation provides for Base Level.

AGENC	Υ	APPRO	PRIATION	TREAS	JRY FUND	ANALYSIS OF	PAGE
Name:	DHS- Division of Medical Services	Name:	Medical Services Nursing Home Closure Costs	Name:	Long Term Care Trust	BUDGET REQUEST	376
Code:	710	Code:	876	Code:	TLT	BR20	210

01	02	03	04	05	06	07	08	09	10	11	12	13	14
CHARACTER TITLE	 99-00 00-01 ACTUAL BUDGETED		00-01 AUTHORIZED APPRO	HORIZED		02 FISCAL YEAR		02-03 FISCAL YEA Change Base Level		RECOHHE Executive 01-02 02-03		N D A T I G N S Legislative g1-82 02-03	
EXPENSES	0	50,000	50,000	50,000	4,000,000	4,050,000	50,000	4,000,000	4,050,000	50,000	50,000		
									1				
	:												
<u>107AL</u>	o	50,000	50,000	50,000	4,000,000	4,050,000	50.000	4,000,000	4.050.000	50,000	50,000		
PROPOSED FUNDING SOURCES	 '		ICATER DE LE MERIE DE LE M	 									
FUND BALANCES		······	<u>IERNAIENNNIKHNIN</u>	 									
GENERAL REVENUES	 		<u>ыналынынын</u>	·									
SPECIAL REVENUES	I	·					·····	····-					
FEDERAL FUNDS							- -						
STATE CENTRAL SERVICES FUND			*********						. .				
NON-REVENUE RECEIPTS	l	1	***										
CASH FUNDS	I	L	*****										
REINBURSEMENT	Į	50,000	*****	50,000		50.000	50,000		50.000	50.000	50,000		
TOTAL FUNDING		50,000		50,000		50,000	50,000		50,000	50.000	50,000		
EXCESS APPRO/ (FUNDING)			*****		4,000,000	919001900		4,000,000	4,000,000				
TOTAL		50,000		50,000	4,000,000		50,000			50,000	50,000		

AGY 710 DEPARTMENT OF HUMAN SERVICES

APPRO 676 MEDICAL SERVICES -- NURSING HONE CLOSURE COSTS

.

FUND TLT LONG-TERM CARE TRUST-(710)

BR 215

APPROPRIATION SUMMARY

,

1

ARKANSAS BUDGET SYSTEM

PROGRAH/SERVICE INFORMATION LIST

.

<u>_</u>		i 04		05	06	07	08 09 10	11 12	13	14 1	15 16	17	18	19
PROGRAM descriptio		ACCOUNT I INFORMAT	NG I	D E S		11URES BUDGETED 00-01	FY 2001 - 03 BIENNIUM REQUESTS FY 2001 - 02FY 2002 REQUEST			- 03	RECOHHENDATIONS EXECUTIVE 2001-02 2002-03 2001-02 2002-0			
	~	╂──	10M	-+		50,000	50,000	J	50,000		50,000	50,000	2001-02]
		<u> </u>		1				<u> </u>	0					1
	TLT	710 876 400 B Long Terh Car		07			4,000,000 0	4,	900,000 9					
an emergene	nome c	closure cost ap	propriatio	n i	s available ir	the event th	at the Division finds it necessary	to take over the d	operation of a	a tacility in				
any necessa vendors, fac woefully inac	ry expe lity per equate	enses to maint sonnel or servi	ain opera ice contra ed devel	tior acts op (n just long er s, utilities and particularly w	hough to asse I maintenance	e protection and safety of the re- ass and transfer residents. Nece e, and the costs associated with ring that many of the facilities an	sidents. The fund essary expenses of relocation. Base	could include fevel approp	sed to offset payments to riation is				

APPRO 876 HEDICAL SERVICES -- NURSING HOME CLOSURE COSTS

As authorized by Arkansas Code Annotated § 20-10-916 the Long Term Care Facility Receivership Appropriation is used to pay the expenses of receivers appointed, if a nursing home is placed in receivership. Payment may not be made from this account until a court of law has found that a nursing home has insufficient funds to pay a receiver after all other operating expenses of the facility have been paid. The funding for this appropriation is from reimbursement for services provided by the Agency. The Base Level is \$100,000, each year and represents the Agency Request.

The Executive Recommendation is the Agency Request.

AGENCY		APPROPRIATION	TREASURY FUND	ANALYSIS OF	PAGE
Name	: DHS-Division of Medical Services	Name: Medical Services-Long Term Care Facility Receivership	Name: Long Term Care Facility Receivership	BUDGET REQUEST	379
Code	710	Code: 878	Code: DLT	BR20	

01	02	03	04	05	06	07	80	09	20	21	12	13	14
CHARACTER TITLE	EXPEND 99-00	ITURES	00-01 Authorized	01-02 FISCAL Y		AR Total	O2-O3 FISCAL YEA Change		AR Total	RECOMMEN Executive		DATION LEGISL	
	ACTUAL	BUDGETED	APPRO	BASE	LEVEL REQUEST		BASE	LEVEL	REQUEST	01-02	02-03	01-02	02-03
EXPENSES	0	100,000	100,000	100,000	o	100,000	100,000	Ŭ	100,000	100,000	100,000		
												i	
					1								
TOTAL	a	100,000		100.000	0	100.000	100.000	0	100,000	100,000	100,000		
PROPOSED FUNDING SOURCES			<u> </u>								·		
FUND BALANCES GENERAL REVENUES			*******				<u> </u>		· ·		I		· · · ·
SPECIAL REVENUES													
FEDERAL FUNDS													
STATE CENTRAL SERVICES FUND			<u>KANKANNKANK</u> A										
NON-REVENUE RECEIPTS	ļ		някнянскяка										
CASH_FURIDS			JEJU JU DEJEJU VEVELENJA VE			.							
REINBURSEMENT		100,000	NEW SITE NEW SITE OF SI	100,000		100.000	100,000		200,000	100,000	100,000		
TOTAL FUNDING			NA VERY DA VERY SA VA VERY SA VE	100.000		100,000	100.000		100,000	100,000	100.000		
EXCESS APPRO/ (FUNDING)			NATAN KALINGGIN M										
TOTAL	Į	100,000	икимизиинии	100,000		100,000	100,000		100,000	100,000	100,000		

.

AGY 710 DEPARTMENT OF HUMAN SERVICES

APPRO 878 MEDICAL SERVICES -- LONG-TERM CARE FAC RECEIVERSHIP

FUND DLT LONG TERH CARE FACILITY REC-(710)

380

APPROPRIATION SUMMARY

BR 215

....

01	02	93	04	05	06	07	88	09	10	11	12	13	14
CHARACTER TITLE 99-00 00-02 Actual Budgeted			00-0101-02 FISCAL YEAR AUTHORIZED CHANGE TOTAL APPRO BASE LEVEL REQUEST			02-03 FISCAL YEAR Change Total Base Level Request				E C D H H E Utive 02-03	N D A T I O N S Legislative 01-02 02-03		
GRANTS/AIDS	40,550	100,000	o	o	a	0	0	o	a	0	0		
							:						
				т	HIS APPROPRIA	TION IS NOT RI	QUESTED FOR	THE NEW BIENN:	CUM				
YOTAL	40,550	100,000		0	0	0	0	0	0				
PROPOSED FUNDING SOURCES			KNEEKNEEKNEEK					<u>-</u>	· · · ·				
FUND_BALANCES	40,550	100 000	**************************************								····		
GENERAL REVENUES	49,559	100.000	NNSERNARNAR		1	1				i	1		
FEDERAL FUNDS			******			1						Ì	· · ••••
STATE CENTRAL SERVICES FUND	1	· · ·	*****			1					1 <u> </u>		
NON-REVENUE RECEIPTS	1		****										
CASH FUNDS			N 30 ka 10.30 30 ké ta 30 ké ké ké										
OTHER			*NEESNESSNES										
TOTAL FUNDING	90,550	100,000	N W HE HEN IN HEN W HE HEN										
EXCESS APPRO/ (FUNDING)													
TOTAL	40,550	100,000	мккамкамкан										

DEPT 019 DEPARTMENT OF HUMAN SERVICES

AGY 710 DEPARTMENT OF HUMAN SERVICES

APPRO 10Z MEDICAID RECIPIENTS COURT ORDER

FUND PWD DHS-(710)DELAY DRAW GRANTS

APPROPRIATION SUMMARY BR 225

381
