## Arkansas 2014

## **Individual Income Tax**

Forms and Instructions

## Full Year Resident Part Year Resident Nonresident



## Using e-file will allow you to:

- Join over 1,000,000 who e-filed last year.
- Receive confirmation proving you filed.
- Receive a refund in less than 10 days.

## Other E-Services available for all filers:

- Direct Deposit
- Avoid time consuming phone calls with online refund inquiry
- Pay tax by credit card
- Arkansas Taxpayer Access Point (ATAP)

# Arkansas E#file

## **Free File Alliance:**

As a member of the "Free File Alliance", the State of Arkansas offers certain taxpayers the opportunity to electronically file their return with no fee. If you meet the specified criteria (including income, military service, or eligibility for federal Earned Income Tax Credit) you may be eligible for this program.

Go to www.arkansas.gov/efile for details.

## Direct Deposit Now Available on Paper Returns

See page 17 for details on how you can get your refund faster than ever with Direct Deposit.

## For your questions/comments:

Manager, Individual Income Tax P. O. Box 3628 Little Rock, AR 72203-3628

## TAX HELP AND FORMS



## Internet

You can access the Department of Finance and Administration's website at **www.arkansas.gov/dfa.** 

- Check the status of your refund
- Get current and prior year forms and instructions
- Access latest income tax info and archived news
- Get e-file information

You can e-mail questions to:

individual.income@dfa.arkansas.gov



## **Phone**

Individual Income Tax Hotline......(501) 682-1100 or (800) 882-9275

Representatives are available to assist callers at the numbers above during normal business hours (Monday through Friday from 8:00 a.m. to 4:30 p.m.) with:

- Taxpayer Assistance
- Forms
- Audit and Examination
- Notices Received
- Amended Returns
- Payment Information

For hearing impaired access, call (800) 285-1121 using a Text Telephone Device (for Spanish, call (866) 656-1842).

Other useful phone numbers:

Business Incentive Credits	(501)	682-	7106
Withholding Tax	(501)	682-	7290
Collections			
Revenue Legal Counsel			
Corporate Income Tax			
Sales and Use Tax	(501)	682-	7104
Problem Resolution and	(501)	682-	7751
Tax Information Office (Offers Ir	Com	prom	ise)

Internal Revenue Service ...... (800) 829-1040 Social Security Administration ...... (800) 772-1213



## **Forms**

## To obtain a booklet or forms you may:

- 1. Access our website at:
  - www.arkansas.gov/incometax
- 2. Visit your county revenue office
- 3. Visit your local library or
- 4. Call the Individual Income Tax Hotline

## **ΔΤΔΡ**

Arkansas Taxpayer Access Point (ATAP) allows taxpayers or their representatives to log on to a secure site and manage their account online.

You can access ATAP at www.atap.arkansas.gov to:

- Make name and address changes
- View account letters
- Make payments
- Check refund status

(Registration is not required to make payments or to check refund status.)



## Mail

Choose the appropriate address below to mail your return:

## **TAX DUE RETURN:**

Arkansas State Income Tax P.O. Box 2144 Little Rock, AR 72203-2144

## **REFUND RETURN:**

Arkansas State Income Tax P.O. Box 1000 Little Rock, AR 72203-1000

## **NO TAX DUE RETURN:**

Arkansas State Income Tax P.O. Box 8026 Little Rock, AR 72203-8026

Be sure to apply sufficient postage or your return will not be delivered by the U.S. Postal Service.



## Walk-In

Representatives are available to assist walk-in taxpayers with income tax questions, but are **not available to prepare your return.** 

No appointment is necessary, but plan to arrive before 4:00 p.m. to allow sufficient time for assistance.

The Individual Income Tax Office is located in Room 2300, Ledbetter Building, at 1816 W. 7th Street in Little Rock.

Office hours are Monday through Friday from 8:00 a.m. to 4:30 p.m.

## **CONTENTS**

Tax Help and Forms	2
Electronic Filing	
For Taxpayers' Information	5
Special Information for 2014	6
Military Personnel	7
Individual Income Tax Account Change Form	8
Request for Copies of Arkansas Tax Returns and W-2s (AR4506)	g
Definitions	10
Instructions	11-16
Form Inserts:	
AR1000F AR1000NR ARDD AR3 AR4 AR1000ADJ AR1000D AR1075 AR1000TC AR1000-CO Consumer Use Voter Registration	
Instructions (continued)	17
Instructions for Form AR3, Itemized Deduction Schedule	18-19
Student Loan Interest Worksheet	20
IRA Phase Out Chart	20
Self-Employed Health Insurance Deduction Worksheet	21
Mileage and Depletion Allowances	21
Depreciation Information	21
How to Fill Out Your Check	22
Preservation of Tax Records	22
If the IRS Audits You	23
Information Exchange Programs with the IRS	23
Identity Theft	24
Taxpayer Bill of Rights	25
Low Income Tax Tables	26-27
Regular Tax Table	28-30
Index to Instructions	31
Before Mailing Your Return Checklist	Back Cover

## **ELECTRONIC FILING**





- ➤ E-file is hassle-free—both your federal and Arkansas income tax returns can be filed electronically in one transmission.
- **E-file is smart**—computer programs catch 98% of tax return errors.
- **E-file is worry-free**—receive acknowledgement within 2 to 3 business days if your return has been received and accepted.
- ➤ E-file gets your money to you fast-refunds are issued within 10 days after you receive state acknowledgement.

Arkansas participates in the Federal/State Electronic Filing Program for Individual Income Tax. The program is available to most full year residents and certain qualifying nonresidents and part year residents.



Since Arkansas is a member of the **"Free File Alliance,"** depending on the level of income, taxpayers may qualify to file returns for free. (Go to **www.arkansas.gov/efile** for details.)

Over 150,000 taxpayers took advantage of online filing last year. The same advantages are obtained by online filing as by electronic filing, but it does not require a preparer. For a nominal fee your federal and state returns can be prepared and filed electronically.

## OTHER E-SERVICES

These services are available for all filers (paper and electronic).

- Direct Deposit (See page 17 for more information)
- Arkansas Taxpayer Access Point (ATAP) (See page 2 for more information)
- Pay by credit card (Vendor charges nominal fee)







Cards



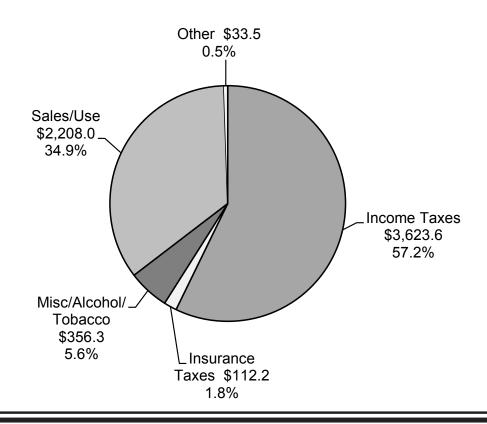


www.officialpayments.com or call (800) 272-9829

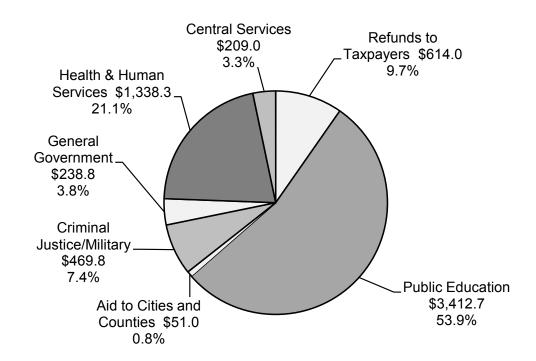
## FOR TAXPAYERS' INFORMATION

Individual and corporation income taxes are the largest source of state general revenue.

## \$6,333.6 MILLION GENERAL REVENUE TAX Where It Comes From:



## \$6,333.6 MILLION GENERAL REVENUE TAX Where It Is Spent:



## Military Pay Exemption (Act 1408 of 2013)

Creates a 100% exemption from income tax for service pay or allowance received by an active duty member of the armed forces for tax years beginning on or after January 1, 2014. See page 7 for more information.

## **Volunteer Firefighters Deduction (Act 1452 of 2013)**

Creates a deduction for volunteer firefighters not reimbursed by the fire department for equipment or loss of value of personal property. The deduction is claimed on Form AR3, Line 26, and the maximum deduction allowed per year is \$1,000 per volunteer firefighter.

## **Capital Gains Exemption (Act 1488 of 2013)**

Creates a 100% exemption for net capital gains in excess of \$10,000,000 for tax year 2014 and forward.

## Tax Bracket Reduced (Act 1459 of 2013)

For tax year 2014 the one percent (1%) tax bracket has been reduced to nine tenths of one percent (.9%). This affects the income range from \$0 to \$4,299.

## **Income Tax Technical Corrections Act (Act 1254 of 2013)**

**IRC §179** as in effect on January 1, 2009 regarding depreciation dollar limits and phase out thresholds.

IRC §170 regarding deduction of charitable contributions, applies retroactively to tax years beginning January 1, 2012.

**IRC §221** regarding deduction of interest paid on qualified education loans, effective for tax years beginning January 1, 2013.

## **New Form Created**

A new form, Form AR-OI "Other Income/Loss and Depreciation Differences", has been created for 2014 and forward. If you are reporting income or a loss on form AR1000F or AR1000NR, Line 20, you must complete and attach Form AR-OI to your return.

## **REMINDERS**

## **Amended Returns**

Taxpayers amending their original returns should simply check the "AMENDED RETURN" box on Form AR1000F, AR1000NR, or AR1000S, and then complete the return using their corrected information. **No separate amended return form is necessary.** See page 12 for instructions. (For tax years 2009 and prior, amended forms are available at www.arkansas. gov/incometax.)

## **Vouchers**

All payments must be accompanied by an appropriate payment voucher, **including payments made with returns.**Failure to send a voucher with a payment will cause delayed processing of the payment, which could result in a billing notice being sent. See line 50C on Form AR1000F or AR1000NR and page 17 for instructions.

## **Arkansas Taxpayer Access Point (ATAP)**

ATAP allows taxpayers or their representatives to log on to a secure site and manage all of their tax accounts online. ATAP allows taxpayers to make name and address changes, view letters on their accounts, make payments and check refund status. (Registration with ATAP is not required to make payments or check refund status.) Go to **www.atap.arkansas.gov** for more information.



## Military Pay Exemption (Act 1408 of 2013)

Creates a 100% exemption from income tax for service pay or allowance received by an active duty member of the armed forces for tax years beginning on or after January 1, 2014. Active duty includes all members of the armed forces, including the National Guard and Reserve Units.

## **Military Spouses Residency Relief Act**

Exempts a military spouse's income from Arkansas tax if the servicemember's Home of Record is not Arkansas and the spouse's domicile is the same as the service member's Home of Record. Effective January 1, 2009. Write the words "military spouse" at top of tax return and attach a completed Form AR-MS (available at www.arkansas.gov/incometax) and a copy of service member's LES to verify Home of Record. (For future tax purposes, the nonmilitary spouse must submit a new payroll withholding form, ARW-4MS to his/her employer each year to exempt future withholding.)

## The Military Family Tax Relief Act of 2003 (Act 372 of 2009)

This act adopts IRC 121, 134, and 162 as in effect on January 1, 2009. Provisions of this act include exclusion of gain on sale of principal residence, deduction of overnight travel expenses for National Guard and Reserve members, and exclusion from income of "qualified military benefits".

## The Servicemembers Civil Relief Act

**Deferral of Tax -** Upon notice to the Internal Revenue Service or the tax authority of a state or a political subdivision of a state, the collection of income tax on the income of a servicemember falling due before or during military service shall be deferred for a period not more than 180 days after termination of or release from military service, if a service member's ability to pay such income tax is materially affected by military service.

**Accrual of Interest or Penalty -** No interest or penalty shall accrue for the period of deferment by reason of nonpayment on any amount of tax deferred under this section.

**Statute of Limitations -** The running of a statute of limitations against the collection of tax deferred under this section, by seizure or otherwise, shall be suspended for the period of military service of the servicemember and for an additional period of 270 days thereafter.

**Residence or Domicile -**A servicemember shall neither lose nor acquire a residence or domicile for purposes of taxation with respect to the person, personal property, or income of the servicemember by reason of being absent or present in any tax jurisdiction of the United States solely in compliance with military orders.

**Military Service Compensation** - Compensation of a servicemember for military service shall not be deemed to be income for services performed or from sources within a tax jurisdiction of the United States if the servicemember is not a resident or domiciliary of the jurisdiction in which the servicemember is serving in compliance with military orders.

## RETIRED MILITARY PERSONNEL

## Extension of Time for Veterans (Retirees) to File for Refund (Act 238 of 2009)

This act extends the statute of limitations for a veteran to file a claim for refund of an overpayment that results from retroactive determination by the Secretary of Veterans Affairs that part or all of the uniformed service retirement payments to the taxpayer are payments made for a service-connected disability and are not included in gross income. Effective January 1, 2001.



## STATE OF ARKANSAS Individual Income Tax Account Change Form

## REVENUE DIVISION Individual Income Tax

1816 W 7th Street, Room 2300 Post Office Box 3628 Little Rock, Arkansas 72203-3628 Phone: (501) 682-1100

Fax: (501) 682-7691 http://www.arkansas.gov/dfa

CUT ALONG DOTTED LINE

Please type or print when filling out this form

SECTION I - COMPLETE THIS PART TO CHANGE YOUR INDIVIDUAL NAME AND/OR ADDRESS			
Check all that apply: Name Change	Address Change	Lost or Stolen Check	Remail Check
<b>1A</b> Your Name (first name, initial, and last name)		1B Your Social Se	ecurity Number
2A Spouse's Name (first name, initial, and last name)		<b>2B</b> Spouse's SSN	I
<b>3A</b> Your Prior Name (if any)		<b>'</b>	
<b>3B</b> Spouse's Prior Name (if any)			
4A Old Mailing Address, City, State, and Zip Code			
4B New Mailing Address, City, State, and Zip Code			
SECTION II - COMPLETE THIS	PART TO CHANGE	BUSINESS ADDRES	S OR LOCATION
Check all that apply: Partnership	Fiduciary		
<b>5A</b> Business, Estate, or Trust Name		5B Federal Identi	fication Number
<b>6A</b> Old Mailing Address, City, State, and Zip Code			
6B New Mailing Address, City, State, and Zip Code			
7 New Business Location (if different from mailing a	ddress)		
SECTION III - SIGNATURE			
If Part I Completed			
Your Signature	Da	ate	Phone Number
	Da	ate	Phone Number
If Part II Completed			
Signature of Owner, Officer, or Represer	ntative Da	ate Title	Phone Number

Address Change (R 10/25/12)

**MAIL COMPLETED FORM TO:** 

**FAX COMPLETED FORM TO:** 

ARKANSAS STATE INCOME TAX
PO BOX 3628
LITTLE ROCK, AR 72203

OR

501-682-7691

# **CUT ALONG DOTTED LINE**

## STATE OF ARKANSAS REQUEST FOR COPIES OF ARKANSAS TAX RETURNS AND W-2S



(800) 882-9275

**Mail To:** 

State of Arkansas Individual Income Tax P.O. Box 3628 Little Rock, AR 72203-3628 Or Bring To: Joel Y. Ledbetter Building 1816 W 7th Street, Room 2300 Little Rock, AR 72201 (501) 682-1100 or

	Primary Name On Return	SSN, FEIN, or ID Number
	Secondary Name On Return (If Applicable)	SSN or ID Number
PRINT OR	Current Mailing Address (City, State, & Zip)	Daytime Phone Number
TYPE	Return(s) Requested (List Tax Year(s))	
	W-2(s) Requested (List Tax Year(s))	

**NOTE** - You may be able to get your tax information from other sources. If you had your tax return completed by a paid preparer, he/she should be able to provide a copy of the return. Your employer should be able to provide a copy of your W-2.

## **INSTRUCTIONS**

- **1.** Print or type your name, mailing information, SSN, FEIN (if applicable), Account ID, spouse's information (if applicable), return(s) and/or W-2(s) you are requesting.
- 2. Copies are \$2.00 per year. Attach a check or money order. DO NOT SEND CASH IN THE MAIL. (If you make your request in person, you may pay with cash. Bring exact change.)
- **3.** Mail this form with your payment to the mailing address or deliver to the physical address at the top of this form. In order to process your request, signatures are required below. For entities other than individuals, you must attach an authorization document.

Signature of taxpayer(s).	declare that I am either the taxpayer whose name is shown above, or a person authorized to obtain	the
tax information requested.	f the request applies to a joint return, either husband or wife must sign. If signed by a corporate offic	cer,
partner, guardian, tax matte	s partner, executor, receiver, administrator, trustee, or party other than the taxpayer, I certify that I have	ave
the authority to execute Form	n AR4506 on behalf of the taxpayer.	

Primary Signature	Date	Secondary Signature (If Applicable)	Date



## **DEFINITIONS**



### **GROSS INCOME**

Gross income is any and all income (before deductions) other than the kinds of income specifically described as exempt from tax on pages 11 and 12 "Exempt From Income Tax".

**Exception:** The \$6,000 **exemption on retirement** income and the **exemption on military income** as described on page 12 **are included in gross income.** 

## **DOMICILE**

This is the place you intend to have as your permanent home and the place you intend to return to whenever you are away. You can have only one domicile. Your domicile does not change until you move to a new location which you intend to make your permanent home. If you move to a new location but intend to stay there only for a limited time (no matter how long), your domicile does not change. This also applies if you are working in a foreign country.

## **FULL YEAR RESIDENT**

You are a full year resident if you lived in Arkansas all of calendar year 2014, or if you have maintained a domicile or Home of Record in Arkansas during the tax year.

### **NONRESIDENT**

You are a nonresident if you did not make your domicile in Arkansas.

## **PART YEAR RESIDENT**

You are a part year resident if you established a domicile in Arkansas or moved out of the state during calendar year 2014.

### **MILITARY PERSONNEL**

If Arkansas is your Home of Record (HOR) and you are stationed outside the State of Arkansas, you are still required to file an AR1000F reporting all of your income, including U.S. Military Compensation. However, military compensation is exempt from Arkansas tax beginning in tax year 2014. (If you are stationed in Arkansas and your Home of Record is another state, Arkansas does not tax your U.S. Military Compensation.)

U.S. Military compensation includes wages received by members of the Army, Navy, Air Force, Marine Corps, Coast Guard, National Guard, and Reserve Units.

## **DEPENDENTS**

You may claim as a dependent any person who received over half of his or her support from you, earned less than \$3,950 in gross income, and was your:

Child	Stepchild	Mother	Father	Grandparent	Brother
Sister	Grandchild	Stepbrother	Stepsister	Stepmother	Stepfather
Mother-In-Law	Father-In-Law	Brother-In-Law	Sister-In-Law	Son-In-Law	Daughter-In-Law

Or, an individual (other than your spouse) who, for the tax year of the taxpayer, had the same principal place of abode as the taxpayer and was a member of the taxpayer's household. Or, if related by blood: Uncle, Aunt, Nephew, Niece. The term "dependent" includes a foster child if the child had as his principal place of abode the home of the taxpayer and was a member of the taxpayer's household for the taxpayer's entire tax year.

The term "dependent" does not apply to anyone who is a citizen or subject of a foreign country UNLESS that person is a resident of **Mexico or Canada.** 

**If your child/stepchild was under age 19** at the end of the year, the \$3,950 gross income limitation does not apply. Your child/stepchild may have earned any amount of income and still be your dependent if the other dependency requirements in this section were met.

**If your child/stepchild was a student under age 24** at the end of the calendar year, the \$3,950 gross income limitation does not apply. The other requirements in this section still must be met.

**To qualify as a student,** your child/stepchild must have been a full-time student for five (5) months during the calendar year at a qualified school, as defined by the Internal Revenue Service.

**If your dependent died** during the tax year, you may claim the full amount of tax credit for the dependent on your tax return regardless of when the death occurred during the year.

Arkansas has adopted Internal Revenue Code §151(c)(6) regarding the tax treatment of kidnapped children.

## NSTRUCTIONS

## THESE INSTRUCTIONS ARE FOR GUIDANCE ONLY AND DO NOT STATE THE COMPLETE LAW

## WHO MUST FILE A TAX RETURN

If your  MARITAL STATUS is:	and your FILING STATUS is:	file if GROSS INCOME* is at least
Single (Including divorced and legally separated)	Single	\$11,592
	Head of Household with 1 or no dependents	\$16,480
	Head of Household with 2 or more dependents	\$19,645
Married	Married Filing Joint with 1 or no dependents	\$19,548
	Married Filing Joint with 2 or more dependents	\$23,526
	Married Filing Separately	\$3,999
Widowed in 2012	Qualifying Widow(er) with 1 or no dependents	\$16,480
or 2013, and not remarried in 2014	Qualifying Widow(er) with 2 or more dependents	\$19,645

\*Gross income is all income (before deductions) other than income specifically described as exempt on pages 11 and 12 "Exempt From Income Tax."

Exception: The \$6,000 exemption on retirement income and the exemption on military income as described on page 12 are included in gross income.

If your gross income was less than the amount shown in the last column for your filing status, you are not required to file a return. However, you must file a return to claim any refund due.

## **NONRESIDENTS (Use Form AR1000NR)**

Nonresidents who received any taxable income from Arkansas sources must file a return (regardless of marital status, filing status, or amount).

## PART YEAR RESIDENTS (Use Form AR1000NR)

Part year residents who received any taxable income while an Arkansas resident must file a return (regardless of marital status, filing status, or amount).

## WHEN TO FILE

You can file your calendar year original tax return any time after December 31, 2014, but NO LATER THAN April 15, 2015, (unless an extension has been granted).

If you file a fiscal year tax return, your return is due NO LATER THAN three and one-half (3  $\frac{1}{2}$ ) months following the close of the income year.

NOTE: The date of the postmark stamped by the U.S. Postal Service is the date you filed your return.

If the due date of your return falls on a Saturday, Sunday, or legal holiday, the return will be considered timely filed if it is postmarked on the next business day.

Statute of Limitations - Refunds. An amended return or claim for refund of an overpayment must be filed by the taxpayer within three (3) years from the time the return was filed or two (2) years from the time the tax was paid, whichever is later.

## IF YOU NEED MORE TIME

If you request an extension of time to file your federal income tax return (by filing federal Form 4868 with the IRS) you are entitled to receive the same extension on your Arkansas income tax return. The federal automatic extension extends the deadline to file until October 15th.

The Department no longer requires that a copy of **federal Form 4868** be attached to your state tax return. When your Arkansas return is complete and ready to file, simply check the box on the face of the return indicating you filed a federal extension.

If you do not file a federal extension, you can file an Arkansas extension using Form AR1055 before the filing due date of April 15th. Inability to pay is not a valid reason to request an Arkansas extension. Send your request to:

> Individual Income Tax Section ATTN: Extension P.O. Box 3628 Little Rock, AR 72203-3628

NOTE: The maximum extension that will be granted to an individual on an AR1055 is one hundred and eighty (180) days, extending the due date until October 15th.

When you file your return, check the box indicating you filed a state extension. If the box on the front of your return is not checked, you will not receive credit for your federal or state extension.

An extension extends the amount of time to file your return, but does not extend the amount of time to pay. Any tax due must be paid by April 15, 2015 to avoid failure to pay penalty and interest.

Payments made on extension should be made on Form AR1000ES, Voucher 5.

See Page 17 for information on penalties and interest.

## **EXEMPT FROM INCOME TAX**

NOTE: List exempt income on AR4, Part III and include the total on AR1000F/AR1000NR, Line 51. (You do not need to list exclusion amounts from numbers 10-12.)

Money you received from a life insurance policy because of the death of the person who was insured is exempt from tax.

**NOTE:** You must include as taxable income any interest payments made to you from the insurer (the insurance company that issued the policy).

- Money you received from life insurance, an endowment, or a private annuity contract for which you paid the premiums is allowed cost recovery pursuant to Internal Revenue Code §72.
- Amounts you received as child support payments are exempt from tax.
- Gifts, inheritances, bequests, or devises are exempt from tax.
- Scholarships, grants, and fellowships are taxed pursuant to Internal Revenue Code §117. Stipends are taxed in their entirety. For additional information on scholarships, fellowships, and stipends see instructions for Line 20 on Page 15.
- Interest you received from direct United States obligations, its possessions, the State of Arkansas, or any political subdivision of the State of Arkansas is exempt from tax. Obligations include bonds and other evidence of debt issued pursuant to a government unit's borrowing power. (Interest received on tax refunds is not exempt income, because it did

not result from a debt issued by the United States, the State of Arkansas, or any political subdivision of the State of Arkansas.) Interest from government securities paid to individuals through a mutual fund is exempt from tax.

- Social Security benefits, VA benefits, Workers' Compensation, Unemployment Compensation, Railroad Retirement benefits and related supplemental benefits are exempt from tax.
- 8. The rental value of a home or the housing allowance paid to a duly ordained or licensed minister of a recognized church is exempt to the extent that it was used to rent or provide a home. The rental value of a home furnished to a minister includes utilities furnished to the minister as part of compensation. The housing allowance paid to a minister includes an allowance for utilities paid to the minister as part of compensation to the extent it was used to furnish utilities in the home.
- Disability income MAY BE exempt from tax pursuant to Internal Revenue Code §104.
- Beginning with tax year 2014, U.S. Military
  Compensation is exempt from tax. To claim
  the exemption, you must file a return and
  report all of the income you received during
  the year.
- 11. If you received income from an employer sponsored retirement plan, including disability retirement, that is not exempt under IRC §104, the first \$6,000 is exempt from tax. For tax years 2003 and later, if you contributed after-tax dollars to your plan, you are allowed to recover your cost (investment) in your retirement plan in accordance with Internal Revenue Code §72. Then the first \$6,000 of the balance is exempt from tax. (If you received income from military retirement, you may adjust your figures if the payment included Survivor's Benefit Payments. The amount of adjustment must be listed on the income statement, and supporting documentation must be submitted with the return.)
- 12. If you received a traditional IRA distribution after reaching age fifty-nine and one-half (59 1/2), the first \$6,000 is exempt from tax. Your traditional IRA distribution may be adjusted for nondeductible IRA contributions, if any, by completing Federal Form 8606 and attaching it to vour Arkansas return. Premature distributions made on account of the participant's death or disability also qualify for the exemption. All other premature distributions or early withdrawals including, but not limited to, those taken for medical expenses, higher education expenses or a firsttime home purchase do not qualify for the exemption.

A surviving spouse qualifies for the exemption; however he/she is limited to a single \$6,000 exemption.

NOTE: Total exemptions from all plans described under 11 and 12 cannot exceed \$6,000 per taxpayer, not including recovery of cost.

Gambling winnings from Arkansas electronic games of skill are not included as income and the 3% withholding is excluded from Line 37. To determine if your gambling winnings are taxable, see instructions for Line 20, Page 15.

## **FILING AN AMENDED RETURN**

If filing an amended return, check the box at the top right corner of Form AR1000F/AR1000NR/AR1000S. Complete the return, replacing the incorrect entries from your original return with the amended entries. Attach an explanation and supporting documentation for items changed. (Do not file an amended return until after your original return has been processed.)

### Amended return needed:

- to make changes or adjustments to your original return
- if the IRS examines your federal return for any tax year and changes your net taxable income (required to file an Arkansas amended return within 90 days of IRS notification)

### Amended return not needed:

- to correct an address (You must provide a completed Individual Income Tax Account Change Form located on Page 8.)
- to correct a Social Security Number (Call (501) 682-1100 or write to Individual Income Tax Section, P.O. Box 3628, Little Rock, AR 72203. You may be asked to provide documentation.)
- if you are notified by the Income Tax Section that there is an error on your original return
- if filing a federal amended return with no impact on your Arkansas income tax return

## **FILING STATUS**

## **DETERMINE YOUR FILING STATUS**

### **BOX 1. Filing Status 1 (Single)**

Check this box if you are SINGLE or UNMARRIED and DO NOT qualify as HEAD OF HOUSEHOLD. (Read the instructions for BOX 3 to determine if you qualify for HEAD OF HOUSEHOLD.)

## BOX 2. Filing Status 2 (Married Filing Joint)

Check this box if you were MARRIED and are filing jointly. IF YOU ARE FILING A JOINT RETURN, YOU MUST ADD BOTH SPOUSES' INCOME TOGETHER. Enter the total amount in column A on Lines 8 through 20 under "Your/Joint Income".

## MARRIED COUPLES—CHOOSING THE BEST FILING STATUS

If you and your spouse had separate incomes, you might save money by figuring your tax separately using one of the following two methods. Use the method that suits you best.

METHOD A.

List your income separately under Column A ("Your Income"). List your spouse's income separately under Column B ("Spouse's Income"). Figure your tax separately and then add your taxes together. See instructions for Married Filing Separately on the Same Return, Box 4.

If you use Method A, your result will be either a COM-BINED REFUND or a COMBINED TAX DUE.

METHOD B. File separate individual tax returns.
See instructions for Married Filing
Separately on Different Returns,
Box 5

If you use Method B, one of you may owe tax and the other may get a refund. The tax due must be paid with the proper tax return and the refund will be due on the other return. YOU MAY NOT OFFSET ONE AGAINST THE OTHER.

## BOX 3. Filing Status 3 (Head of Household)

To file as Head of Household you must have been unmarried or legally separated on December 31, 2014 and meet either 1 or 2 below. The term "Unmarried" includes certain married persons who lived apart, as discussed at the end of this section.

 You paid over half the cost of keeping a home for the entire year that was the main home of your parent whom you can claim as a dependent. Your parent did not have to live with you in your home.

### OR

- You paid over half the cost of keeping a home in which you lived, and in which one of the following also lived, for more than six (6) months of the year (temporary absences, such as vacation or school, are counted as time lived in the home):
  - Your unmarried child, grandchild, greatgrandchild, adopted child or stepchild.
     This child did not have to be your dependent, but your foster child must have been your dependent.
  - Your married child, grandchild, adopted child or stepchild. This child must have been your dependent.
  - c. Any other person whom you could claim as a dependent.

## **MARRIED PERSONS WHO LIVED APART**

Even if you were not divorced or legally separated in 2014, you may be considered unmarried and file as Head of Household. See Internal Revenue Service instructions for Head of Household to determine if you qualify.

## BOX 4. Filing Status 4 (Married Filing Separately on the Same Return)

Check this box if you were married and are filing SEPARATELY ON THE SAME TAX RETURN. This method of tax computation may reduce your tax liability if both spouses had income. The result will be either a combined refund or a combined tax due.

IF ONE SPOUSE HAD A TOTAL NEGATIVE INCOME, YOU MUST FILE MARRIED FILING JOINTLY.

## BOX 5. Filing Status 5 (Married Filing Separately on Different Returns)

Check this box if you were married and are filing separate tax returns.

## BOX 6. Filing Status 6 [Qualifying Widow(er)]

Check this box if you are a QUALIFYING WIDOW(ER).

You are eligible to file as a QUALIFYING WIDOW(ER) if your spouse died in 2012 or 2013 and you meet each of the following tests:

- You were entitled to file MARRIED FILING JOINTLY or MARRIED FILING SEPARATELY ON THE SAME RETURN with your spouse for the year your spouse died. It does not matter whether you actually filed a joint return.
- 2. You did not remarry before the end of 2014.
- You had a child, stepchild, adopted child, or foster child who qualified as your dependent for the year.
- You paid more than half the cost of keeping a home, which was the main home of that child for the entire year except for temporary absences.

## **DECEASED TAXPAYER**

of attorney.

An Arkansas tax return should be filed for a taxpayer who died during the tax year as if the taxpayer had lived the entire year. The word "DECEASED" should appear after his/her name along with the date of death.

NOTE: Any refund check issued to a deceased taxpayer will be made out to the estate of the deceased taxpayer, i.e. "Estate of John/Jane Doe". To cash the check, the bank may require documentation such as death certificate, will, or power

## PERSONAL TAX CREDITS

**LINE 7A.** Each taxpayer and spouse is entitled to one personal tax credit. You can claim additional personal tax credits if you can answer "Yes" to any of these questions:

Is your filing status **Head of Household** or **Qualifying Widow(er)?** 

On January 1, 2015, were you age **65 or over?**On December 31, 2014, were you **deaf?**On December 31, 2014, were you **blind?** 

Check the box or boxes that apply to you and/or your spouse. You CANNOT claim any of these credits for your children or dependents.

**Blindness** is defined as being unable to tell light from darkness, having eyesight in the better eye not exceeding 20/200 with corrective lens, or having a field of vision limited to an angle of 20 degrees.

You can claim the **Deaf** Credit only if the average loss in speech frequencies (500 to 2000 Hertz) in the better ear is 86 decibels, I.S.O., or worse.

Any taxpayer **age 65 or over** not claiming a retirement income exemption on Line 17 is eligible for an additional **\$26** (per taxpayer) tax credit. Check the box(es) marked "65 Special".

Add the number of boxes you checked on Line 7A. Write the total in the box provided. Multiply the number by **\$26** and write amount in space provided.

**LINE 7B.** List the name(s) of your dependent(s), Social Security Numbers, and relationship to you in the space provided. DO NOT INCLUDE YOURSELF AND/OR YOUR SPOUSE. The individual(s) you can claim as dependent(s) are described on Page 10. (Attach schedule if more than 3 dependents.)

Add the number of dependents listed on Line 7B. Write the total in the box provided. Multiply the number by **\$26** and write that amount in the space provided.

**LINE 7C.** If one or more of your dependents had developmental disabilities, enter his/her name(s) on the line. Multiply \$500 by number of dependents with developmental disabilities. Enter the total. (Individual must qualify for credit. See Form AR1000RC5 to check if eligible.)

NOTE: You must attach a certified AR1000RC5 to your return if this is the first year you claim the Credit for Individuals with Developmental Disabilities.

A certified AR1000RC5 must be filed with your tax return every five **(5)** years. If credit was received on a prior year's return, do not file another AR1000RC5 until the Individual Income Tax Section notifies you.

**LINE 7D.** Total the tax credits from Lines 7A, 7B, and 7C. Enter the total on this line and on Line 32.

## INCOME

## **FULL YEAR RESIDENTS**

If your filing status is Married Filing Separately on the Same Return, both Column A and Column B must be used. Write your income in Column A and your spouse's income in Column B. For all other filing statuses, write all income in Column A only.

## PART YEAR AND NONRESIDENTS

Complete Column A and Column B of the AR1000NR as if you were a full year resident. List all of your income from all sources for the entire year in these two columns.

List in Column C the total combined income (for both spouses) earned while Arkansas residents and income derived from Arkansas sources.

The total tax must be computed on the income totals in Columns A and B. After all allowable tax credits have been subtracted from the total tax, prorate the remaining balance. See instructions for Lines 36A, 36B, 36C, and 36D on Page 16.

PART YEAR RESIDENTS AND NONRESIDENTS MUST ATTACH A COPY OF YOUR FEDERAL RETURN, OR YOUR ARKANSAS RETURN WILL NOT BE PROCESSED.

**Round all amounts to the nearest dollar.** (For example, if your Form W-2 shows \$10,897.50, round to \$10,898. If your Form W-2 shows \$10,897.49, round to \$10,897.)

Staple the state copy of each of your W-2(s) and 1099-R(s) to the left margin of the front of the return.

**LINE 8.** Add the wages, salaries, tips, etc. reported on your W-2(s). Enter the total on this line. **Attach W-2(s).** 

Enter U.S. Military Compensation on Line 9A or 9B.

## **Ministers Income:**

If you were a duly ordained or licensed minister, you received a housing allowance from your church, and you do not file a federal Schedule C or C-EZ, enter your gross compensation from the ministry less rental value of your home. The balance is subject to tax. The rental value of your home must be shown on Form AR4, Part III. Attach AR4 and W-2(s).

**LINE 9A.** Beginning with tax year 2014, all of the service pay or allowance received by an active duty member of the armed services is exempt from Arkansas income tax. If you had U.S. Military Compensation, enter gross amount in the space provided. Do not enter an amount in Column A. Attach W-2(s).

Filing Status 2 (Married Filing Joint): If you and your spouse both had U.S. Military Compensation, add both gross amounts together and enter here.

## **Enter U.S. Military Retirement on Line**

LINE 9B. (Filing Status 4 Only) If your spouse had U.S. Military Compensation, enter gross income in the space provided. Do not enter an amount in Column B. Attach W-2(s).

## **Enter U.S. Military Retirement on Line 17B** (filing Status 4 only).

## **HOME OF RECORD OTHER THAN ARKANSAS:**

If your Home of Record is not Arkansas, do not report to Arkansas your income or your nonresident spouse's income. Fill out and submit AR-NRMIL-ITARY Form to have a note put on your account that you are not required to file a return.

Your spouse's income is exempt from Arkansas tax if your Home of Record is not Arkansas and your spouse's domicile is the same as your Home of Record.

However, if your spouse had Arkansas income tax withheld, he/she will need to file a return to get a refund. Write the words "military spouse" at top of tax return and attach a completed Form AR-MS (available at www.arkansas.gov/incometax) and a copy of service member's LES to verify Home

(For future tax purposes, your nonmilitary spouse must submit a new payroll withholding form, ARW-4MS to his/her employer each year to exempt withholding.)

**LINE 10.** If you received interest from bank deposits, notes, mortgages, corporation bonds, savings and loan association deposits, and credit union deposits, enter all interest received or credited to your account during the year. If the total is over \$1,500, complete and attach Form AR4.

LINE 11. If you received dividends and other distributions, enter amounts received as dividends from stocks in any corporation. If the total is over \$1,500, complete and attach Form AR4.

**LINE 12.** Enter alimony or separate maintenance received as the result of a court order.

LINE 13. If you had business or professional income and filed a federal Schedule C or C-EZ, enter the total dollar amount(s) of net income (or loss) from your federal Schedule C or C-EZ. If you did not file a federal Schedule C or C-EZ, submit a similar schedule and enter the net income (or loss).

If you filed a federal Schedule C or C-EZ, attach it to your return.

Business income may not be split between you and your spouse unless a partnership was legally established. Report partnership income on Form AR1050 and attach K-1(s) for each partner.

Include on Line 20, Other Income, any federal/state depreciation differences.

LINE 14. If you had gains or losses from the sale of real estate, stocks or bonds, or gains or losses from capital assets from partnerships, S corporations, or fiduciaries, enter your taxable share. Adjust the amount of gain or loss for any federal/state depreciation differences.

If, after the netting process, you had a capital gain or loss reported on **federal Schedule D** or on Form 1040/1040A, use Arkansas Form AR1000D to determine the taxable amount to enter. Attach federal Schedule D and Form AR1000D to vour return.

The amount of capital loss that can be deducted after offsetting capital gains is limited to \$3,000 (\$1,500 per taxpayer for filing Status 4 or 5). If your capital loss was more than the yearly limit on capital loss deductions, you can carry over the unused part to later years until used up.

The gain on the sale of your personal residence is exempt up to \$250,000 per taxpayer (\$500,000 for married couples filing on the same return). The property must, during the 5 year period ending on the day of sale, be owned and used by the taxpayer(s) as the principal residence for periods aggregating 2 years or more.

**LINE 15.** Enter the ordinary gain or (loss) from Part II of federal Form 4797. Adjust for any differences in Arkansas and federal depreciation. The capital loss limit does not apply. Attach federal Form 4797 and/or 4684 if applicable.

LINE 16. Use this line to report taxable lump-sum distributions, annuities, and traditional IRA distributions. Include early withdrawal of traditional IRA distributions on this line. List only the amount of withdrawal and attach the federal Form 5329 showing the tax on premature distribution. Also, enter ten percent (10%) of the tax from the federal Form 5329, Part I and Part II, on Line 30. If you received a distribution which does not qualify for the Lump-Sum Distribution Averaging Schedule (AR1000TD), list the total distribution received in 2014. (See AR1000TD to determine if you qualify to use the averaging method.) Attach 1099-R(s).

Premature distributions are amounts you withdrew from your traditional IRA, deferred compensation, or thrift savings plans before you were either age 59 1/2 or disabled. Rollovers of premature distributions are tax exempt.

NOTE: If you filed a claim under McFadden v. Weiss or Maples v. Weiss and your basis has been fully recovered, enter the amount from Box 1 of your 1099-R(s) as the "Gross" and "Taxable Amount" on Line 17A or B.

LINE 17A. If you had income from an employment-related pension plan or a qualified traditional IRA distribution, enter the gross amount(s) from Box 1 of your 1099-R(s) in the space provided. Enter the federal taxable amount from Box 2a of your 1099-R(s) in the space provided. If Box 2a is blank, use the Simplified Method Worksheet in the federal 1040 Instruction Booklet to calculate the taxable amount of your distribution. You are entitled to a **\$6,000** exemption from the taxable amount; the balance is taxable to Arkansas. Enter the balance on Line 17A, Column A. Attach 1099-R(s).

FILING STATUS 2 (Married Filing Joint) **ONLY:** If you and your spouse both had income from a retirement plan and/or qualified traditional IRA distribution, enter the combined gross income amount from Box 1 of your 1099-R(s). Enter the combined federal taxable amount from Box 2a of your 1099-R(s). If Box 2a is blank, use the Simplified Method Worksheet in the federal 1040 Instruction Booklet to calculate the taxable amount of your distribution. Both you and your spouse are entitled to a **\$6,000** exemption from your respective taxable retirement plan income; the balance is taxable to Arkansas. Enter the balance on Line 17A. Attach 1099-R(s).

LINE 17B. FILING STATUS 4 (Married Filing Separately on the Same Return) ONLY: If your spouse had income from an employment related pension plan or a qualified traditional IRA distribution, enter the gross income from Box 1 of his or her 1099-R(s). Enter the federal taxable amount from Box 2a of his or her 1099-R(s). If Box 2a is blank, use the Simplified Method Worksheet in the federal 1040 Instruction Booklet to calculate the taxable amount of his or her distribution. Your spouse is entitled to a \$6,000 exemption from the taxable amount; the balance is taxable to Arkansas. Enter the balance on Line 17B. Attach 1099-R(s).

You are eligible for the \$6,000 exemption for retirement or disability benefits provided the distribution was from public or private employment-related retirement systems, plans, or programs. (The recipient need not be retired.) The method of funding is irrelevant. The exemption may be taken from either lump-sum or installment payments. The early withdrawal penalty may be applicable even though the exemption is granted.

If you received a traditional IRA distribution after reaching the age of fifty-nine and one-half (59 1/2), the first \$6,000 is exempt from tax. Premature distributions made on account of the participant's death or disability also qualify for the exemption. All other premature distributions or early withdrawals including, but not limited to, those taken for medical expenses, higher education expenses, or a first-time home purchase do not qualify for the exemption.

**Note:** If you made nondeductible contributions to your traditional IRA, enter taxable amount from federal Form 8606 in the space provided. Attach federal Form 8606.

**LINE 18.** If you had income from rents, royalties, estates or trusts, profits (whether received or not) from partnerships, fiduciaries, small business corporations, etc., enter the amounts as reported on your federal Schedule E. If you are filing a return for a taxable year that is not the same as the annual accounting period of your partnership or trust, report your distributive share(s) of net profits in the accounting period that ends in your taxable year. **Attach federal Schedule E.** 

Nonresident beneficiaries pay tax only on Arkansas income.

**LINE 19.** If you had farm income, enter the amount reported on your federal Schedule F. **Farm income may not be split between you and your spouse unless a partnership was legally established.** Partnership income must be reported on Form AR1050, with K-1(s) for each partner. **Attach federal Schedule F.** 

**LINE 20.** Enter **net** other income/loss and depreciation differences. **Attach Form AR-01.** Some examples of what must be reported are:

**Gambling winnings of any type, with the following exception:** Gambling winnings from Arkansas electronic games of skill are **not** included as income and the 3% tax withheld is **excluded** from Line 37.

Reimbursement of medical expenses from a previous year: if you itemized deductions in that year and it reduced your tax.

**Amounts recovered on bad debts** that you deducted in an earlier year.

Net operating loss (NOL) from an earlier year to carry forward to 2014: enter as a negative amount on Form AR-OI. Attach a statement showing how you calculated the amount of loss and the year the loss occurred. A net operating loss may be carried forward for five (5) years. (NOL carrybacks not allowed.)

**Scholarships, fellowships, and stipends:** A scholarship or fellowship is exempt from tax only if:

- 1) You were a **candidate for a degree** at an **educational institution**, **and**
- 2) The grant was a qualified scholarship or fellowship.

A qualified scholarship or fellowship is any amount you received as a scholarship or fellowship grant that was used under the terms of the grant for:

- 1) Tuition and fees required for enrollment, or
- Fees, books, supplies and equipment required for the course(s) at the educational institution. (These items must have been required of all students in that course.)

**Foreign students** who are exempt from federal taxes because of a tax treaty must file and pay tax on all income including non-qualified scholarship or fellowship income.

Stipends are taxable.

**LINE 21.** Add Lines 8 through 20 and enter total in the appropriate columns on this line. This is your **Total Income**.

## **ADJUSTMENTS**

**LINE 22.** If you are claiming an adjustment from the list below, use Form AR1000ADJ and include the total on this line. **Attach Form AR1000ADJ**.

Border city exemption

Arkansas Tax Deferred Tuition Savings Program Payments to IRA

Payments to MSA

Payments to HSA

Deduction for interest paid on student loans Contributions to Intergenerational Trust Moving expenses

Self-employed health insurance deduction KEOGH, Self-employed SEP and Simple Plans Forfeited interest penalty for premature withdrawal

Alimony/Separate Maintenance Paid Support for permanently disabled individual Organ Donor Deduction Military Reserve Expenses Reforestation Deduction

**LINE 23.** Subtract Line 22 from Line 21, **Total Income**. Enter amount on this line. This is your **Adjusted Gross Income (AGI)**.

**LINE 24.** Enter the amount(s) from Line 23, Columns A and B.

## TAX COMPUTATION

**LINE 25.** SELECT THE PROPER TAX TABLE and check the appropriate box. You will be in one of the following categories:

- 1) You qualify for the Low Income Tax Table, or
- 2) You must use the Regular Tax Table

See tax tables and qualifications for each table on pages 26-30.

If you use an exclusion for military compensation, employer sponsored pension income, or a qualified traditional IRA distribution, you do not qualify for a Low Income Tax Table. You may elect NOT TO USE the exclusion(s) to which you are entitled and use a Low Income Tax Table if you fall within the income limits.

Caution: If you qualify to use a Low Income Tax Table, enter zero (0) on Line 25, Column A. (The Standard Deduction is already built into the table.)

If you use the regular tax table, enter the larger of your itemized deductions (from Form AR3) or your Standard Deduction on Line 25.

### **Itemized Deductions:**

To compute your itemized deductions, complete Form AR3. Make sure that your total itemized deductions exceed the Standard Deduction. (For Form AR3 instructions see pages 18-19 of this booklet.)

NOTE: If you are filing Status 4 or 5 and one spouse itemizes, then both spouses must itemize. (If you are filing status 5 and your spouse itemizes on a separate return, check the appropriate box.)

## **Standard Deduction:**

The Standard Deduction for your filing status is the amount shown below. (If the amount on Line 24 is less than the Standard Deduction, enter the amount from Line 24 on Line 25.)

Filing	Standard
<u>Status</u>	<b>Deduction</b>
<b>1</b> -Single	\$2,000
2-Married Filing Joint	\$4,000
3-Head of Household	\$2,000
<b>4</b> –Married Filing Separately on Same Return	\$2,000 each
5—Married Filing Separately on Different Returns	\$2,000
<b>6</b> –Qualifying Widow(er)	\$2,000

**NOTE:** The \$2,000 Standard Deduction does not apply to taxpayer's dependent(s).

**LINE 26.** Subtract Line 25 from Line 24. This is your **Net Taxable Income**.

**LINE 27.** Using the appropriate tax table locate the tax for your income and enter here.

**LINE 28.** Add Lines 27(A) and 27(B) and enter the total.

**LINE 29.** If you received a lump-sum (total) distribution from a qualified retirement plan during 2014, you may be eligible to use the averaging method to figure some of your tax at a lower rate. Read the instructions for Form AR1000TD to determine if you are eligible to use this method. If so, complete Form AR1000TD and enter amount here. **Attach Form AR1000TD.** 

**LINE 30.** Taxpayers subject to additional tax on their federal return from a traditional IRA or employer qualified retirement plan are subject to additional tax on their state return. Enter ten percent (10%) of the federal amount from Part I of federal Form 5329. Be sure to enter total distribution(s) from Part I, Form 5329, on Line 16 or 17 of Form AR1000F/AR1000NR.

Taxpayers subject to additional tax on a distribution from a Coverdell Education Savings Account, include ten percent (10%) of the federal amount from Part II of federal Form 5329 on this line. Be sure to include the taxable amount of the Coverdell Education Savings Account distribution on Line 20 of Form AR1000F/AR1000NR (Other Income).

LINE 31. Add Lines 28 through 30 and enter the total

## TAX CREDITS

**LINE 32.** Enter the total personal tax credits from Line 7D.

LINE 33. The Child Care Credit allowed is twenty percent (20%) of the amount allowed on your federal return. A copy of federal Form 2441, "Credit for Child and Dependent Care Expenses" must be attached to your Arkansas return. (If this credit is for Approved Early Childhood Credit, see instructions for Line 41.)

LINE 34. Complete Form AR1000TC if you are eligible for any credit(s) listed below and include the total on this line. Attach Form AR1000TC.

State Political Contribution Credit Other State Tax Credit Credit for Adoption Expenses Phenylketonuria Disorder Credit Business Incentive Tax Credit(s)

LINE 35. Add Lines 32 through 34 and enter the total.

**LINE 36.** Subtract Line 35 from Line 31. This is your **Net Tax**. If Line 35 is greater than Line 31, enter zero (0).

If Total Credits on Line 35 is more than Total Tax on Line 31, the difference is not refundable.

NOTE: If your net tax is \$1,000 or more, and you failed to make a declaration of Estimated Tax (Form AR1000ES, Voucher 1), or pay withholding equal to 90% of your net tax, a penalty of ten percent (10%) will be assessed. See instructions for Lines 50A and 50B for more information.

## PRORATION

IF FILING A FULL YEAR RESIDENT RE-TURN, go to instructions for Line 37. The instructions for Line 36A through Line 36D apply only to nonresidents and part year residents.

NONRESIDENTS AND PART YEAR RESI-**DENTS ONLY**, read the following instructions to determine your correct Arkansas tax liability. Attach a complete copy of your federal return.

LINE 36A. Enter adjusted gross income from Line 23, Column C.

LINE 36B. Enter total of Columns A and B from Line 23

LINE 36C. Divide amount on Line 36A by amount on Line 36B to arrive at your Arkansas percentage of income. Enter percentage as a decimal rounded to six places.

> Example: \$2,500/\$525,000 = 0.004762 \$10,000/\$60,000 = 0.166667

LINE 36D. Multiply amount on Line 36 by decimal on Line 36C for Arkansas apportioned tax liability.

## **PAYMENTS**

LINE 37. Enter Arkansas tax withheld from your W-2(s)/1099-R(s). You have already paid this amount of tax during the year. If you have MORE THAN ONE W-2/1099-R, be sure to add the Arkansas income tax withheld from all W-2(s)/1099-R(s). Enter the total withheld.

IF YOU AND YOUR SPOUSE ARE FILING ON THE SAME RETURN, add the Arkansas state income tax withheld from all your W-2(s)/1099-R(s). Enter the combined total withheld.

If you did not receive (or lost) your W-2(s) and Arkansas tax was withheld from vour income, you should take the following steps IN THE ORDER LISTED BELOW:

- 1) Ask your employer for copies of your W-2(s). If you cannot obtain them from your employer you should
- **Contact the Social Security** Administration at (800) 772-1213. Only if you cannot obtain your W-2(s) from your employer or SSA you may
- Complete federal Form 4852 and attach a copy of your final pay stub to support your amounts.

CAUTION: You WILL NOT receive credit for tax withheld or receive a tax refund. unless you attach CORRECT AND LEGIBLE W-2(s) or other approved documentation to your tax return.

DO NOT include FICA, federal income tax, tax paid to another state or 3% tax withheld from winnings on electronic games of skill. Gambling winnings from Arkansas electronic games of skill are not included as income and the 3% tax withheld is excluded from Line 37.

DO NOT correct a W-2 yourself. Your employer must issue you a corrected W-2.

**LINE 38.** If you made an estimated declaration and paid estimated tax payments on 2014 income OTHER THAN wages, salaries, tips, etc., write the total paid in this space. The only amount to enter here is total payments you made on a 2014 Declaration of Estimated Income Tax (includes January 15, 2015 installment and/or credit brought forward from 2013 tax return).

DO NOT include PENALTIES OR INTEREST as part of the amount paid.

If you and your spouse filed a JOINT declaration and you and your spouse choose to file your tax returns on separate forms this year, payments made under the joint declaration of estimate will be credited to the primary filer.

If you are filing prior year tax returns past the due date of the tax return, the refund/ overpayment from those tax returns cannot be carried forward as estimated tax.

**LINE 39.** If you filed an Arkansas extension request and paid tax with your request, enter the amount paid.

LINE 40. PREVIOUS PAYMENTS: This line is for amended returns only. Enter the total of any previous payment(s) made with your original return and/or billing notices and amended return(s).

**LINE 41.** Enter the **APPROVED** early childhood credit (20% of the federal child care credit). This is for individuals with a dependent child placed in an APPROVED child care facility while the parent or guardian worked or pursued employment. (Facility must be approved by the Arkansas Department of Education as having an appropriate early childhood program as defined by Arkansas law) Enter the certification number and attach federal Form 2441 and Certification Form AR1000EC. Contact your child care facility for Form AR1000EC.

**LINE 42.** Add the amounts on Lines 37,38,39,40 and 41. This is your TOTAL PAYMENTS.

**LINE 43. PREVIOUS REFUND:** This line is for amended returns only. Enter the total of any previous refund(s) from your original return and amended return(s).

**LINE 44.** Subtract Line 43 from Line 42. This is your **ADJUSTED TOTAL PAYMENTS.** 

## **REFUND OR TAX DUE**

**LINE 45.** If Line 44 is more than Line 36 on Form AR1000F or Line 36D on Form AR1000NR, you overpaid your tax. Write the difference here. If you want a refund only, skip Lines 46 and 47 and enter the amount of your refund on Line 48.

**LINE 46.** You can apply part or all of the tax you OVERPAID in 2014 to your tax in 2015. Enter the amount you would like to have carried forward. The overpayment will be applied directly to your 2015 estimated account. If you wish to apply only part of Line 45 to pay 2015 tax, you will be issued a refund for the balance of your overpayment.

NOTE: The amount you carry over to pay 2015 taxes will only be credited to the primary filer. It cannot be divided between the primary filer and spouse.

**LINE 47.** If you wish to contribute a portion or all of your overpayment to one or more of the programs listed below, complete Schedule AR1000-CO and enter total amount of your donation. **Attach Schedule AR1000-CO after Form AR1000F/AR1000NR.** 

Area Agencies on Aging Program
Arkansas Disaster Relief Program
Arkansas Schools for the Blind and Deaf
Arkansas Tax Deferred Tuition Savings Program
Baby Sharon's Children's Catastrophic Illness Program
Military Family Relief Program
Newborn Umbilical Cord Blood Initiative
Organ Donor Awareness Education Program
U.S. Olympic Committee Program

**LINE 48.** Subtract Lines 46 and 47 from Line 45. This is the amount of your **REFUND.** 

**Get your refund faster with direct deposit.** For direct deposit to your checking or savings account, check the box on line 48, then fill out Form ARDD and attach it as the third page of your return. Check your form carefully, since any error could prevent your bank from accepting your direct deposit. (If your refund cannot be direct deposited for any reason, you will receive a paper check.) See Form ARDD for additional information. Direct deposit is not available for amended returns.

The Director is allowed 90 days from the return due date or the date the return was filed, whichever occurs later, to refund an overpayment of tax without interest (Act 262 of 2005).

## **SET OFF REFUNDS**

If you, your spouse, or former spouse owes a debt to one of the agencies below, all or part of your refund is subject to being withheld to satisfy the debt. You will receive a letter advising which agency has claimed your refund.

Any housing authority
Arkansas circuit, county, district, or city courts
AR colleges, universities, and technical institutes
Arkansas Public Defender Commission
Arkansas Real Estate Commission
County tax collectors or treasurers
Department of Finance and Administration
Department of Health
Department of Higher Education
Department of Human Services
Employee Benefits Division of DFA
Internal Revenue Service
Office of Child Support Enforcement
Office of Personnel Management of DFA

It is the agency's responsibility to refund any set off amount paid to the agency in error.

If you owe a debt for Arkansas income tax, your federal refund may be captured to satisfy your state income tax debt.

## **NOTICE TO MARRIED TAXPAYERS:**

If only one of the married taxpayers owes the debt, the taxpayer who is not liable can avoid having his/her refund applied to the debt if both taxpayers file Status 5, Married Filing Separately on Different Returns.

**LINE 49.** If Line 36 of Form AR1000F or Line 36D of Form AR1000NR is more than Line 44, you owe additional tax. Subtract Line 44 from Line 36 of Form AR1000F or Line 36D of Form AR1000NR. Enter amount here. This is the **TAX YOU OWE**.

**LINE 50A and 50B. UNDERESTIMATE PENALTY:** If required enter the exception number from Part 3 of the AR2210, or the computed penalty from Line 18 of AR2210 in the appropriate box. **If you completed AR2210A**, enter "6" in box 50A. Enter amount from Line 46 of AR2210A in box 50B.

Form AR2210 or AR2210A must be attached and the exception number entered in box 50A to claim any exclusion from the Underestimate Penalty.

**LINE 50C.** Add Lines 49 and 50B. Enter total on this line.

**LINE 51.** Enter the total amount from Form AR4, Part III in the space provided.

Your tax return will not be legal and cannot be processed unless you SIGN IT.

Write in the DATE. If you and your spouse are filing a joint tax return or filing separately on the same return, both of you must sign it.

If someone else prepares your return, that person must sign and complete the Paid Preparer section. If you prepare your own return, **DO NOT** use this section.

## **PAYMENT INFORMATION**

Complete Form AR1000V (available at www.arkansas.gov/incometax) and attach a check or money order to your return. Write the tax year and your Social Security Number or account number on the check or money order, and make your check payable in U.S. Dollars to the Department of Finance and Administration. Mail on or before April 15, 2015. If the payment is for an amended return, mark the box yes on Form AR1000V for "Is Payment for an Amended Return".

Credit card payments may be made by calling **1-800-2PAY-TAX**<sup>SM</sup> (1-800-272-9829), or by visiting **www.officialpayments.com** and clicking on the "Payment Center" link.

Credit card payments will be processed by Official Payments Corporation, a private credit card payment services provider. A convenience fee will be charged to your credit card for the use of this service. **The State of Arkansas does not receive this fee.** You will be informed of the exact amount of the fee before you complete your transaction. After you complete your transaction you will be given a confirmation number to keep with your records.

**NOTE:** Do not send currency or coin by mail.



## **PENALTIES & INTEREST**

You must mail your tax return by April 15, 2015. Any return not postmarked by April 15, 2015 (unless you have an extension) will be delinquent. A penalty of one percent (1%) per month for failure to pay and five percent (5%) per month for failure to file, up to a maximum of thirty-five percent (35%), will be assessed on the amount of tax due on an original return. Interest of ten percent (10%) per year will also be assessed on any additional tax due, calculated from the original due date to the date you paid the tax due on an original or amended return.

An extension to file is not an extension to pay. If you have not paid the amount due by the original due date you will be subject to a failure to pay penalty of one percent (1%) per month of the unpaid balance.

In addition to any other penalties assessed, a penalty of **\$500** will be assessed, if any taxpayer files what purports to be a return, but the return does not contain information on which the correctness of the return may be judged, and such conduct is due to a position which is frivolous or an effort to delay or impede the administration of any State law.

## INSTRUCTIONS FOR ITEMIZED DEDUCTIONS (FORM AR3)

## **MEDICAL AND DENTAL EXPENSES**

List only amounts you paid and for which you were not reimbursed.

**LINE 1.** Enter total medical and dental expenses, less reimbursements from insurance or other sources. See chart on Page 19 for examples of deductible and nondeductible expenses.

**LINE 2.** Enter total amount from Form AR1000F/AR1000NR, Lines 24A and 24B.

**LINE 3A.** If you and your spouse were under the age of 65 at the end of 2014, multiply Line 2 by **10%** (.10). Otherwise enter zero (0).

**LINE 3B.** If either you or your spouse were age 65 or over at the end of 2014, multiply Line 2 by **7.5%** (.075). Otherwise enter zero (0)

LINE 4. Subtract Lines 3A and 3B from Line 1.

## **TAXES**

**LINE 5.** You may deduct real estate taxes you paid on property you own that was not used for business. Do not include any special assessments or levy taxes.

Some taxes you **cannot** deduct are:

Arkansas income taxes
Car tags
Cigarette and beverage taxes
Dog licenses
Estate taxes
Federal income taxes
Federal Social Security taxes
Hunting and fishing licenses
Improvement taxes
Sales taxes

LINE 6. You may deduct on this line:

City income taxes
Mississippi gambling taxes
Personal property taxes
Taxes paid to a foreign country on income
taxed on this return

LINE 7. Add the amounts on Lines 5 and 6.

## **INTEREST EXPENSE**

**LINE 8.** You may deduct the home mortgage interest paid to a bank or other financial institution.

The deduction is generally limited to interest attributable to a debt for not more than the cost of the principal, and/or second residence, plus improvements.

**LINE 9.** Deduct home mortgage interest paid to an individual on this line, and list that person's name and address.

**LINE 10.** Enter the amount of deductible points paid on this line. Deductible points are those that:

- Are incurred in the purchase or improvement of the taxpayer's principal residence; and
- Reflect an established business practice of charging points in the geographical area where the loan is made; and
- Do not exceed the number of points generally charged for the type of transaction. (Points paid in refinancing a mortgage must be amortized over the life of the loan.)

NOTE: In order to deduct the full amount of the points paid, payment of the points must be made from separate funds brought to the loan closing.

**LINE 11.** Enter deductible investment interest. The deduction is limited to the amount of investment income. Interest that is disallowed because of the limitation can be carried forward to the next year and deducted to the extent of the limitation in the carryover year. **Attach federal Form 4952.** 

**LINE 12.** Add Lines 8, 9, 10, and 11.

## CONTRIBUTIONS

**LINE 13.** Enter the total contributions you made by cash or check. If you gave \$3,000 or more to any one organization, list the donee and amount given. If you have non-cash contributions of \$500 or more, attach federal Form 8283.

**LINE 14.** In addition to other contributions, a deduction is allowed for the donated value of artistic, literary, and musical creations **if the following qualifications are met:** 

- The taxpayer making the donation derived at least **fifty percent (50%)** of his/her current or prior year income from an art related profession:
- The fair market value of the art work has been verified by an approved independent appraiser, and a copy of the appraisal is attached;

- The artwork was donated to a museum, art gallery, or nonprofit charitable organization qualified under Internal Revenue Code § 501(C)(3) and located in the State of Arkansas; and
- The deduction for donated art work does not exceed **fifteen percent (15%)** of the donor's gross income in the calendar year of donation.

LINE 15. List other deductible contributions:

- Unreimbursed amounts spent to maintain an elementary or high school student (other than a dependent or relative) in a taxpayer's home under a program sponsored by a charitable organization.
- A gift of property to a non-profit organization.
   Attach a description of the property, date of gift, and method of valuation. For each gift in excess of \$500, list any conditions attached to the gift, manner of acquisition, and cost or basis if owned by you for less than five (5) years.

**NOTE:** Payments to private academies or other schools for the education of dependents are not deductible as contributions.

**LINE 16.** If you made contributions in excess of **fifty percent (50%)** of your adjusted gross income, you may carry the excess deduction over for a period of five (5) years.

If you are deducting an excess contribution from a previous year, enter the amount and year of the original contribution.

LINE 17. Add lines 13, 14, 15, and 16.

## **CASUALTY AND THEFT LOSSES**

LINE 18. The method of computing casualty or theft losses is the same as the federal method with the \$100 exclusion. The amount of each loss must exceed ten percent (10%) of your adjusted gross income. Attach federal Form 4684 and provide necessary supporting documents.

If you have a Disaster Loss in 2015 on property in a federal disaster area, you may elect to deduct the loss as an itemized deduction in 2014. If you elect to report the loss on your 2014 return, you cannot report the loss on your 2015 return.

A disaster loss is the only loss which may be carried back. You may amend your 2013 return to report a disaster loss incurred in 2014. If you elect to amend your 2013 return, you cannot report the loss on your 2014 return. If loss in federal disaster area, list location on Line 18.

LINE 19. Enter your Post-Secondary Education Tuition Deduction and attach Form AR1075(s).

## MISCELLANEOUS DEDUCTIONS SUBJECT TO THE 2% AGI LIMITATION

**LINE 20.** Enter unreimbursed employee business expenses. Arkansas recognizes the federal mileage allowance for computing business travel expenses. **Attach federal Form 2106.** 

LINE 21. Other deductions include:

Union or professional dues
Tax return preparation fees
Expenses for safety equipment
Expenses of entertaining customers
Tools and supplies
Fees paid to employment agencies

## Attach supporting schedule or statement.

**LINE 22.** Add Lines 20 and 21.

**LINE 23.** Enter combined amount from Form AR1000F/AR1000NR, Lines 24A and 24B.

LINE 24. Multiply Line 23 by 2% (.02).

**LINE 25.** Subtract Line 24 from Line 22. This is your total allowable miscellaneous deductions.

## OTHER MISCELLANEOUS DEDUCTIONS

LINE 26. Volunteer firefighters may deduct unreimbursed expenses of firefighting equipment required by the volunteer fire department and/or loss of value of personal property damaged or destroyed during volunteer firefighting activities. To qualify, you must have received less than \$5,000 total compensation for the taxable year from the volunteer fire department you served. This deduction may not exceed \$1,000 per volunteer firefighter.

LINE 27. Enter your other miscellaneous deductions not subject to the 2% AGI limit. Attach detailed schedule of each deduction.

LINE 28. Add Lines 26 and 27.

LINE 29. Add Lines 4,7,12,17,18,19, 25 and 28.

## PRORATED ITEMIZED DEDUCTIONS

**LINE 30.** If you are married filing separately, Status 4 or 5, you must prorate your itemized deductions between spouses. Enter your AGI from Line 24, Column A and your spouse's AGI from Line 24, Column B of Form AR1000F/AR1000NR.

LINE 31. Add Lines 30A and 30B.

**LINE 32.** Divide Line 30A by Line 31 and enter the percentage here. **Round to the nearest whole percent.** 

**LINE 33.** Multiply the total itemized deductions reported on Line 29 by your percentage on Line 32. Enter result here and on Form AR1000F/AR1000NR, Line 25, Column A.

**LINE 34.** Subtract Line 33 from Line 29. Enter result here and on Form AR1000F/AR1000NR, Line 25, Column B. If you and your spouse are using Filing Status 5, this is the amount of the total itemized deductions your spouse is allowed to claim on his/her tax return.

## Deductible vs. Non-deductible Medical Expenses

The chart below lists specific types of expenses and whether or not a deduction for the expense is permitted.

## **Deductible**

Alcoholism, treatment of

Ambulance hire

Attendant to accompany blind

or deaf student

Chiropractor

Contact lenses

Contraceptives, prescription

Dental fees

Drug addiction, recovery from

Drugs, prescription

Eye examinations and glasses

Hearing aids

Insulin

Laser eye surgery

Long-term care expenses

Orthopedic shoes

Psychiatric care

**Psychologist** 

Smoking, program to stop

Wheelchair

X-rays

## **Non-deductible**

Anticipated medical expenses

Baby-sitting expenses to enable

parent to see doctor

Cosmetic surgery, unnecessary

Diaper service

Ear piercing

Electrolysis

Funeral expenses

Gravestone

Hair transplants, surgical

Health club dues

Hygienic supplies

Insurance premiums-loss of income

Insurance premiums-loss of limb

Marriage counseling

Maternity clothes

Spiritual guidance

**Tattoos** 

Teeth, whitening

Toilet articles

Trips, general health improvement

## STUDENT LOAN INTEREST WORKSHEET 1. Enter the total interest you paid in 2014 on qualified student loans

1.	Enter the total interest you paid in 2014 on qualified student loans1				
2.	Enter the smaller of Line 1 above or \$2,5002				
3.	Enter the amount(s) from For	rm AR1000F/AR1000N	NR, Line(s) 21A and 21B	3_	
4.	Enter total adjustments from (Do not include the deduction	Form AR1000F/AR10 n for interest paid on s	00NR, Line(s) 22A and 22E tudent loans, Line 6, AR10	3. 00ADJ.)4_	
5.	Modified AGI. Subtract Line 4	4 from Line 3		5_	
			ing Status 1, 3, or 6 <b>or</b> \$16 <b>ERE.</b> You <b>cannot</b> take th		
6.	Enter: \$65,000 if filing Status	1, 3, or 6; \$130,000 if	f filing Status 2 or 4	6_	
7.	Subtract Line 6 from Line 5.  If zero or less, enter -0- he	ere and on Line 9, ski	p Line 8, and go to Line 10	7_	
8.	Divide Line 7 by \$15,000 (\$3 Enter result as a decimal (rou	0,000 if filing status 2 unded to at least three	or 4). places)	8_	
9.	Multiply Line 2 by Line 8			9_	
10.	Allowable Deduction: Subtraction Enter result here and on Form	ct Line 9 from Line 2. m AR1000ADJ, Line 6		10_	
FIL	LING STATUS 4 ONLY	7	W		0
11.	Enter the total interest for each up to the combined amount of	ch spouse on Line 1	<b>You</b> 11A		Spouse
12.	Total amount paid from Line	1	12		
13.	Divide Line 11A by Line 12. Enter result as a decimal (rou	unded to at least three	places) 13		
14.	Multiply Line 10 by the amou Enter here and on AR1000AI	nt on Line 13. DJ, Line 6, Column A.	14		
15.	Subtract Line 14 from Line 10	0. Enter here and on <i>i</i>	AR1000ADJ, Line 6, Colum	nn B15 _	

## **IRA PHASE OUT CHART**

IF YOUR FILING	YOUR ALLOWABLE TRADITIONAL IRA DEDUCTION		
STATUS IS:	Phases out when Arkansas AGI exceeds:	Will be zero when Arkansas AGI is:	
Single, Head of Household	\$60,000	\$70,000	
Married Filing on Same Return (Status 2 or 4), or Qualifying Widow(er)	\$96,000	\$116,000	
Married Filing on Separate Returns (Status 5)	\$0	\$10,000	
Nonactive Spouse (Income Computed Jointly)	\$181,000	\$191,000	

If your Arkansas AGI is within one of the above phaseout ranges, see IRS Publication 590 to figure your allowable IRA deduction.

## SELF-EMPLOYED HEALTH INSURANCE DEDUCTION WORKSHEET

١.	Enter the amount you paid in 2014 for health insurance for you, your spouse, and your dependents 1
2.	Enter your net profit and any other earned income* from the business under which the
	insurance plan was established, less any deductions on <b>Form AR1000ADJ, Line 10</b> 2
3.	Enter the smaller of Line 1 or Line 2 here and on <b>Form AR1000ADJ, Line 9</b> .  (Do not include this amount in figuring your medical expense deduction on the Itemized Deduction Schedule.) 3
	(Do not include this amount in righting your medical expense deduction on the itemized Deduction Schedule.)

## **MILEAGE AND DEPLETION ALLOWANCES**



## Mileage Allowance

Business	56 cents/mile
Charitable	14 cents/mile
Medical/Moving	23.5 cents/mile
Mail Carrier (rural)	Reimbursement received



## **Depletion Allowance**

Depletion (gas and oil)......Same as federal (15% for most gas and oil production)

## **DEPRECIATION INFORMATION**

## **Section 179 Facts**

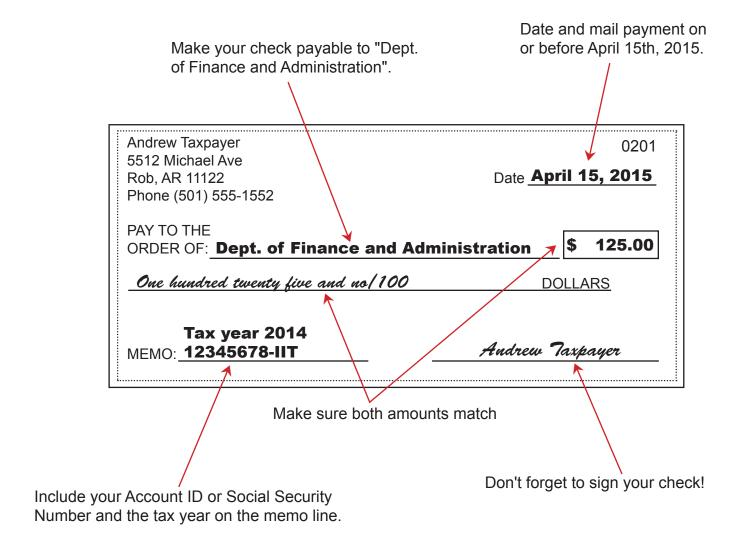
Arkansas adopted IRC §179 as in effect on January 1, 2009, allowing greater dollar limits and phase out thresholds.

- ➤ Deduction Limit \$25,000
- Cost of qualifying property limit \$200,000
- No deduction allowed above \$225,000
- ➤ More than one property placed in service limit \$25,000 deduction per taxpayer per year
- Any cost not deducted in one year may be carried forward to next year
- Deduction may not be used to reduce taxable income below zero

Note: Arkansas has not yet adopted the most recent federal changes.

<sup>\*</sup>Earned income includes net earnings and gains from the sale, transfer, or licensing of property you created. It does not include capital gain income. If you were more than a 2% shareholder in an S corporation, earned income is your wages from that corporation.

## **HOW TO FILL OUT YOUR CHECK**



## **PRESERVATION OF TAX RECORDS**

A taxpayer who files an Arkansas income tax return is required to retain records to prove the accuracy of that return. The records must be retained for at least six (6) years (unless otherwise provided by law) and are subject to examination by the Director at any reasonable time during that period.

When a taxpayer fails to preserve and maintain the required records, the director may make an estimated assessment based upon any available information as to the amount of tax due by the taxpayer. Per ACA 26-18-506, the burden of proof of refuting this estimated assessment is upon the taxpayer.

## IF THE IRS AUDITS YOU

If the Internal Revenue Service examines your return for any tax year and changes your net taxable income, you must report the changes to the Arkansas Department of Finance and Administration within **ninety (90) days** from the receipt of the notice and demand for payment from the Internal Revenue Service.

File an amended return using Arkansas Form AR1000F/AR1000NR (or Form AR1000A/AR1000ANR for tax years 2009 and prior) to report changes to your state return for the year(s) in question. **Attach a copy of the federal changes.** 

If you fail to notify this Department within ninety (90) days and do not file the required amended return, the statute of limitations will remain open for eight (8) years on the year(s) in question. Additional interest will be calculated on any tax you owe the State of Arkansas.

## **INFORMATION EXCHANGE PROGRAMS WITH THE IRS**

Under authorization of Internal Revenue Code Section 6103(D) the State of Arkansas participates in several information exchange programs with the Internal Revenue Service:

## • CP2000:

The IRS matches income reported on a taxpayer's federal income tax return with documents (W-2s, 1099s, etc.) provided to the IRS by the payer to determine whether income was omitted from the taxpayer's return. If unreported income is discovered, the IRS assesses additional federal tax on the omitted income then notifies the State of Arkansas. The taxpayer's state tax return is then reviewed for unreported income. (Some examples of commonly omitted income include wages, pensions, and cancellation of debt.)

## Revenue Agent Reports "RARs":

When the IRS adjusts a taxpayer's federal income tax return as the result of an audit, details are provided to the State of Arkansas. The taxpayer's state tax return is then reviewed and adjusted if appropriate. (Some examples of RAR adjustments include disallowance of deductions, expenses, or dependents and assessment of early withdrawal penalties.)

## Non-filer Identification:

The IRS provides the Arkansas Department of Finance and Administration with a list of taxpayers who filed federal returns using Arkansas addresses. This information is then compared with Arkansas income tax records to identify individuals who filed federal returns using Arkansas addresses but did not file Arkansas returns. Letters are sent inquiring whether the taxpayer is required to file. The taxpayer should file the return in question or provide documentation why he/she is not required to file. If a sufficient response is not received, state tax is assessed using amounts reported on the taxpayer's federal return, and the taxpayer is mailed a Notice of Tax Adjustment.

## **IDENTITY THEFT**

In recent years identity theft associated with income tax returns has become an increasingly severe problem. Sometimes thieves steal a taxpayer's Social Security Number and other private information then use this information to file tax returns and receive refunds that were not due to them.

If you believe your identity may have been used to file an Arkansas state tax return, these are the steps we suggest you take:

- ➤ Contact us at (501) 682-1100 to report that your identity may have been stolen.
  - Request a hold on your account to stop all fraudulent refunds.
- ➤ Contact the IRS Identity Protection Specialized Unit at **(800) 908-4490** and inform them that your identity was stolen and may have been used to file a fraudulent tax return.
  - You should complete IRS Form 14039, an identity theft affidavit, to support your claim.
- Send a copy of the stamped IRS identity theft affidavit form to:

Arkansas Individual Income Tax PO Box 3628 Little Rock, AR 72203-3628

- ➤ Contact the credit bureaus to ensure there have not been any other thefts related to your identity, and ask to have a fraud alert put on your credit report. The numbers to the credit bureaus are listed below:
  - Equifax (800) 525-6285
  - Experian (888) 397-3742
  - Trans-Union (800) 680-7289



## TAXPAYER BILL OF RIGHTS

You have the right to a full explanation of all actions by any agent of the Director of the Department of Finance and Administration both during an audit and during collection activities.

- All tax information contained in the records and files of the Director of the Department of Finance and Administration (hereinafter "Director")
  pertaining to you or your business is confidential subject to exceptions in Ark. Code Ann. §§ 26-18-303.
- You may represent yourself in any proceeding or interview before the Director or you may be represented by anyone whom you authorize in writing to be your representative.
- You have the right to consult with a lawyer, accountant, or other representative at any time during an interview with an agent of the Director. The Director shall suspend the interview to allow you to consult with your representative.
- You may record any interview with the Director or his agent at your own expense. You should let the Director or his agent know in advance of
  your intention to record the interview. The Director may likewise record an interview, and a copy may be obtained within a reasonable time at
  your expense.
- You may request an administrative review of any proposed assessment of tax. You must request this review within 60 days of your receipt of a
  proposed assessment. The administrative review may be based on an in-person hearing, a telephone hearing, or consideration of written documents. If you do not request an administrative hearing, you may still pursue your judicial remedies by filing an action in the circuit court.
- If you receive an unfavorable decision from your administrative review, then you may request a review of the decision by the Director. This request must be received by the Director within 20 days of the mailing of the hearing decision. If you receive an unfavorable decision from the Director on any issue, you may pursue judicial remedies as discussed below.
- After the issuance of the final assessment and demand for payment, you may appeal the tax assessment to circuit court, regardless of whether you protested the assessment and requested an administrative review. To pursue your appeal of a tax assessment to circuit court you must either: (a) pay the entire amount of tax due for any taxable period(s) covered by the final assessment within one year of the date of the final assessment or (b) file a bond for double the amount of the tax deficiency within 30 days of the issuance of the final assessment. You must file your lawsuit within one year from the date of paying or within 30 days of filing a bond. Within 30 days of the final assessment, the Revenue Division may proceed with collection activities, including the filing of a lien, for any tax, penalty, or interest that is unpaid or not covered by a bond.
- A taxpayer may file an amended return or a verified claim for credit or refund of an overpayment of any state tax within three years from the date
  the return was filed or two years from the date the tax was paid, whichever is later. Any amended return or claim for refund should be filed with
  the office of the Revenue Division which administers the type of tax in question.
- If the Director disallows the refund claim either in whole or in part, the Director will issue a Notice of Claim Denial. You may request an administrative review of the Notice of Claim Denial. This request must be made within 60 days of your receipt of the proposed notice. If you receive an unfavorable decision from your administrative review, you may request a review of the decision by the Director. This request must be made within 20 days of the mailing of the administrative decision.
- Following an administrative hearing and corresponding review, the taxpayer may seek judicial relief from the Notice of Claim Denial by appealing
  the decision to circuit court. Judicial review is available whether or not you requested an administrative review. To pursue your appeal to circuit
  court, you must file suit within one year of the date of the mailing of the notice of denial of refund claim, the final determination of the hearing
  officer, or revision decision of the Director, whichever is later. If the Director fails to issue a written decision in response to the refund claim within
  six months of the date a claim for refund is filed, the taxpayer may then file suit to recover the amount claimed.
- Any taxpayer who wishes to file a complaint regarding any activity concerning the administration or collection of any state tax by the Revenue Division should make the complaint in writing to:

ASSISTANT COMMISSIONER FOR POLICY AND LEGAL

Mailing Address: LEDBETTER BUILDING, ROOM 2440 P.O. BOX 1272 LITTLE ROCK, AR 72203-1272

Overnight Mailing Address: LEDBETTER BUILDING, ROOM 2440 1816 W. 7TH ST. LITTLE ROCK, AR 72201

Email Address: John.Theis@dfa.arkansas.gov

- In administering the state tax laws, the Director is authorized by law to make an examination or investigation of the business, books, and records
  of the taxpayer. If the Director determines that an additional amount of tax is due, then a proposed assessment shall be issued to the taxpayer.
  The taxpayer may seek relief from the proposed assessment as outlined above. If the taxpayer fails to preserve and maintain records suitable
  to determine the amount of tax due or to prove accuracy of any return, the Director may make an estimated assessment based upon the best
  information available as to the amount of tax due by the taxpayer.
- The Director may issue a jeopardy assessment against any taxpayer (1) whose tax liability exceeds any bond on file indemnifying the state for the payment of a state tax, (2) who intends to leave the state, remove his property, or conceal himself or his property, (3) who intends to discontinue his business without making adequate provisions for payment of state taxes or, (4) who does any other act tending to prejudice or jeopardize the Director's ability to compute, assess, or collect any state tax. Any taxpayer seeking relief from a jeopardy assessment must request an administrative hearing within five days from the receipt of the notice of jeopardy assessment.
- When collecting any state tax due from a taxpayer, the Director is authorized to file a Certificate of Indebtedness (state tax lien) with the circuit clerk of any county of this state certifying that the person named therein is indebted to the state for the amount of tax due as established by the Director. The Certificate of Indebtedness shall have the same force and effect as the entry of a judgment rendered by a circuit court and shall constitute a lien upon the title of any real and personal property of the taxpayer in the county where the Certificate of Indebtedness is recorded.
- After the filing of the Certificate of Indebtedness, the Director may take all steps authorized by law for the collection of the tax, including the issuance of a writ of execution, garnishment, and cancellation of any state tax permits or registrations.
- Any court costs or sheriff's fees which result from the Director's attempt to collect delinquent taxes shall be collected from the taxpayer in addition
  to the tax, interest, and penalties included in the Certificate of Indebtedness.

## 2014 Low Income Tax Tables

## **QUALIFICATIONS:**

- Your total income from all sources (regardless of whether the income is taxable to Arkansas) must fall within the limits of the appropriate table based on your filing status.
- Married couples must file a joint return (Filing Status 2) to qualify to use these tables.
- If you use an exemption for military compensation or employment related pension income, you do not qualify.
- If you itemize your deductions, you must use the Regular Tax Table.
- Find your Adjusted Gross Income from Line 24, AR1000F/AR1000NR, in the appropriate table below. Your tax is to the right of this amount. Enter the tax on Line 27, AR1000F/AR1000NR.

Single	
(FILING STATUS 1)	

IF YOUR A	YOUR					
FROM	FROM TO					
0	11,591	0				
11,592	11,600	36				
11,601	11,700	44				
11,701	11,800	51				
11,801	11,900	59				
11,901	12,000	66				
12,001	12,100	74				
12,101	12,200	81				
12,201	12,300	89				
12,301	12,400	96				
12,401	12,500	104				
12,501	12,600	111				
12,601	12,700	119				
12,701	12,800	126				
12,801	12,900	134				
12,901	13,000	141				
13,001	13,100	149				
13,101	13,200	156				
13,201	13,300	164				
13,301	13,400	171				
13,401	13,500	179				
13,501	13,600	186				
13,601	13,700	194				
13,701	13,800	201				
13,801	13,900	209				
13,901	14,000	216				
14,001	14,100	224				
14,101	14,200	231				
14,201	14,300	239				
14,301	14,400	246				
14,401	14,500	254				
14,501	14,600	261				
14,601	14,700	269				
14,701	14,800	278				
14,801	14,900	286				
14,901	15,000	295				
15,001	15,100	303				
15,101	15,200	312				

\*Above \$15,200 use Standard or Itemized Deductions and Regular Tax Table

(Rev 10/13/14)

## **Head of** Household/Qualifying Widow(er) with 1 or No **Dependents**

(FILING STATUS 3 or 6)					
IF YOUR GROSS	YOUR				
FROM	то	TAX IS			
0 16,480 16,501 16,601 16,701 16,801 16,901 17,001 17,101 17,201 17,301 17,401 17,501 17,601 17,701 17,801 17,701 18,001 18,101 18,201 18,301 18,401 18,201 18,301 18,401 18,501 18,901 19,001 19,101 19,201 19,301 19,401 19,501 19,501 19,501 19,501 19,501 19,501 19,501 19,501 19,601 19,701 19,801 19,001 20,401 20,501 20,501 20,501 20,501 20,501 20,501 20,501 20,501 20,501 20,501 20,501 20,501 20,501 20,501 20,501 20,501 20,501 20,501 20,501 20,501 20,501 20,501 20,501 20,501 20,501 20,501 20,501 20,501 20,501 20,501 20,501 20,501 20,501 20,501 20,501 20,501 20,501 20,501 20,501 20,501 20,501 20,501 20,501 20,501 20,501 20,501 20,501 20,501 20,501 20,501 20,501 20,501 20,501 20,501 20,501 20,501 20,501 20,501 20,501 20,501 20,501 20,501 20,501 20,501 20,501 20,501 20,501 20,501 20,501 20,501 20,501 20,501 20,501 20,501 20,501 20,501 20,501 20,501 20,501 20,501 20,501 20,501 20,501 20,501 20,501 20,501 20,501 20,501 20,501 20,501 20,501 20,501 20,501 20,501 21,501 21,501 21,501 21,501 21,501 21,501 21,501 21,501 21,501 21,501 21,501 21,501 21,501 21,501 21,501 21,501 21,501 21,501 21,501 21,501 21,501 21,501 21,501 21,501 21,501 21,501 21,501 21,501 21,501 21,501 21,501 21,501 21,501 21,501 21,501 21,501 21,501 21,501 21,501 21,501 21,501 21,501 21,501 21,501 21,501 21,501 21,501 21,501 21,501 21,501 21,501 21,501 21,501 21,501 21,501 21,501 21,501 21,501 21,501 21,501 21,501 21,501 21,501 21,501 21,501 21,501 21,501 21,501 21,501 21,501 21,501 21,501 21,501 21,501 21,501 21,501 21,501 21,501 21,501 21,501 21,501 21,501 21,501 21,501 21,501 21,501 21,501 21,501 21,501 21,501 21,501 21,501 21,501 21,501 21,501 21,501 21,501 21,501 21,501 21,501 21,501 21,501 21,501 21,501 21,501 21,501 21,501 21,501 21,501 21,501 21,501 21,501 21,501 21,501 21,501 21,501 21,501 21,501 21,501 21,501 21,501 21,501 21,501 21,501 21,501 21,501 21,501 21,501 21,501 21,501 21,501 21,501 21,501 21,501 21,501 21,501 21,501 21,501 21,501 21,501 21,501 21,501 21,501 21,501 21,501 21,501 21,501 21,501 21,501 21,501 21,501 21,501 21,501 21,501	16,479 16,500 16,600 16,700 16,800 16,900 17,000 17,100 17,200 17,300 17,400 17,500 17,600 17,700 17,800 17,900 18,000 18,100 18,200 18,300 18,400 18,500 18,600 18,700 18,800 18,900 19,100 19,200 19,300 19,100 19,200 19,300 19,400 19,500 19,500 19,600 19,700 19,800 19,700 19,800 19,900 20,100 20,200 20,300 20,400 20,500 20,400 20,500 20,600 20,700 20,500 20,600 20,700 20,500 20,600 20,700 20,500 20,600 20,700 20,800 21,100 21,200 21,300 21,400	0 74 85 95 106 116 127 137 148 158 169 179 190 200 211 221 232 242 253 263 274 284 295 305 316 326 337 347 358 368 379 389 400 410 421 431 442 452 463 473 484 494 505 515 526 536 547 557 568 578 589			

\*Above \$21,400, use Standard or Itemized Deductions and Regular Tax Table

## Head of Household/Qualifying Widow(er) with 2 or More **Dependents**

(FILING STATUS 3 or 6)

IF YOUR A	<b>V</b>	
FROM	то	YOUR TAX IS
0	19,644	0
19,645	19,700	103
19,701	19,800	117
19,801	19,900	130
19,901	20,000	144
20,001	20,100	157
20,101	20,200	171
20,201	20,300	184
20,301	20,400	198
20,401	20,500	211
20,501	20,600	225
20,601	20,700	238
20,701	20,800	252
20,801	20,900	265
20,901	21,000	279
21,001	21,100	292
21,101	21,200	306
21,201	21,300	319
21,301	21,400	333
21,401	21,500	346
21,501	21,600	360
21,601	21,700	373
21,701	21,800	387
21,801	21,900	400
21,901	22,000	414
22,001	22,100	427
22,101	22,200	441
22,201	22,300	454
22,301	22,400	468
22,401	22,500	481
22,501	22,600	495
22,601	22,700	508
22,701	22,800	522
22,801	22,900	535
22,901	23,000	549
23,001	23,100	563
23,101	23,200	578
23,201	23,300	593
23,301	23,400	608
23,401	23,500	623
23,501	23,600	638
23,601	23,700	653
23,701	23,800	668
23,801	23,900	683
23,901	24,000	698
24,001	24,100	713
24,101	24,200	728
		dard or Itemized

Deductions and Regular Tax Table

## **2014 Low Income Tax Tables**

## **QUALIFICATIONS:**

- 1. Your total income from all sources (regardless of whether the income is taxable to Arkansas) must fall within the limits of the appropriate table based on your filing status.
- 2. Married couples must file a joint return (Filing Status 2) to qualify to use these tables.
- 3. If you use an exemption for military compensation or employment related pension income, you do not qualify.
- 4. If you itemize your deductions, you must use the Regular Tax Table.
- 5. Find your Adjusted Gross Income from Line 24, AR1000F/AR1000NR, in the appropriate table below. Your tax is to the right of this amount. Enter the tax on Line 27, AR1000F/AR1000NR.

## Married Filing Joint With One or No Dependents

(FILING STATUS Ž)					
IF YOUR ADJUST	YOUR TAX IS				
FROM	то	TOOK TAX IS			
0	19,547	0			
19,548	19,600	84			
19,601	19,700	96			
19,701	19,800	107			
19,801	19,900	119			
19,901	20,000	130			
20,001	20,100	142			
20,101	20,200	153			
20,201	20,300	165			
20,301	20,400	176			
20,401	20,500	188			
20,501	20,600	199			
20,601	20,700	211			
20,701	20,800	222			
20,801	20,900	234			
20,901	21,000	245			
21,001	21,100	257			
21,101	21,200	268			
21,201	21,300	280			
21,301	21,400	291			
21,401	21,500	303			
21,501	21,600	314			
21,601	21,700	326			
21,701	21,800	337			
21,801	21,900	349			
21,901	22,000	360			
22,001	22,100	372			
22,101	22,200	383			
22,201	22,300	395			
22,301	22,400	406			
22,401	22,500	418			
22,501	22,600	429			
22,601	22,700	441			
22,701	22,800	452			
22,801	22,900	464			
22,901	23,000	475			
23,001	23,100	487			
23,101	23,200	498			
23,201	23,300	510			
23,301	23,400	521			
23,401	23,500	533			
23,501	23,600	544			
23,601	23,700	556			
23,701	23,800	567			
23,801	23,900	579			
23,901	24,000	590			
24,001	24,100	602			
24,101	24,200	613			
24,201	24,300	625			
24,301	24,400	636			
*Above \$24,400, use Standard or Itemized Deductions and Regular Tax Table					

	Married Filing Joint	
With	<b>Two or More Dependents</b>	S

(FILING STATUS 2)

(FILING STATUS 2)  IF YOUR ADJUSTED GROSS INCOME IS						
		VOLID TAV IS				
FROM 0	<b>TO</b>	YOUR TAX IS				
23,526	23,525 23,600	120				
23,601	23,700	132				
23,701	23,800	143				
23,801	23,900	155				
23,901	24,000	166				
24,001 24,101	24,100 24,200	178 189				
24,201	24,300	201				
24,301	24,400	212				
24,401	24,500	224				
24,501	24,600	235				
24,601	24,700	247				
24,701 24,801	24,800 24.900	258 270				
24,901	25,000	281				
25,001	25,100	293				
25,101	25,200	306				
25,201	25,300	319				
25,301	25,400	332				
25,401 25,501	25,500	345				
25,501 25,601	25,600 25,700	358 371				
25,701	25,800	384				
25,801	25,900	397				
25,901	26,000	410				
26,001	26,100	423				
26,101	26,200	436				
26,201 26,301	26,300 26.400	449 462				
26,401	26,500	475				
26,501	26,600	488				
26,601	26,700	501				
26,701	26,800	514				
26,801	26,900	527				
26,901 27,001	27,000 27,100	540 553				
27,101	27,100	566				
27,201	27,300	579				
27,301	27,400	592				
27,401	27,500	605				
27,501	27,600	618				
27,601 27,701	27,700 27,800	631 644				
27,701	27,900	657				
27,901	28,000	670				
28,001	28,100	683				
28,101	28,200	696				
28,201	28,300	709 722				
28,301 28,401	28,400 28,500	722 735				
28,501	28,600	733 748				
28,601	28,700	761				
28,701	28,800	774				
28,801	28,900	787				
28,901 29,001	29,000 29,100	800 813				
29,001 29,101	29,100	813 826				
29,201	29,300	839				
29,301	29,400	852				
29,401	29,500	865				
29,501	29,600	878				
29,601 29,701	29,700 29,800	891 904				
29,701 29,801	29,800	904				
29,901	30,000	930				
30,001	30,100	943				
30,101	30,200	956				
30,201	30,300	969				
30,301	30,400	982				
*Above \$30,400 use S	tandard or Itemized Deductio	ns and Regular Tax Table				

## **2014 Regular Tax Table**

## **Instructions:**

- 1. Find your net taxable income from Line 26, AR1000F/AR1000NR, in the table below. Your tax is to the right of this amount.
- 2. Married couples must use the same filing status and tax table. If one spouse uses the Regular Tax Table, then both must use the Regular Tax Table.
- 3. Be sure to subtract your standard deduction or your itemized deductions from Line 24 before using the regular tax table. If you and your spouse use Filing Status 4 or 5, make sure you prorate your itemized deductions between you and your spouse.

Current year indexed tax brackets are available on the Individual Income Tax website at www.arkansas.gov/incometax

If You	r Income is			Income s			Income	
As Much As	But Less Than	YOUR TAX IS	As Much As	But Less Than	YOUR TAX IS	As Much As	But Less Than	YOUR TAX IS
			5,0	000		10,	000	
0 100 200 300 400 500 600 700 800 900	100 200 300 400 500 600 700 800 900 1,000	0 1 2 3 4 5 6 7 8	5,000 5,100 5,200 5,300 5,400 5,500 5,600 5,700 5,800 5,900	5,100 5,200 5,300 5,400 5,500 5,600 5,700 5,800 5,900 6,000	57 60 62 65 67 70 72 75 77	10,000 10,100 10,200 10,300 10,400 10,500 10,600 10,700 10,800 10,900	10,100 10,200 10,300 10,400 10,500 10,600 10,700 10,800 10,900 11,000	199 202 206 209 213 216 220 223 227 230
1,0	000		6,0	000		11,	000	
1,000 1,100 1,200 1,300 1,400 1,500 1,600 1,700 1,800 1,900	1,100 1,200 1,300 1,400 1,500 1,600 1,700 1,800 1,900 2,000	9 10 11 12 13 14 15 16 17	6,000 6,100 6,200 6,300 6,400 6,500 6,600 6,700 6,800 6,900	6,100 6,200 6,300 6,400 6,500 6,600 6,700 6,800 6,900 7,000	82 85 87 90 92 95 97 100 102	11,000 11,100 11,200 11,300 11,400 11,500 11,600 11,700 11,800 11,900	11,100 11,200 11,300 11,400 11,500 11,600 11,700 11,800 11,900 12,000	234 237 241 244 248 251 255 258 262 265
2,	2,000		7,0	000		12,	000	
2,000 2,100 2,200 2,300 2,400 2,500 2,600 2,700 2,800 2,900	2,100 2,200 2,300 2,400 2,500 2,600 2,700 2,800 2,900 3,000	18 19 20 21 22 23 24 25 26 27	7,000 7,100 7,200 7,300 7,400 7,500 7,600 7,700 7,800 7,900	7,100 7,200 7,300 7,400 7,500 7,600 7,700 7,800 7,900 8,000	107 110 112 115 117 120 122 125 127	12,000 12,100 12,200 12,300 12,400 12,500 12,600 12,700 12,800 12,900	12,100 12,200 12,300 12,400 12,500 12,600 12,700 12,800 12,900 13,000	269 272 276 279 283 286 290 295 299 304
3,0	3,000			000		13,	000	
3,000 3,100 3,200 3,300 3,400 3,500 3,600 3,700 3,800 3,900	3,100 3,200 3,300 3,400 3,500 3,600 3,700 3,800 3,900 4,000	27 28 29 30 31 32 33 34 35 36	8,000 8,100 8,200 8,300 8,400 8,500 8,600 8,700 8,800 8,900	8,100 8,200 8,300 8,400 8,500 8,600 8,700 8,800 8,900 9,000	132 135 137 140 143 146 150 153 157	13,000 13,100 13,200 13,300 13,400 13,500 13,600 13,700 13,800 13,900	13,100 13,200 13,300 13,400 13,500 13,600 13,700 13,800 13,900 14,000	308 313 317 322 326 331 335 340 344 349
	000		9,000				000	
4,000 4,100 4,200 4,300 4,400 4,500 4,600 4,700 4,800 4,900	4,100 4,200 4,300 4,400 4,500 4,600 4,700 4,800 4,900 5,000	36 37 38 40 42 45 47 50 52	9,000 9,100 9,200 9,300 9,400 9,500 9,600 9,700 9,800 9,900	9,100 9,200 9,300 9,400 9,500 9,600 9,700 9,800 9,900 10,000	164 167 171 174 178 181 185 188 192	14,000 14,100 14,200 14,300 14,400 14,500 14,600 14,700 14,800 14,900	14,100 14,200 14,300 14,400 14,500 14,600 14,700 14,800 14,900 15,000	353 358 362 367 371 376 380 385 389 394

(Rev 10/13/14)

## 2014 Regular Tax Table

If You	r Income is			Income s			Income s	
As Much As	But Less Than	YOUR TAX IS	As Much As	But Less Than	YOUR TAX IS	As Much As	But Less Than	YOUR TAX IS
15	,000		21,	000		27,	000	<u> </u>
15,000 15,100 15,200 15,300 15,400 15,500 15,600 15,700 15,800 15,900	15,100 15,200 15,300 15,400 15,500 15,600 15,700 15,800 15,900 16,000	398 403 407 412 416 421 425 430 434 439	21,000 21,100 21,200 21,300 21,400 21,500 21,600 21,700 21,800 21,900	21,100 21,200 21,300 21,400 21,500 21,600 21,700 21,800 21,900 22,000	669 675 681 687 693 699 705 711 717	27,000 27,100 27,200 27,300 27,400 27,500 27,600 27,700 27,800 27,900	27,100 27,200 27,300 27,400 27,500 27,600 27,700 27,800 27,900 28,000	1,029 1,035 1,041 1,047 1,053 1,059 1,065 1,071 1,077 1,083
16	,000		22,	000		28,	000	
16,000 16,100 16,200 16,300 16,400 16,500 16,600 16,700 16,800 16,900	16,100 16,200 16,300 16,400 16,500 16,600 16,700 16,800 16,900 17,000	443 448 452 457 461 466 470 475 479 484	22,000 22,100 22,200 22,300 22,400 22,500 22,600 22,700 22,800 22,900	22,100 22,200 22,300 22,400 22,500 22,600 22,700 22,800 22,900 23,000	729 735 741 747 753 759 765 771 777 783	28,000 28,100 28,200 28,300 28,400 28,500 28,600 28,700 28,800 28,900	28,100 28,200 28,300 28,400 28,500 28,600 28,700 28,800 28,900 29,000	1,089 1,095 1,101 1,107 1,113 1,119 1,125 1,131 1,137 1,143
-	,000	707	•	000	700	•	000	1,140
17,000 17,100 17,200 17,300 17,400 17,500 17,600 17,700 17,800 17,900	17,100 17,200 17,300 17,400 17,500 17,600 17,700 17,800 17,900 18,000	488 493 497 502 506 511 515 520 524 529	23,000 23,100 23,200 23,300 23,400 23,500 23,600 23,700 23,800 23,900	23,100 23,200 23,300 23,400 23,500 23,600 23,700 23,800 23,900 24,000	789 795 801 807 813 819 825 831 837 843	29,000 29,100 29,200 29,300 29,400 29,500 29,600 29,700 29,800 29,900	29,100 29,200 29,300 29,400 29,500 29,600 29,700 29,800 29,900 30,000	1,149 1,155 1,161 1,167 1,173 1,179 1,185 1,191 1,197 1,203
18	,000		24,	000		30,000		
18,000 18,100 18,200 18,300 18,400 18,500 18,600 18,700 18,800 18,900	18,100 18,200 18,300 18,400 18,500 18,600 18,700 18,800 18,900 19,000	533 538 542 547 551 556 560 565 569 574	24,000 24,100 24,200 24,300 24,400 24,500 24,600 24,700 24,800 24,900	24,100 24,200 24,300 24,400 24,500 24,600 24,700 24,800 24,900 25,000	849 855 861 867 873 879 885 891 897 903	30,000 30,100 30,200 30,300 30,400 30,500 30,600 30,700 30,800 30,900	30,100 30,200 30,300 30,400 30,500 30,600 30,700 30,800 30,900 31,000	1,209 1,215 1,221 1,227 1,233 1,239 1,245 1,251 1,257 1,263
	19,000			000		,	000	
19,000 19,100 19,200 19,300 19,400 19,500 19,600 19,700 19,800 19,900	19,100 19,200 19,300 19,400 19,500 19,600 19,700 19,800 19,900 20,000	578 583 587 592 596 601 605 610 614 619	25,000 25,100 25,200 25,300 25,400 25,500 25,600 25,700 25,800 25,900	25,100 25,200 25,300 25,400 25,500 25,600 25,700 25,800 25,900 26,000	909 915 921 927 933 939 945 951 957 963	31,000 31,100 31,200 31,300 31,400 31,500 31,600 31,700 31,800 31,900	31,100 31,200 31,300 31,400 31,500 31,600 31,700 31,800 31,900 32,000	1,269 1,275 1,281 1,287 1,293 1,299 1,305 1,311 1,317 1,323
	20,000		26,000			000		
20,000 20,100 20,200 20,300 20,400 20,500 20,600 20,700 20,800 20,900	20,100 20,200 20,300 20,400 20,500 20,600 20,700 20,800 20,900 21,000	623 628 632 637 641 646 650 655 659 664	26,000 26,100 26,200 26,300 26,400 26,500 26,600 26,700 26,800 26,900	26,100 26,200 26,300 26,400 26,500 26,600 26,700 26,800 26,900 27,000	969 975 981 987 993 999 1,005 1,011 1,017	32,000 32,100 32,200 32,300 32,400 32,500 32,600 32,700 32,800 32,900	32,100 32,200 32,300 32,400 32,500 32,600 32,700 32,800 32,900 33,000	1,329 1,335 1,341 1,347 1,353 1,359 1,365 1,371 1,377 1,383

(Rev 10/13/14)

## 2014 Regular Tax Table

	r Income is			Income s			Income	
As Much As	But Less Than	YOUR TAX IS	As Much As	But Less Than	YOUR TAX IS	As Much As	But Less Than	YOUR TAX IS
33,	,000	l	39,	000	l	45,	000	<u> </u>
33,000	33,100	1,389	39,000	39,100	1,789	45,000	45,100	2,209
33,100 33,200	33,200 33,300	1,395 1,401	39,100 39,200	39,200 39,300	1,796 1,803	45,100 45,200	45,200 45,300	2,216 2,223
33,300	33,400	1,407	39,300	39,400	1,810	45,300	45,400	2,230
33,400	33,500	1,413	39,400	39,500	1,817	45,400	45,500	2,237
33,500 33,600	33,600 33,700	1,419 1,425	39,500 39.600	39,600 39,700	1,824 1,831	45,500 45,600	45,600 45,700	2,244 2,251
33,700	33,800	1,425	39,700	39,800	1,838	45,700	45,700	2,258
33,800	33,900	1,437	39,800	39,900	1,845	45,800	45,900	2,265
33,900	34,000	1,443	39,900	40,000	1,852	45,900	46,000	2,272
	,000	4.440		000	4.050	,	000	
34,000 34,100	34,100 34,200	1,449 1,455	40,000 40,100	40,100 40.200	1,859 1,866	46,000 46,100	46,100 46,200	2,279 2,286
34,200	34,300	1,461	40,200	40,300	1,873	46,200	46,300	2,293
34,300	34,400	1,467	40,300	40,400	1,880	46,300	46,400	2,300
34,400	34,500	1,473	40,400	40,500	1,887	46,400 46,500	46,500	2,307
34,500 34,600	34,600 34,700	1,479 1,485	40,500 40.600	40,600 40,700	1,894 1,901	46,500 46,600	46,600 46,700	2,314 2,321
34,700	34,800	1,491	40,700	40,800	1,908	46,700	46,800	2,328
34,800	34,900	1,497	40,800	40,900	1,915	46,800	46,900	2,335
34,900	35,000	1,503	40,900	41,000	1,922	46,900	47,000	2,342
	,000	4.500		000	4.000	•	000	0.040
35,000 35,100	35,100 35,200	1,509 1,516	41,000 41,100	41,100 41,200	1,929 1,936	47,000 47,100	47,100 47,200	2,349 2,356
35,200	35,300	1,523	41,200	41,300	1,943	47,200	47,300	2,363
35,300	35,400	1,530	41,300	41,400	1,950	47,300	47,400	2,370
35,400	35,500	1,537	41,400	41,500	1,957	47,400	47,500	2,377
35,500 35,600	35,600 35,700	1,544 1,551	41,500 41.600	41,600 41,700	1,964 1,971	47,500 47,600	47,600 47,700	2,384 2,391
35,700	35,800	1,558	41,700	41,800	1,978	47,700	47,800	2,398
35,800	35,900	1,565	41,800	41,900	1,985	47,800	47,900	2,405
35,900	36,000	1,572	41,900	42,000	1,992	47,900	48,000	2,412
<b>36</b> ,000	<b>36</b> ,100	1,579	<b>42,</b> 42,000	<b>42</b> ,100	1,999	<b>48,</b> 48,000	<b>48</b> ,100	2,419
36,100	36,200	1,586	42,100	42,200	2,006	48,100	48,200	2,426
36,200	36,300	1,593	42,200	42,300	2,013	48,200	48,300	2,433
36,300	36,400	1,600 1,607	42,300	42,400	2,020	48,300	48,400	2,440
36,400 36,500	36,500 36,600	1,614	42,400 42,500	42,500 42,600	2,027 2,034	48,400 48,500	48,500 48,600	2,447 2,454
36,600	36,700	1,621	42,600	42,700	2,041	48,600	48,700	2,461
36,700	36,800	1,628	42,700	42,800	2,048	48,700	48,800	2,468
36,800 36,900	36,900 37,000	1,635 1,642	42,800 42.900	42,900 43,000	2,055 2,062	48,800 48.900	48,900 49,000	2,475 2,482
37,000		1,012	,	000	2,002	-,	000	2,102
37,000	37,100	1,649	43,000	43,100	2,069	49,000	49,100	2,489
37,100	37,200	1,656	43,100	43,200	2,076	49,100	49,200	2,496
37,200 37,300	37,300 37,400	1,663	43,200	43,300	2,083	49,200	49,300	2,503
37,300 37,400	37,400 37,500	1,670 1,677	43,300 43,400	43,400 43,500	2,090 2,097	49,300 49,400	49,400 49,500	2,510 2,517
37,500	37,600	1,684	43,500	43,600	2,104	49,500	49,600	2,524
37,600	37,700	1,691	43,600	43,700	2,111	49,600	49,700	2,531
37,700 37,800	37,800 37,900	1,698 1,705	43,700 43,800	43,800 43,900	2,118 2,125	49,700 49,800	49,800 49,900	2,538 2,545
37,800 37,900	38,000	1,712	43,900	44,000	2,125	49,800	50,000	2,545 2,552
	,000		,	000				
38,000	38,100	1,719	44,000	44,100	2,139	PLEASE	NOTE:	
38,100 38,200	38,200 38,300	1,726 1,733	44,100 44,200	44,200 44,300	2,146 2,153			
38,300	38,400	1,733	44,300	44,400	2,160	For \$5	0,000 and	over.
38,400	38,500	1,747	44,400	44,500	2,167		•	•
38,500	38,600	1,754	44,500	44,600	2,174	_	k is \$2,552 +	
38,600 38,700	38,700 38,800	1,761 1,768	44,600 44,700	44,700 44,800	2,181 2,188	the exc	ess over \$4	9,999
38,800	38,900	1,775	44,800	44,900	2,195			
38,900	39,000	1,782	44,900	45,000	2,202			

(Rev 10/13/14)

## 2014 ARKANSAS INDIVIDUAL INCOME TAX INDEX TO INSTRUCTIONS

A	H	P (continued)
Adjustments to Income15	Head of Household12-13	Penalty:
Adoption Expense Credit AR1000TC, 16		Early Withdrawal of Savings AR1000ADJ
Alimony PaidAR1000ADJ	1	Frivolous Return17
Alimony Received14	Identity Theft24	Late Filing17
Amended Returns	Inheritances - Exempt from Tax	Late Payment17
Amount You Owe or Refund Due17	Income - Exempt from Tax11-12	Pensions and Annuities12, 14-15
Annuities	Income to be Reported13-15	Personal Tax Credits13
Arkansas Tax Deferred Tuition	Individual Retirement Accounts:	Proration of Itemized Deductions19
Savings Program AR1000-CO, 15, 17	Contributions toAR1000ADJ	Proration of Tax Liability16
AR1000ADJ	Distributions from	
	Phaseout Chart	P
В	Interest Expense	Railroad Retirement Benefits12
Baby Sharon's Children's Catastrophic	Interest Income	
Illness Program AR1000-CO, 17	Interest Income - Tax Exempt11-12	Refund or Amount You Owe
Blindness - Personal Credit13	Interest - Penalty on Premature	Rental Income
Border City Exemption AR1000ADJ, 15	Withdrawal of SavingsAR1000ADJ	Request Copies of Tax Returns9
Business Income and Expenses14	Interest Paid on Student LoansAR1000ADJ, 20	Retirement -
Business Incentive Tax Credits AR1000TC, 16	Itemized Deductions or	First \$6,000 Exempt12, 14
Zucinico incomito fun croancim, attocci c, re	Standard DeductionAR3, 15, 18, 19	Royalties15
C	IRA Distributions and	
Capital Gains and Losses AR1000D, 14		<b>S</b>
Capital Gains Distributions	Fully Taxable Annuities14, 16	Sale of Home14
Casualty and Theft Losses		Scholarships, Fellowships,
Check OffsAR1000-CO, 17	K	and Grants11, 15
Child and Dependent Care Expense -	Keogh Plan - Deduction for AR1000ADJ, 15	School for the Blind,
Credit for16		Contribution to AR1000-CO, 17
	L	School for the Deaf,
Child Support - Exempt Income	Life Insurance11	Contribution to AR1000-CO, 17
	Long-Term Intergenerational TrustAR1000ADJ	Self-employed Health Insurance AR1000ADJ, 21
Credits Against TaxAR1000TC, 13, 16	Lump-sum Distributions14, 15	Set Off Refunds
Credit for Tax Paid to Another StateAR1000TC, 16	•	65 Special Personal Credit13
D	M	Social Security Benefits12
D	Mailing Information2	Standard or Itemized Deduction15
Deafness - Personal Credit	Married Persons - Filing Joint	Stipends15
Dependent - Definition	or Separate Returns12-13	Student - Definition
Depletion Allowance Rates	Medical and Dental Expenses	Student Loan Interest AR1000ADJ, 20
Developmentally Disabled Individual -	Medical Savings Accounts AR1000ADJ, 15	0.000.000.000.000.000.000.000.000.000.000.000.000.000.000.000.000.000.000.000.000.000.000.000.000.000.000.000.000.000.000.000.000.000.000.000.000.000.000.000.000.000.000.000.000.000.000.000.000.000.000.000.000.000.000.000.000.000.000.000.000.000.000.000.000.000.000.000.000.000.000.000.000.000.000.000.000.000.000.000.000.000.000.000.000.000.000.000.000.000.000.000.000.000.000.000.000.000.000.000.000.000.000.000.000.000.000.000.000.000.000.000.000.000.000.000.000.000.000.000.000.000.000.000.000.000.000.000.000.000.000.000.000.000.000.000.000.000.000.000.000.000.000.000.000.000.000.000.000.000.000.000.000.000.000.000.000.000.000.000.000.000.000.000.000.000.000.000.000.000.000.000.000.000.000.000.000.000.000.000.000.000.000.000.000.000.000.000.000.000.000.000.000.000.000.000.000.000.000.000.000.000.000.000.000.000.000.000.000.000.000.000.000.000.000.000.000.000.000.000.000.000.000.000.000.000.000.000.000.000.000.000.000.000.000.000.000.000.000.000.000.000.000.000.000.000.000.000.000.000.000.000.000.000.000.000.000.000.000.000.000.000.000.000.000.000.000.000.000.000.000.000.000.000.000.000.000.000.000.000.000.000.000.000.000.000.000.000.000.000.000.000.000.000.000.000.000.000.000.000.000.000.000.000.000.000.000.000.000.000.000.000.000.000.000.000.000.000.000.000.000.000.000.000.000.000.000.000.000.000.000.000.000.000.000.000.000.000.000.000.000.000.000.000.000.000.000.000.000.000.000.000.000.000.000.000.000.000.000.000.000.000.000.000.000.000.000.000.000.000.000.000.000.000.000.000.000.000.000.000.000.000.000.000.000.000.000.000.000.000.000.000.000.000.000.000.000.000.000.000.000.000.000.000.000.000.000.000.000.000.000.000.000.000.000.000.000.000.000.000.000.000.000.000.000.000.000.000.000.000.000.000.000.000.000.000.000.000.000.000.000.000.000.000.000.000.000.000.000.000.000.000.000.000.000.000.000.000.000.000.000.000.000.000.000.000.000.000.000.000.000.000.000.000.000.000.000.000.000.000.000.000.000.000.000.000.000.000.0000
Credit for	Mileage Allowance Rates21	т
Disability Income	Military Compensation -	Tax Proration16
Disabled Individual AdjustmentAR1000ADJ, 15	Exempt Amounts12, 13, 14	
Disaster Relief Program AR1000-CO, 17	·	Tax Computation
Dividends	Military Personnel -  Home of Record	Tax Tables
Domicile - Definition10	Minister's Income -	
_	Rental Value of Home12, 13	Taxes You May Deduct
E		Texarkana - Exemption AR1000ADJ, 15
Early Childhood Credit16	Miscellaneous Itemized Deductions19	Tuition Savings Program
Electronic Filing4	Moving Expense AR1000ADJ, 15, 21	AR1000ADJ, AR1000-CO, 15
Estimated Tax16		
Extension of Time to File	N	U
	Net Operating Loss (NOL)15	Underestimate Penalty17
F	Newborn Umbilical Cord Blood	Unemployment Compensation12
Farm Income and Expenses15	Initiative AR1000-CO, 17	U.S. Olympic Committee
Filing Requirements11	Nonresident - Definition10	Program AR1000-CO, 17
Filing Status12-13		-
Forms (How to Obtain)2	0	V
Full Year Resident - Definition10	Organ Donor Awareness	Veterans Benefits - Exempt12
	Education Program AR1000-CO, 17	Vouchers
<b>G</b>	Other Gains and Losses14	voudileis0, 17
Gambling	Other Income	10/
Gifts - Exempt Income	Other Income	W
Gifts to Charity	_	Wages, Salaries, Tips13
Gross Income - Definition	P	When to File11
	Partnerships15	Where to File2
	Part-year Resident - Definition10	Who Must File11
	Pay by Credit Card4, 17	Widow(er), Qualifying13

Payments...... 16-17

Workers Compensation ...... 12

397207 State of Arkansas State Income Tax P. O. Box 1000 Little Rock, AR 72203-1000

PRESORTED STANDARD U.S. POSTAGE PAID STATE OF ARKANSAS

## PLACE THE ADDRESS LABEL ABOVE ON THE FRONT OF YOUR RETURN

## **BEFORE YOU MAIL YOUR RETURN CHECKLIST**

## **YOU MUST FILE BY APRIL 15, 2015**

1.	Is your name and address correct on the preprinted color label? If so, it should be placed on the front of your return. (Use this label even if you take your return to another person for preparation or you use software to prepare it.) If not, did you enter the name(s) and address for you and your spouse in the space provided on the front of your return?
2.	Did you enter the Social Security Number(s) for you and your spouse? (You must enter the SSN(s) on the return whether you use the colored peel off label or not.)
3.	Did you use the correct filing status column and the correct taxable income to find your tax from the tax table?
4.	Did you attach all W-2(s) and 1099 Forms?
5.	Did you add and subtract correctly when calculating refund or amount owed?
6.	Did you sign and date your return?
7.	If you are filing Form AR1000NR, did you attach a copy of your federal return?
8.	Did you keep a complete copy of your return for your records? (Keep for 6 years).
9.	Have you mailed your return by APRIL 15, 2015?

PLEASE ALLOW 6 WEEKS FOR YOUR RETURN TO PROCESS.